

wwPDB X-ray Structure Validation Summary Report (i)

Nov 5, 2023 – 09:43 AM EST

PDB ID : 6AM7

Title : Engineered tryptophan synthase b-subunit from Pyrococcus furiosus,

PfTrpB2B9

Authors: Buller, A.R.; van Roye, P.

Deposited on : 2017-08-09

Resolution : 1.47 Å(reported)

This is a wwPDB X-ray Structure Validation Summary Report for a publicly released PDB entry.

We welcome your comments at validation@mail.wwpdb.org
A user guide is available at

https://www.wwpdb.org/validation/2017/XrayValidationReportHelp with specific help available everywhere you see the (i) symbol.

The types of validation reports are described at http://www.wwpdb.org/validation/2017/FAQs#types.

The following versions of software and data (see references (1)) were used in the production of this report:

Mol Probity : 4.02b-467

Mogul: 1.8.5 (274361), CSD as541be (2020)

Xtriage (Phenix) : 1.13 EDS : 2.36

Percentile statistics : 20191225.v01 (using entries in the PDB archive December 25th 2019)

 $Refmac \quad : \quad 5.8.0158$

CCP4 : 7.0.044 (Gargrove) oteins) : Engh & Huber (2001)

Ideal geometry (proteins) : Engh & Huber (2001) Ideal geometry (DNA, RNA) : Parkinson et al. (1996)

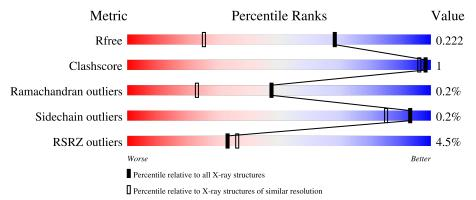
Validation Pipeline (wwPDB-VP) : 2.36

1 Overall quality at a glance (i)

The following experimental techniques were used to determine the structure: X-RAY DIFFRACTION

The reported resolution of this entry is 1.47 Å.

Percentile scores (ranging between 0-100) for global validation metrics of the entry are shown in the following graphic. The table shows the number of entries on which the scores are based.



Metric	Whole archive $(\# \mathrm{Entries})$	Similar resolution $(\# \text{Entries, resolution range}(\text{\AA}))$
R_{free}	130704	4690 (1.50-1.46)
Clashscore	141614	4955 (1.50-1.46)
Ramachandran outliers	138981	4846 (1.50-1.46)
Sidechain outliers	138945	4844 (1.50-1.46)
RSRZ outliers	127900	4614 (1.50-1.46)

The table below summarises the geometric issues observed across the polymeric chains and their fit to the electron density. The red, orange, yellow and green segments of the lower bar indicate the fraction of residues that contain outliers for >=3, 2, 1 and 0 types of geometric quality criteria respectively. A grey segment represents the fraction of residues that are not modelled. The numeric value for each fraction is indicated below the corresponding segment, with a dot representing fractions <=5% The upper red bar (where present) indicates the fraction of residues that have poor fit to the electron density. The numeric value is given above the bar.

Mol	Chain	Length	Quality of chain			
1	A	396	95%			
1	В	396	94%			
1	С	396	94%			
1	D	396	95%			



2 Entry composition (i)

There are 4 unique types of molecules in this entry. The entry contains 12528 atoms, of which 0 are hydrogens and 0 are deuteriums.

In the tables below, the ZeroOcc column contains the number of atoms modelled with zero occupancy, the AltConf column contains the number of residues with at least one atom in alternate conformation and the Trace column contains the number of residues modelled with at most 2 atoms.

• Molecule 1 is a protein called Tryptophan synthase beta chain 1.

Mol	Chain	Residues		Atoms					ZeroOcc	AltConf	Trace
1	A	384	Total	С	N	О	Р	S	0	9	0
1	Λ	304	2906	1854	505	534	1	12	0	2	
1	В	379	Total	С	N	О	Р	S	0	6	0
1	D	319	2911	1859	502	537	1	12	0	U	0
1	С	384	Total	С	N	О	Р	S	0	5	0
1		304	2931	1870	503	545	1	12	0	9	
1	D	381	Total	С	N	О	Р	S	0	2	0
1	ש	301	2899	1851	501	534	1	12	0	3	U

There are 64 discrepancies between the modelled and reference sequences:

Chain	Residue	Modelled	Actual	Comment	Reference
A	16	VAL	ILE	engineered mutation	UNP Q8U093
A	17	GLY	GLU	engineered mutation	UNP Q8U093
A	68	VAL	ILE	engineered mutation	UNP Q8U093
A	95	LEU	PHE	engineered mutation	UNP Q8U093
A	274	SER	PHE	engineered mutation	UNP Q8U093
A	292	SER	THR	engineered mutation	UNP Q8U093
A	321	ALA	THR	engineered mutation	UNP Q8U093
A	384	ALA	VAL	engineered mutation	UNP Q8U093
A	389	LEU	-	expression tag	UNP Q8U093
A	390	GLU	-	expression tag	UNP Q8U093
A	391	HIS	-	expression tag	UNP Q8U093
A	392	HIS	-	expression tag	UNP Q8U093
A	393	HIS	-	expression tag	UNP Q8U093
A	394	HIS	-	expression tag	UNP Q8U093
A	395	HIS	-	expression tag	UNP Q8U093
A	396	HIS	-	expression tag	UNP Q8U093
В	16	VAL	ILE	engineered mutation	UNP Q8U093
В	17	GLY	GLU	engineered mutation	UNP Q8U093
В	68	VAL	ILE	engineered mutation	UNP Q8U093
В	95	LEU	PHE	engineered mutation	UNP Q8U093
В	274	SER	PHE	engineered mutation	UNP Q8U093



 $Continued\ from\ previous\ page...$

B 292 SER THR engineered mutation UNP Q8U093 B 321 ALA THR engineered mutation UNP Q8U093 B 384 ALA VAL engineered mutation UNP Q8U093 B 389 LEU - expression tag UNP Q8U093 B 390 GLU - expression tag UNP Q8U093 B 391 HIS - expression tag UNP Q8U093 B 392 HIS - expression tag UNP Q8U093 B 393 HIS - expression tag UNP Q8U093 B 395 HIS - expression tag UNP Q8U093 C 16 VAL ILE engineered mutation UNP Q8U093 C 16 VAL ILE engineered mutation UNP Q8U093 C 274 SER PHE engineered mutation UNP Q8U093 C 292 SER THR	Chain	Residue	Modelled Modelled	Actual	Comment	Reference
B 384 ALA VAL engineered mutation UNP Q8U093 B 389 LEU - expression tag UNP Q8U093 B 390 GLU - expression tag UNP Q8U093 B 391 HIS - expression tag UNP Q8U093 B 392 HIS - expression tag UNP Q8U093 B 393 HIS - expression tag UNP Q8U093 B 394 HIS - expression tag UNP Q8U093 B 395 HIS - expression tag UNP Q8U093 C 16 VAL ILE engineered mutation UNP Q8U093 C 17 GLY GLU engineered mutation UNP Q8U093 C 25 LEU PHE engineered mutation UNP Q8U093 C 274 SER PHE engineered mutation UNP Q8U093 C 292 SER THR e	В	292	SER	THR	engineered mutation	UNP Q8U093
B 389	В	321	ALA	THR	engineered mutation	UNP Q8U093
B 390 GLU -	В	384	ALA	VAL	engineered mutation	UNP Q8U093
B 391 HIS - expression tag UNP Q8U093 B 392 HIS - expression tag UNP Q8U093 B 393 HIS - expression tag UNP Q8U093 B 394 HIS - expression tag UNP Q8U093 B 395 HIS - expression tag UNP Q8U093 C 16 VAL ILE engineered mutation UNP Q8U093 C 16 VAL ILE engineered mutation UNP Q8U093 C 17 GLY GLU engineered mutation UNP Q8U093 C 95 LEU PHE engineered mutation UNP Q8U093 C 292 SER THR engineered mutation UNP Q8U093 C 321 ALA THR engineered mutation UNP Q8U093 C 384 ALA VAL engineered mutation UNP Q8U093 C 389 LEU -	В	389	LEU	-	expression tag	UNP Q8U093
B 392	В	390	GLU	-	expression tag	UNP Q8U093
B 393 HIS - expression tag UNP Q8U093 B 394 HIS - expression tag UNP Q8U093 B 395 HIS - expression tag UNP Q8U093 B 396 HIS - expression tag UNP Q8U093 C 16 VAL ILE engineered mutation UNP Q8U093 C 17 GLY GLU engineered mutation UNP Q8U093 C 68 VAL ILE engineered mutation UNP Q8U093 C 95 LEU PHE engineered mutation UNP Q8U093 C 274 SER PHE engineered mutation UNP Q8U093 C 321 ALA THR engineered mutation UNP Q8U093 C 384 ALA VAL engineered mutation UNP Q8U093 C 390 GLU - expression tag UNP Q8U093 C 391 HIS -	В	391	HIS	-	expression tag	UNP Q8U093
B 394 HIS - expression tag UNP Q8U093 B 395 HIS - expression tag UNP Q8U093 B 396 HIS - expression tag UNP Q8U093 C 16 VAL ILE engineered mutation UNP Q8U093 C 17 GLY GLU engineered mutation UNP Q8U093 C 68 VAL ILE engineered mutation UNP Q8U093 C 95 LEU PHE engineered mutation UNP Q8U093 C 274 SER PHE engineered mutation UNP Q8U093 C 292 SER THR engineered mutation UNP Q8U093 C 321 ALA THR engineered mutation UNP Q8U093 C 339 LEU - expression tag UNP Q8U093 C 390 GLU - expression tag UNP Q8U093 C 393 HIS -	В	392	HIS	-	expression tag	UNP Q8U093
B 395	В	393	HIS	-	expression tag	UNP Q8U093
B 396	В	394	HIS	-	expression tag	UNP Q8U093
C 16 VAL ILE engineered mutation UNP Q8U093 C 17 GLY GLU engineered mutation UNP Q8U093 C 68 VAL ILE engineered mutation UNP Q8U093 C 95 LEU PHE engineered mutation UNP Q8U093 C 274 SER PHE engineered mutation UNP Q8U093 C 292 SER THR engineered mutation UNP Q8U093 C 321 ALA THR engineered mutation UNP Q8U093 C 321 ALA THR engineered mutation UNP Q8U093 C 384 ALA VAL engineered mutation UNP Q8U093 C 390 GLU - expression tag UNP Q8U093 C 391 HIS - expression tag UNP Q8U093 C 393 HIS - expression tag UNP Q8U093 C 394 HIS	В	395	HIS	-	expression tag	UNP Q8U093
C 17 GLY GLU engineered mutation UNP Q8U093 C 68 VAL ILE engineered mutation UNP Q8U093 C 95 LEU PHE engineered mutation UNP Q8U093 C 274 SER PHE engineered mutation UNP Q8U093 C 292 SER THR engineered mutation UNP Q8U093 C 321 ALA THR engineered mutation UNP Q8U093 C 384 ALA VAL engineered mutation UNP Q8U093 C 389 LEU - expression tag UNP Q8U093 C 390 GLU - expression tag UNP Q8U093 C 391 HIS - expression tag UNP Q8U093 C 393 HIS - expression tag UNP Q8U093 C 393 HIS - expression tag UNP Q8U093 C 394 HIS -	В	396	HIS	-	expression tag	UNP Q8U093
C 68 VAL ILE engineered mutation UNP Q8U093 C 95 LEU PHE engineered mutation UNP Q8U093 C 274 SER PHE engineered mutation UNP Q8U093 C 292 SER THR engineered mutation UNP Q8U093 C 321 ALA THR engineered mutation UNP Q8U093 C 384 ALA VAL engineered mutation UNP Q8U093 C 389 LEU - expression tag UNP Q8U093 C 390 GLU - expression tag UNP Q8U093 C 391 HIS - expression tag UNP Q8U093 C 392 HIS - expression tag UNP Q8U093 C 394 HIS - expression tag UNP Q8U093 C 395 HIS - expression tag UNP Q8U093 D 16 VAL ILE	С	16	VAL	ILE	engineered mutation	UNP Q8U093
C 95 LEU PHE engineered mutation UNP Q8U093 C 274 SER PHE engineered mutation UNP Q8U093 C 292 SER THR engineered mutation UNP Q8U093 C 321 ALA THR engineered mutation UNP Q8U093 C 384 ALA VAL engineered mutation UNP Q8U093 C 389 LEU - expression tag UNP Q8U093 C 390 GLU - expression tag UNP Q8U093 C 391 HIS - expression tag UNP Q8U093 C 392 HIS - expression tag UNP Q8U093 C 393 HIS - expression tag UNP Q8U093 C 394 HIS - expression tag UNP Q8U093 C 395 HIS - expression tag UNP Q8U093 D 16 VAL ILE		17	GLY	GLU	engineered mutation	UNP Q8U093
C 274 SER PHE engineered mutation UNP Q8U093 C 292 SER THR engineered mutation UNP Q8U093 C 321 ALA THR engineered mutation UNP Q8U093 C 384 ALA VAL engineered mutation UNP Q8U093 C 389 LEU - expression tag UNP Q8U093 C 390 GLU - expression tag UNP Q8U093 C 391 HIS - expression tag UNP Q8U093 C 392 HIS - expression tag UNP Q8U093 C 393 HIS - expression tag UNP Q8U093 C 394 HIS - expression tag UNP Q8U093 C 395 HIS - expression tag UNP Q8U093 D 16 VAL ILE engineered mutation UNP Q8U093 D 17 GLY GLU	С	68	VAL	ILE	engineered mutation	UNP Q8U093
C 292 SER THR engineered mutation UNP Q8U093 C 321 ALA THR engineered mutation UNP Q8U093 C 384 ALA VAL engineered mutation UNP Q8U093 C 389 LEU - expression tag UNP Q8U093 C 390 GLU - expression tag UNP Q8U093 C 391 HIS - expression tag UNP Q8U093 C 392 HIS - expression tag UNP Q8U093 C 393 HIS - expression tag UNP Q8U093 C 394 HIS - expression tag UNP Q8U093 C 395 HIS - expression tag UNP Q8U093 D 16 VAL ILE engineered mutation UNP Q8U093 D 17 GLY GLU engineered mutation UNP Q8U093 D 274 SER PHE	С	95	LEU	PHE	engineered mutation	UNP Q8U093
C 321 ALA THR engineered mutation UNP Q8U093 C 384 ALA VAL engineered mutation UNP Q8U093 C 389 LEU - expression tag UNP Q8U093 C 390 GLU - expression tag UNP Q8U093 C 391 HIS - expression tag UNP Q8U093 C 392 HIS - expression tag UNP Q8U093 C 393 HIS - expression tag UNP Q8U093 C 394 HIS - expression tag UNP Q8U093 C 395 HIS - expression tag UNP Q8U093 C 396 HIS - expression tag UNP Q8U093 D 16 VAL ILE engineered mutation UNP Q8U093 D 68 VAL ILE engineered mutation UNP Q8U093 D 274 SER PHE enginee	С	274	SER	PHE	engineered mutation	UNP Q8U093
C 384 ALA VAL engineered mutation UNP Q8U093 C 389 LEU - expression tag UNP Q8U093 C 390 GLU - expression tag UNP Q8U093 C 391 HIS - expression tag UNP Q8U093 C 392 HIS - expression tag UNP Q8U093 C 393 HIS - expression tag UNP Q8U093 C 394 HIS - expression tag UNP Q8U093 C 395 HIS - expression tag UNP Q8U093 C 396 HIS - expression tag UNP Q8U093 D 16 VAL ILE engineered mutation UNP Q8U093 D 17 GLY GLU engineered mutation UNP Q8U093 D 95 LEU PHE engineered mutation UNP Q8U093 D 292 SER THR engineer		292	SER	THR	engineered mutation	UNP Q8U093
C 389 LEU - expression tag UNP Q8U093 C 390 GLU - expression tag UNP Q8U093 C 391 HIS - expression tag UNP Q8U093 C 392 HIS - expression tag UNP Q8U093 C 393 HIS - expression tag UNP Q8U093 C 394 HIS - expression tag UNP Q8U093 C 395 HIS - expression tag UNP Q8U093 C 396 HIS - expression tag UNP Q8U093 D 16 VAL ILE engineered mutation UNP Q8U093 D 17 GLY GLU engineered mutation UNP Q8U093 D 95 LEU PHE engineered mutation UNP Q8U093 D 274 SER PHE engineered mutation UNP Q8U093 D 321 ALA THR engineer	С	321	ALA	THR	engineered mutation	UNP Q8U093
C 390 GLU - expression tag UNP Q8U093 C 391 HIS - expression tag UNP Q8U093 C 392 HIS - expression tag UNP Q8U093 C 393 HIS - expression tag UNP Q8U093 C 394 HIS - expression tag UNP Q8U093 C 395 HIS - expression tag UNP Q8U093 C 396 HIS - expression tag UNP Q8U093 D 16 VAL ILE engineered mutation UNP Q8U093 D 17 GLY GLU engineered mutation UNP Q8U093 D 95 LEU PHE engineered mutation UNP Q8U093 D 274 SER PHE engineered mutation UNP Q8U093 D 321 ALA THR engineered mutation UNP Q8U093 D 384 ALA VAL e	С	384	ALA	VAL	engineered mutation	UNP Q8U093
C 391 HIS - expression tag UNP Q8U093 C 392 HIS - expression tag UNP Q8U093 C 393 HIS - expression tag UNP Q8U093 C 394 HIS - expression tag UNP Q8U093 C 395 HIS - expression tag UNP Q8U093 C 396 HIS - expression tag UNP Q8U093 D 16 VAL ILE engineered mutation UNP Q8U093 D 17 GLY GLU engineered mutation UNP Q8U093 D 95 LEU PHE engineered mutation UNP Q8U093 D 274 SER PHE engineered mutation UNP Q8U093 D 321 ALA THR engineered mutation UNP Q8U093 D 384 ALA VAL engineered mutation UNP Q8U093 D 390 GLU -	С	389	LEU	-	expression tag	UNP Q8U093
C 392 HIS - expression tag UNP Q8U093 C 393 HIS - expression tag UNP Q8U093 C 394 HIS - expression tag UNP Q8U093 C 395 HIS - expression tag UNP Q8U093 C 396 HIS - expression tag UNP Q8U093 D 16 VAL ILE engineered mutation UNP Q8U093 D 17 GLY GLU engineered mutation UNP Q8U093 D 95 LEU PHE engineered mutation UNP Q8U093 D 274 SER PHE engineered mutation UNP Q8U093 D 321 ALA THR engineered mutation UNP Q8U093 D 384 ALA VAL engineered mutation UNP Q8U093 D 389 LEU - expression tag UNP Q8U093 D 390 GLU -	С	390	GLU	-	expression tag	UNP Q8U093
C 393 HIS - expression tag UNP Q8U093 C 394 HIS - expression tag UNP Q8U093 C 395 HIS - expression tag UNP Q8U093 C 396 HIS - expression tag UNP Q8U093 D 16 VAL ILE engineered mutation UNP Q8U093 D 17 GLY GLU engineered mutation UNP Q8U093 D 68 VAL ILE engineered mutation UNP Q8U093 D 95 LEU PHE engineered mutation UNP Q8U093 D 274 SER PHE engineered mutation UNP Q8U093 D 321 ALA THR engineered mutation UNP Q8U093 D 384 ALA VAL engineered mutation UNP Q8U093 D 389 LEU - expression tag UNP Q8U093 D 390 GLU -	С	391	HIS	-	expression tag	UNP Q8U093
C 394 HIS - expression tag UNP Q8U093 C 395 HIS - expression tag UNP Q8U093 C 396 HIS - expression tag UNP Q8U093 D 16 VAL ILE engineered mutation UNP Q8U093 D 17 GLY GLU engineered mutation UNP Q8U093 D 95 LEU PHE engineered mutation UNP Q8U093 D 274 SER PHE engineered mutation UNP Q8U093 D 292 SER THR engineered mutation UNP Q8U093 D 321 ALA THR engineered mutation UNP Q8U093 D 384 ALA VAL engineered mutation UNP Q8U093 D 389 LEU - expression tag UNP Q8U093 D 390 GLU - expression tag UNP Q8U093 D 391 HIS -		392	HIS	-	expression tag	UNP Q8U093
C 395 HIS - expression tag UNP Q8U093 C 396 HIS - expression tag UNP Q8U093 D 16 VAL ILE engineered mutation UNP Q8U093 D 17 GLY GLU engineered mutation UNP Q8U093 D 68 VAL ILE engineered mutation UNP Q8U093 D 95 LEU PHE engineered mutation UNP Q8U093 D 274 SER PHE engineered mutation UNP Q8U093 D 292 SER THR engineered mutation UNP Q8U093 D 321 ALA THR engineered mutation UNP Q8U093 D 384 ALA VAL engineered mutation UNP Q8U093 D 389 LEU - expression tag UNP Q8U093 D 390 GLU - expression tag UNP Q8U093 D 391 HIS -<		393	HIS	-	expression tag	UNP Q8U093
C 396 HIS - expression tag UNP Q8U093 D 16 VAL ILE engineered mutation UNP Q8U093 D 17 GLY GLU engineered mutation UNP Q8U093 D 68 VAL ILE engineered mutation UNP Q8U093 D 95 LEU PHE engineered mutation UNP Q8U093 D 274 SER PHE engineered mutation UNP Q8U093 D 292 SER THR engineered mutation UNP Q8U093 D 321 ALA THR engineered mutation UNP Q8U093 D 384 ALA VAL engineered mutation UNP Q8U093 D 389 LEU - expression tag UNP Q8U093 D 390 GLU - expression tag UNP Q8U093 D 391 HIS - expression tag UNP Q8U093 D 393 HIS -<		394	HIS	-	expression tag	UNP Q8U093
D 16 VAL ILE engineered mutation UNP Q8U093 D 17 GLY GLU engineered mutation UNP Q8U093 D 68 VAL ILE engineered mutation UNP Q8U093 D 95 LEU PHE engineered mutation UNP Q8U093 D 274 SER PHE engineered mutation UNP Q8U093 D 292 SER THR engineered mutation UNP Q8U093 D 321 ALA THR engineered mutation UNP Q8U093 D 384 ALA VAL engineered mutation UNP Q8U093 D 389 LEU - expression tag UNP Q8U093 D 390 GLU - expression tag UNP Q8U093 D 391 HIS - expression tag UNP Q8U093 D 393 HIS - expression tag UNP Q8U093 D 394 HIS -<		395	HIS	-	expression tag	UNP Q8U093
D 17 GLY GLU engineered mutation UNP Q8U093 D 68 VAL ILE engineered mutation UNP Q8U093 D 95 LEU PHE engineered mutation UNP Q8U093 D 274 SER PHE engineered mutation UNP Q8U093 D 292 SER THR engineered mutation UNP Q8U093 D 321 ALA THR engineered mutation UNP Q8U093 D 384 ALA VAL engineered mutation UNP Q8U093 D 389 LEU - expression tag UNP Q8U093 D 390 GLU - expression tag UNP Q8U093 D 391 HIS - expression tag UNP Q8U093 D 392 HIS - expression tag UNP Q8U093 D 393 HIS - expression tag UNP Q8U093 D 394 HIS -	С	396	HIS	-	expression tag	UNP Q8U093
D 68 VAL ILE engineered mutation UNP Q8U093 D 95 LEU PHE engineered mutation UNP Q8U093 D 274 SER PHE engineered mutation UNP Q8U093 D 292 SER THR engineered mutation UNP Q8U093 D 321 ALA THR engineered mutation UNP Q8U093 D 384 ALA VAL engineered mutation UNP Q8U093 D 389 LEU - expression tag UNP Q8U093 D 390 GLU - expression tag UNP Q8U093 D 391 HIS - expression tag UNP Q8U093 D 392 HIS - expression tag UNP Q8U093 D 393 HIS - expression tag UNP Q8U093 D 394 HIS - expression tag UNP Q8U093	D	16		ILE	engineered mutation	UNP Q8U093
D 95 LEU PHE engineered mutation UNP Q8U093 D 274 SER PHE engineered mutation UNP Q8U093 D 292 SER THR engineered mutation UNP Q8U093 D 321 ALA THR engineered mutation UNP Q8U093 D 384 ALA VAL engineered mutation UNP Q8U093 D 389 LEU - expression tag UNP Q8U093 D 390 GLU - expression tag UNP Q8U093 D 391 HIS - expression tag UNP Q8U093 D 392 HIS - expression tag UNP Q8U093 D 393 HIS - expression tag UNP Q8U093 D 394 HIS - expression tag UNP Q8U093	D	17	GLY	GLU	engineered mutation	UNP Q8U093
D 274 SER PHE engineered mutation UNP Q8U093 D 292 SER THR engineered mutation UNP Q8U093 D 321 ALA THR engineered mutation UNP Q8U093 D 384 ALA VAL engineered mutation UNP Q8U093 D 389 LEU - expression tag UNP Q8U093 D 390 GLU - expression tag UNP Q8U093 D 391 HIS - expression tag UNP Q8U093 D 392 HIS - expression tag UNP Q8U093 D 393 HIS - expression tag UNP Q8U093 D 394 HIS - expression tag UNP Q8U093	D	68	VAL	ILE	engineered mutation	UNP Q8U093
D 292 SER THR engineered mutation UNP Q8U093 D 321 ALA THR engineered mutation UNP Q8U093 D 384 ALA VAL engineered mutation UNP Q8U093 D 389 LEU - expression tag UNP Q8U093 D 390 GLU - expression tag UNP Q8U093 D 391 HIS - expression tag UNP Q8U093 D 392 HIS - expression tag UNP Q8U093 D 393 HIS - expression tag UNP Q8U093 D 394 HIS - expression tag UNP Q8U093	D	95	LEU	PHE	engineered mutation	UNP Q8U093
D 321 ALA THR engineered mutation UNP Q8U093 D 384 ALA VAL engineered mutation UNP Q8U093 D 389 LEU - expression tag UNP Q8U093 D 390 GLU - expression tag UNP Q8U093 D 391 HIS - expression tag UNP Q8U093 D 392 HIS - expression tag UNP Q8U093 D 393 HIS - expression tag UNP Q8U093 D 394 HIS - expression tag UNP Q8U093	D	274	SER	PHE	_	UNP Q8U093
D 384 ALA VAL engineered mutation UNP Q8U093 D 389 LEU - expression tag UNP Q8U093 D 390 GLU - expression tag UNP Q8U093 D 391 HIS - expression tag UNP Q8U093 D 392 HIS - expression tag UNP Q8U093 D 393 HIS - expression tag UNP Q8U093 D 394 HIS - expression tag UNP Q8U093	D	292	SER	THR	engineered mutation	UNP Q8U093
D 389 LEU - expression tag UNP Q8U093 D 390 GLU - expression tag UNP Q8U093 D 391 HIS - expression tag UNP Q8U093 D 392 HIS - expression tag UNP Q8U093 D 393 HIS - expression tag UNP Q8U093 D 394 HIS - expression tag UNP Q8U093	D	321	ALA	THR	engineered mutation	UNP Q8U093
D 390 GLU - expression tag UNP Q8U093 D 391 HIS - expression tag UNP Q8U093 D 392 HIS - expression tag UNP Q8U093 D 393 HIS - expression tag UNP Q8U093 D 394 HIS - expression tag UNP Q8U093	D	384	ALA	VAL	engineered mutation	UNP Q8U093
D 391 HIS - expression tag UNP Q8U093 D 392 HIS - expression tag UNP Q8U093 D 393 HIS - expression tag UNP Q8U093 D 394 HIS - expression tag UNP Q8U093	D	389	LEU	-	expression tag	UNP Q8U093
D 392 HIS - expression tag UNP Q8U093 D 393 HIS - expression tag UNP Q8U093 D 394 HIS - expression tag UNP Q8U093	D	390	GLU	-	expression tag	UNP Q8U093
D 393 HIS - expression tag UNP Q8U093 D 394 HIS - expression tag UNP Q8U093	D	391	HIS	-	expression tag	
D 394 HIS - expression tag UNP Q8U093	D	392	HIS	-	expression tag	UNP Q8U093
	D	393	HIS	-	expression tag	UNP Q8U093
	D	394	HIS	-	expression tag	UNP Q8U093
D 395 HIS - expression tag UNP Q8U093	D	395	HIS	-	expression tag	UNP Q8U093



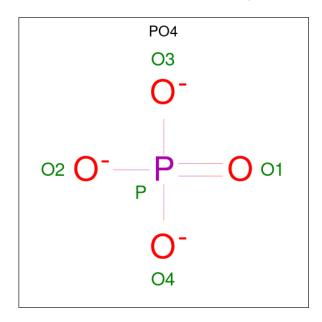
 $Continued\ from\ previous\ page...$

Chain	Residue	Modelled	Actual	Comment	Reference
D	396	HIS	-	expression tag	UNP Q8U093

• Molecule 2 is SODIUM ION (three-letter code: NA) (formula: Na).

Mol	Chain	Residues	Atoms	ZeroOcc	AltConf
2	A	2	Total Na 2 2	0	0
2	В	1	Total Na 1 1	0	0
2	С	3	Total Na 3 3	0	0
2	D	1	Total Na 1 1	0	0

 \bullet Molecule 3 is PHOSPHATE ION (three-letter code: PO4) (formula: O₄P).



Mol	Chain	Residues	Atoms	ZeroOcc	AltConf	
3	Δ	1	Total O P	0	0	
	11	1	5 4 1	U	U	
3	B	1	Total O P	0	0	
3	Б	1	5 4 1	0	0	
3	С	1	Total O P	0	0	
9		1	5 4 1		0	
3	D	1	Total O P	0	0	
	D	1	5 4 1		U	

• Molecule 4 is water.



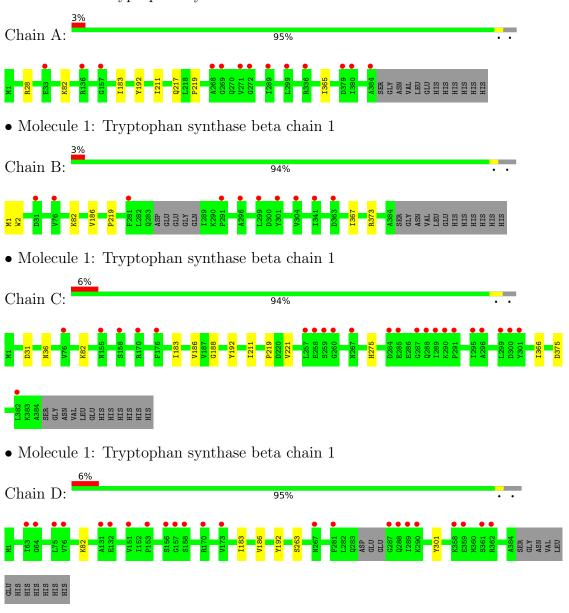
Mol	Chain	Residues	Atoms	ZeroOcc	AltConf
4	A	215	Total O 215 215	0	0
4	В	229	Total O 229 229	0	0
4	С	235	Total O 235 235	0	0
4	D	175	Total O 175 175	0	0



3 Residue-property plots (i)

These plots are drawn for all protein, RNA, DNA and oligosaccharide chains in the entry. The first graphic for a chain summarises the proportions of the various outlier classes displayed in the second graphic. The second graphic shows the sequence view annotated by issues in geometry and electron density. Residues are color-coded according to the number of geometric quality criteria for which they contain at least one outlier: green = 0, yellow = 1, orange = 2 and red = 3 or more. A red dot above a residue indicates a poor fit to the electron density (RSRZ > 2). Stretches of 2 or more consecutive residues without any outlier are shown as a green connector. Residues present in the sample, but not in the model, are shown in grey.

• Molecule 1: Tryptophan synthase beta chain 1





4 Data and refinement statistics (i)

Property	Value	Source
Space group	P 21 21 21	Depositor
Cell constants	83.95Å 107.82Å 159.77Å	Donositor
a, b, c, α , β , γ	90.00° 90.00° 90.00°	Depositor
Resolution (Å)	40.00 - 1.47	Depositor
Resolution (A)	39.45 - 1.47	EDS
% Data completeness	98.3 (40.00-1.47)	Depositor
(in resolution range)	98.4 (39.45-1.47)	EDS
R_{merge}	(Not available)	Depositor
R_{sym}	(Not available)	Depositor
$< I/\sigma(I) > 1$	1.20 (at 1.47Å)	Xtriage
Refinement program	REFMAC 5.8.0158	Depositor
D D.	0.199 , 0.214	Depositor
R, R_{free}	0.208 , 0.222	DCC
R_{free} test set	12028 reflections (4.97%)	wwPDB-VP
Wilson B-factor (Å ²)	18.7	Xtriage
Anisotropy	0.277	Xtriage
Bulk solvent $k_{sol}(e/Å^3)$, $B_{sol}(Å^2)$	0.32, 33.2	EDS
L-test for twinning ²	$ < L >=0.48, < L^2>=0.31$	Xtriage
Estimated twinning fraction	No twinning to report.	Xtriage
F_o, F_c correlation	0.96	EDS
Total number of atoms	12528	wwPDB-VP
Average B, all atoms (Å ²)	25.0	wwPDB-VP

Xtriage's analysis on translational NCS is as follows: The largest off-origin peak in the Patterson function is 4.19% of the height of the origin peak. No significant pseudotranslation is detected.

²Theoretical values of <|L|>, $<L^2>$ for acentric reflections are 0.5, 0.333 respectively for untwinned datasets, and 0.375, 0.2 for perfectly twinned datasets.



¹Intensities estimated from amplitudes.

5 Model quality (i)

5.1 Standard geometry (i)

Bond lengths and bond angles in the following residue types are not validated in this section: PO4, NA, LLP

The Z score for a bond length (or angle) is the number of standard deviations the observed value is removed from the expected value. A bond length (or angle) with |Z| > 5 is considered an outlier worth inspection. RMSZ is the root-mean-square of all Z scores of the bond lengths (or angles).

Mal	Mol Chain		lengths	Bond	angles
IVIOI	Chain	RMSZ	# Z > 5	RMSZ	# Z > 5
1	A	0.33	0/2946	0.56	0/3987
1	В	0.32	0/2962	0.56	0/4004
1	С	0.33	0/2974	0.57	0/4025
1	D	0.33	0/2941	0.55	0/3978
All	All	0.33	0/11823	0.56	0/15994

There are no bond length outliers.

There are no bond angle outliers.

There are no chirality outliers.

There are no planarity outliers.

5.2 Too-close contacts (i)

In the following table, the Non-H and H(model) columns list the number of non-hydrogen atoms and hydrogen atoms in the chain respectively. The H(added) column lists the number of hydrogen atoms added and optimized by MolProbity. The Clashes column lists the number of clashes within the asymmetric unit, whereas Symm-Clashes lists symmetry-related clashes.

Mol	Chain	Non-H	H(model)	H(added)	Clashes	Symm-Clashes
1	A	2906	0	2880	3	0
1	В	2911	0	2908	3	0
1	С	2931	0	2896	5	0
1	D	2899	0	2884	2	0
2	A	2	0	0	0	0
2	В	1	0	0	0	0
2	С	3	0	0	0	0
2	D	1	0	0	0	0
3	A	5	0	0	0	0



Continued	trom	mmoninonic	maaa
COHABABACA		DIEUIUU	DUIUE
0 0 1000100000			

Mol	Chain	Non-H	H(model)	H(added)	Clashes	Symm-Clashes
3	В	5	0	0	0	0
3	С	5	0	0	0	0
3	D	5	0	0	0	0
4	A	215	0	0	0	0
4	В	229	0	0	1	0
4	С	235	0	0	0	0
4	D	175	0	0	0	0
All	All	12528	0	11568	13	0

The all-atom clashscore is defined as the number of clashes found per 1000 atoms (including hydrogen atoms). The all-atom clashscore for this structure is 1.

The worst 5 of 13 close contacts within the same asymmetric unit are listed below, sorted by their clash magnitude.

Atom-1	Atom-2	$\begin{array}{c} {\rm Interatomic} \\ {\rm distance} \ ({\rm \AA}) \end{array}$	$\begin{array}{c} \text{Clash} \\ \text{overlap } (\text{\AA}) \end{array}$
1:C:31:ASP:HA	1:C:36:ASN:HD21	1.73	0.53
1:B:1:MET:HG3	1:B:2:TRP:CD1	2.52	0.44
1:C:188:GLY:HA2	1:C:275:HIS:O	2.18	0.43
1:A:211:ILE:HG21	1:A:219:PRO:HD3	2.02	0.42
1:B:219:PRO:HG3	1:B:367:ILE:HD12	2.02	0.42

There are no symmetry-related clashes.

5.3 Torsion angles (i)

5.3.1 Protein backbone (i)

In the following table, the Percentiles column shows the percent Ramachandran outliers of the chain as a percentile score with respect to all X-ray entries followed by that with respect to entries of similar resolution.

The Analysed column shows the number of residues for which the backbone conformation was analysed, and the total number of residues.

Mol	Chain	Analysed	Favoured	Allowed	Outliers	Perce	ntiles
1	A	383/396~(97%)	376 (98%)	7 (2%)	0	100	100
1	В	380/396~(96%)	374 (98%)	5 (1%)	1 (0%)	41	18
1	С	386/396 (98%)	379 (98%)	6 (2%)	1 (0%)	41	18
1	D	379/396 (96%)	371 (98%)	7 (2%)	1 (0%)	41	18



Continued from previous page...

Mol	Chain	Analysed	Favoured	Allowed	Outliers	Percentiles
All	All	1528/1584 (96%)	1500 (98%)	25 (2%)	3 (0%)	47 23

All (3) Ramachandran outliers are listed below:

Mol	Chain	Res	Type
1	D	186	VAL
1	В	186	VAL
1	С	186	VAL

5.3.2 Protein sidechains (i)

In the following table, the Percentiles column shows the percent sidechain outliers of the chain as a percentile score with respect to all X-ray entries followed by that with respect to entries of similar resolution.

The Analysed column shows the number of residues for which the sidechain conformation was analysed, and the total number of residues.

Mol	Chain	Analysed	Rotameric	Outliers	Perce	entiles
1	A	$286/312 \ (92\%)$	285 (100%)	1 (0%)	92	84
1	В	292/312 (94%)	292 (100%)	0	100	100
1	C	290/312~(93%)	289 (100%)	1 (0%)	92	84
1	D	288/312 (92%)	288 (100%)	0	100	100
All	All	1156/1248 (93%)	1154 (100%)	2 (0%)	93	85

All (2) residues with a non-rotameric sidechain are listed below:

Mol	Chain	Res	Type
1	A	28	ARG
1	С	375	ASP

Sometimes sidechains can be flipped to improve hydrogen bonding and reduce clashes. All (1) such sidechains are listed below:

Mol	Chain	Res	Type
1	С	36	ASN



5.3.3 RNA (i)

There are no RNA molecules in this entry.

5.4 Non-standard residues in protein, DNA, RNA chains (i)

4 non-standard protein/DNA/RNA residues are modelled in this entry.

In the following table, the Counts columns list the number of bonds (or angles) for which Mogul statistics could be retrieved, the number of bonds (or angles) that are observed in the model and the number of bonds (or angles) that are defined in the Chemical Component Dictionary. The Link column lists molecule types, if any, to which the group is linked. The Z score for a bond length (or angle) is the number of standard deviations the observed value is removed from the expected value. A bond length (or angle) with |Z| > 2 is considered an outlier worth inspection. RMSZ is the root-mean-square of all Z scores of the bond lengths (or angles).

Mol Type Chain		Res	Link	Вс	ond leng	ths	Bond angles			
MIOI	Type	Chain	nes	Lilik	Counts	RMSZ	# Z > 2	Counts	RMSZ	# Z > 2
1	LLP	D	82	1	23,24,25	2.63	5 (21%)	25,32,34	1.37	4 (16%)
1	LLP	A	82	1	23,24,25	2.66	5 (21%)	25,32,34	1.42	3 (12%)
1	LLP	В	82	1	23,24,25	2.59	5 (21%)	25,32,34	1.32	4 (16%)
1	LLP	С	82	1	23,24,25	2.56	5 (21%)	25,32,34	1.30	4 (16%)

In the following table, the Chirals column lists the number of chiral outliers, the number of chiral centers analysed, the number of these observed in the model and the number defined in the Chemical Component Dictionary. Similar counts are reported in the Torsion and Rings columns. '-' means no outliers of that kind were identified.

Mol	Type	Chain	Res	Link	Chirals	Torsions	Rings
1	LLP	D	82	1	-	1/16/17/19	0/1/1/1
1	LLP	A	82	1	-	3/16/17/19	0/1/1/1
1	LLP	В	82	1	-	2/16/17/19	0/1/1/1
1	LLP	C	82	1	-	1/16/17/19	0/1/1/1

The worst 5 of 20 bond length outliers are listed below:

Mol	Chain	Res	Type	Atoms	Z	$\operatorname{Observed}(\text{\AA})$	Ideal(Å)
1	A	82	LLP	C3-C2	7.74	1.48	1.40
1	D	82	LLP	C3-C2	7.54	1.48	1.40
1	В	82	LLP	C3-C2	7.40	1.48	1.40
1	С	82	LLP	C3-C2	7.04	1.48	1.40
1	С	82	LLP	C4-C5	5.81	1.49	1.42



The worst 5 of 15 bond angle outliers are listed below	The worst	5	of	15	bond	angle	outliers	are	listed	belov
--	-----------	---	----	----	------	-------	----------	-----	--------	-------

Mol	Chain	Res	Type	Atoms	Z	$Observed(^o)$	$Ideal(^{o})$
1	A	82	LLP	C4-C3-C2	-3.65	117.93	120.19
1	В	82	LLP	C4-C3-C2	-3.20	118.21	120.19
1	D	82	LLP	C4-C3-C2	-2.90	118.39	120.19
1	D	82	LLP	C3-C4-C5	-2.71	116.18	118.26
1	В	82	LLP	C4-C4'-NZ	-2.59	112.39	124.31

There are no chirality outliers.

5 of 7 torsion outliers are listed below:

Mol	Chain	Res	Type	Atoms
1	A	82	LLP	O-C-CA-CB
1	В	82	LLP	O-C-CA-CB
1	A	82	LLP	C4-C4'-NZ-CE
1	D	82	LLP	C4-C4'-NZ-CE
1	В	82	LLP	C4-C4'-NZ-CE

There are no ring outliers.

No monomer is involved in short contacts.

5.5 Carbohydrates (i)

There are no monosaccharides in this entry.

5.6 Ligand geometry (i)

Of 11 ligands modelled in this entry, 7 are monoatomic - leaving 4 for Mogul analysis.

In the following table, the Counts columns list the number of bonds (or angles) for which Mogul statistics could be retrieved, the number of bonds (or angles) that are observed in the model and the number of bonds (or angles) that are defined in the Chemical Component Dictionary. The Link column lists molecule types, if any, to which the group is linked. The Z score for a bond length (or angle) is the number of standard deviations the observed value is removed from the expected value. A bond length (or angle) with |Z| > 2 is considered an outlier worth inspection. RMSZ is the root-mean-square of all Z scores of the bond lengths (or angles).

Mol	l Type Chain Res		Link	Bond lengths			Bond angles			
MIOI	Type	Chain	Res	LIIIK	Counts	RMSZ	# Z >2	Counts	RMSZ	# Z > 2
3	PO4	В	402	-	4,4,4	0.91	0	6,6,6	0.47	0
3	PO4	A	403	-	4,4,4	1.02	0	6,6,6	0.38	0
3	PO4	С	403	-	4,4,4	0.98	0	6,6,6	0.35	0
3	PO4	D	402	-	4,4,4	0.99	0	6,6,6	0.46	0



There are no bond length outliers.

There are no bond angle outliers.

There are no chirality outliers.

There are no torsion outliers.

There are no ring outliers.

No monomer is involved in short contacts.

5.7 Other polymers (i)

There are no such residues in this entry.

5.8 Polymer linkage issues (i)

There are no chain breaks in this entry.



6 Fit of model and data (i)

6.1 Protein, DNA and RNA chains (i)

In the following table, the column labelled '#RSRZ>2' contains the number (and percentage) of RSRZ outliers, followed by percent RSRZ outliers for the chain as percentile scores relative to all X-ray entries and entries of similar resolution. The OWAB column contains the minimum, median, 95^{th} percentile and maximum values of the occupancy-weighted average B-factor per residue. The column labelled 'Q< 0.9' lists the number of (and percentage) of residues with an average occupancy less than 0.9.

Mol	Chain	Analysed	<rsrz></rsrz>	$\#\mathrm{RSRZ}{>}2$	$OWAB(A^2)$	Q < 0.9
1	A	383/396 (96%)	0.33	13 (3%) 45 49	14, 24, 43, 60	0
1	В	378/396 (95%)	0.19	10 (2%) 56 60	14, 21, 34, 63	0
1	С	383/396 (96%)	0.23	23 (6%) 21 23	13, 21, 39, 85	0
1	D	380/396 (95%)	0.38	23 (6%) 21 22	16, 27, 54, 73	0
All	All	1524/1584 (96%)	0.28	69 (4%) 33 36	13, 23, 42, 85	0

The worst 5 of 69 RSRZ outliers are listed below:

Mol	Chain	Res	Type	RSRZ
1	A	268	ALA	4.6
1	С	76[A]	VAL	4.4
1	A	380	ILE	4.4
1	В	291	PRO	4.3
1	С	285	GLU	4.2

6.2 Non-standard residues in protein, DNA, RNA chains (i)

In the following table, the Atoms column lists the number of modelled atoms in the group and the number defined in the chemical component dictionary. The B-factors column lists the minimum, median, 95^{th} percentile and maximum values of B factors of atoms in the group. The column labelled 'Q< 0.9' lists the number of atoms with occupancy less than 0.9.

Mol	Type	Chain	Res	Atoms	RSCC	RSR	$\mathbf{B} ext{-}\mathbf{factors}(\mathbf{\mathring{A}}^2)$	Q<0.9
1	LLP	В	82	24/25	0.96	0.11	13,14,14,14	0
1	LLP	D	82	24/25	0.96	0.10	16,18,19,20	0
1	LLP	С	82	24/25	0.97	0.10	13,14,15,15	0
1	LLP	A	82	24/25	0.97	0.12	15,17,17,17	0



6.3 Carbohydrates (i)

There are no monosaccharides in this entry.

6.4 Ligands (i)

In the following table, the Atoms column lists the number of modelled atoms in the group and the number defined in the chemical component dictionary. The B-factors column lists the minimum, median, 95^{th} percentile and maximum values of B factors of atoms in the group. The column labelled 'Q< 0.9' lists the number of atoms with occupancy less than 0.9.

Mol	Type	Chain	Res	Atoms	RSCC	RSR	$\mathbf{B} ext{-}\mathbf{factors}(\mathbf{\mathring{A}}^2)$	Q<0.9
2	NA	A	402	1/1	0.82	0.14	35,35,35,35	0
2	NA	С	402	1/1	0.88	0.12	22,22,22,22	0
2	NA	С	404	1/1	0.89	0.15	35,35,35,35	0
3	PO4	С	403	5/5	0.93	0.14	33,34,34,34	0
3	PO4	В	402	5/5	0.94	0.09	26,26,27,27	0
2	NA	С	401	1/1	0.95	0.12	19,19,19,19	0
3	PO4	D	402	5/5	0.95	0.09	32,32,33,33	0
3	PO4	A	403	5/5	0.96	0.08	27,27,27,27	0
2	NA	A	401	1/1	0.96	0.12	24,24,24,24	0
2	NA	В	401	1/1	0.97	0.12	18,18,18,18	0
2	NA	D	401	1/1	0.98	0.12	20,20,20,20	0

6.5 Other polymers (i)

There are no such residues in this entry.

