

# Full wwPDB EM Validation Report (i)

Jun 2, 2024 – 02:17 PM EDT

PDB ID : 8DEP

EMDB ID : EMD-27394

Title : Cryo-EM structure of the human reduced foliate carrier, apo condition

Authors: Wright, N.J.; Fedor, J.G.; Lee, S.-Y.

Deposited on : 2022-06-21

Resolution : 3.60 Å(reported)

Based on initial model : 7XT7

This is a Full wwPDB EM Validation Report for a publicly released PDB entry.

We welcome your comments at validation@mail.wwpdb.org A user guide is available at  $\frac{\text{https://www.wwpdb.org/validation/2017/EMValidationReportHelp}}{\text{with specific help available everywhere you see the } \widehat{\textbf{i}} \text{ symbol.}$ 

The types of validation reports are described at http://www.wwpdb.org/validation/2017/FAQs#types.

The following versions of software and data (see references (1)) were used in the production of this report:

EMDB validation analysis : 0.0.1.dev92

Mogul : 1.8.5 (274361), CSD as541be (2020)

MolProbity : 4.02b-467 buster-report : 1.1.7 (2018)

Percentile statistics : 20191225.v01 (using entries in the PDB archive December 25th 2019)

MapQ : 1.9.13

Ideal geometry (proteins) : Engh & Huber (2001) Ideal geometry (DNA, RNA) : Parkinson et al. (1996)

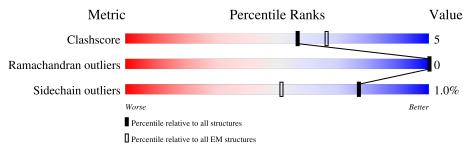
Validation Pipeline (wwPDB-VP) : 2.36.2

### 1 Overall quality at a glance (i)

The following experimental techniques were used to determine the structure:  $ELECTRON\ MICROSCOPY$ 

The reported resolution of this entry is 3.60 Å.

Percentile scores (ranging between 0-100) for global validation metrics of the entry are shown in the following graphic. The table shows the number of entries on which the scores are based.



Metric	Whole archive $(\# \mathrm{Entries})$	${ m EM\ structures} \ (\#{ m Entries})$
Clashscore	158937	4297
Ramachandran outliers	154571	4023
Sidechain outliers	154315	3826

The table below summarises the geometric issues observed across the polymeric chains and their fit to the map. The red, orange, yellow and green segments of the bar indicate the fraction of residues that contain outliers for >=3, 2, 1 and 0 types of geometric quality criteria respectively. A grey segment represents the fraction of residues that are not modelled. The numeric value for each fraction is indicated below the corresponding segment, with a dot representing fractions <=5% The upper red bar (where present) indicates the fraction of residues that have poor fit to the EM map (all-atom inclusion <40%). The numeric value is given above the bar.

Mol	Chain	Length	Quality of chain				
1	A	678	53%	6%	41%		



# 2 Entry composition (i)

There are 2 unique types of molecules in this entry. The entry contains 3223 atoms, of which 0 are hydrogens and 0 are deuteriums.

In the tables below, the AltConf column contains the number of residues with at least one atom in alternate conformation and the Trace column contains the number of residues modelled with at most 2 atoms.

• Molecule 1 is a protein called Reduced folate transporter, Soluble cytochrome b562.

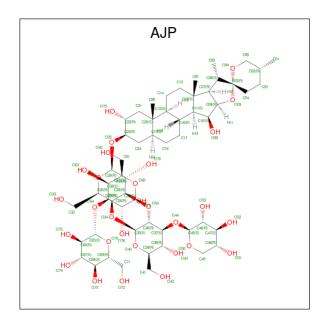
$\mathbf{Mol}$	Chain	Residues	Atoms					AltConf	Trace
1	A	398	Total 3062	C 2049	N 489	O 517	S 7	0	0

There are 12 discrepancies between the modelled and reference sequences:

Chain	Residue	Modelled	Actual	Comment	Reference
A	211I	TRP	MET	conflict	UNP P0ABE7
A	214Z	ILE	HIS	conflict	UNP P0ABE7
A	215D	LEU	-	linker	UNP P0ABE7
A	592	ALA	-	expression tag	UNP P41440
A	593	ASN	-	expression tag	UNP P41440
A	594	SER	-	expression tag	UNP P41440
A	595	LEU	-	expression tag	UNP P41440
A	596	GLU	-	expression tag	UNP P41440
A	597	VAL	-	expression tag	UNP P41440
A	598	LEU	-	expression tag	UNP P41440
A	599	PHE	-	expression tag	UNP P41440
A	600	GLN	_	expression tag	UNP P41440

• Molecule 2 is Digitonin (three-letter code: AJP) (formula:  $C_{56}H_{92}O_{29}$ ).





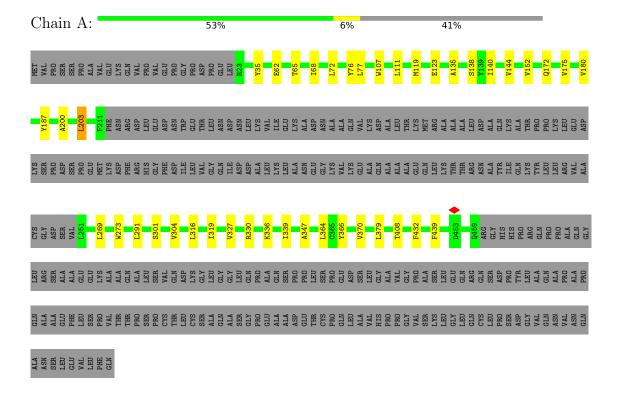
Mol	Chain	Residues	Atoms	AltConf
2	A	1	Total C O	0
		_	43 33 10	Ü
2	A	1	Total C O	0
_		-	43 33 10	Ŭ
2	A	1	Total C O	0
	11	1	43 33 10	
2	Δ	1	Total C O	0
2	11	1	32   27   5	



### 3 Residue-property plots (i)

These plots are drawn for all protein, RNA, DNA and oligosaccharide chains in the entry. The first graphic for a chain summarises the proportions of the various outlier classes displayed in the second graphic. The second graphic shows the sequence view annotated by issues in geometry and atom inclusion in map density. Residues are color-coded according to the number of geometric quality criteria for which they contain at least one outlier: green = 0, yellow = 1, orange = 2 and red = 3 or more. A red diamond above a residue indicates a poor fit to the EM map for this residue (all-atom inclusion < 40%). Stretches of 2 or more consecutive residues without any outlier are shown as a green connector. Residues present in the sample, but not in the model, are shown in grey.

• Molecule 1: Reduced foliate transporter, Soluble cytochrome b562





# 4 Experimental information (i)

Property	Value	Source
EM reconstruction method	SINGLE PARTICLE	Depositor
Imposed symmetry	POINT, Not provided	
Number of particles used	138522	Depositor
Resolution determination method	FSC 0.143 CUT-OFF	Depositor
CTF correction method	PHASE FLIPPING AND AMPLITUDE	Depositor
	CORRECTION	
Microscope	FEI TITAN KRIOS	Depositor
Voltage (kV)	300	Depositor
Electron dose $(e^-/\text{Å}^2)$	60	Depositor
Minimum defocus (nm)	800	Depositor
Maximum defocus (nm)	1800	Depositor
Magnification	81000	Depositor
Image detector	GATAN K3 BIOQUANTUM (6k x 4k)	Depositor
Maximum map value	1.945	Depositor
Minimum map value	-0.672	Depositor
Average map value	0.002	Depositor
Map value standard deviation	0.034	Depositor
Recommended contour level	0.1	Depositor
Map size (Å)	216.00002, 216.00002, 216.00002	wwPDB
Map dimensions	200, 200, 200	wwPDB
Map angles (°)	90.0, 90.0, 90.0	wwPDB
Pixel spacing (Å)	1.08, 1.08, 1.08	Depositor



# 5 Model quality (i)

### 5.1 Standard geometry (i)

Bond lengths and bond angles in the following residue types are not validated in this section: AJP

The Z score for a bond length (or angle) is the number of standard deviations the observed value is removed from the expected value. A bond length (or angle) with |Z| > 5 is considered an outlier worth inspection. RMSZ is the root-mean-square of all Z scores of the bond lengths (or angles).

Mal	Mol Chain Bond lengths		Bond	angles	
Moi Chain	RMSZ	# Z  > 5	RMSZ	# Z  > 5	
1	A	0.27	0/3149	0.44	0/4313

There are no bond length outliers.

There are no bond angle outliers.

There are no chirality outliers.

There are no planarity outliers.

#### 5.2 Too-close contacts (i)

In the following table, the Non-H and H(model) columns list the number of non-hydrogen atoms and hydrogen atoms in the chain respectively. The H(added) column lists the number of hydrogen atoms added and optimized by MolProbity. The Clashes column lists the number of clashes within the asymmetric unit, whereas Symm-Clashes lists symmetry-related clashes.

Mol	Chain	Non-H	$\mathbf{H}(\mathbf{model})$	$\mathbf{H}(\mathbf{added})$	Clashes	Symm-Clashes
1	A	3062	0	3024	31	0
2	A	161	0	0	1	0
All	All	3223	0	3024	32	0

The all-atom clashscore is defined as the number of clashes found per 1000 atoms (including hydrogen atoms). The all-atom clashscore for this structure is 5.

All (32) close contacts within the same asymmetric unit are listed below, sorted by their clash magnitude.

Atom-1	Atom-2	Interatomic distance (Å)	Clash overlap (Å)
1:A:273:TRP:CZ2	1:A:379:LEU:HD23	2.27	0.69
1:A:269:LEU:HD11	1:A:336:LYS:HG2	1.77	0.65

Continued on next page...



Continued from previous page...

A		Interatomic	Clash
Atom-1	Atom-2	${\rm distance}(\mathring{\rm A})$	overlap(Å)
1:A:111:LEU:HD11	1:A:187:TYR:CE1	2.33	0.64
1:A:140:ILE:HD11	1:A:152:VAL:HG12	1.79	0.62
1:A:339:ILE:HD13	1:A:379:LEU:HD21	1.83	0.60
1:A:366:TYR:O	1:A:370:VAL:HG12	2.03	0.57
2:A:701:AJP:O33	2:A:701:AJP:O77	2.22	0.57
1:A:203:LEU:O	1:A:203:LEU:HD23	2.09	0.52
1:A:62:GLU:HA	1:A:65:THR:HG22	1.92	0.52
1:A:35:TYR:HE1	1:A:200:ALA:HB2	1.76	0.50
1:A:76:TYR:HD1	1:A:408:THR:HG21	1.76	0.49
1:A:140:ILE:O	1:A:144:VAL:HG12	2.13	0.48
1:A:68:ILE:HD12	1:A:119:MET:HB2	1.95	0.48
1:A:35:TYR:CE1	1:A:200:ALA:HB2	2.50	0.47
1:A:339:ILE:CD1	1:A:379:LEU:HD21	2.44	0.47
1:A:68:ILE:HG22	1:A:123:GLU:HG3	1.97	0.47
1:A:111:LEU:O	1:A:111:LEU:HD23	2.14	0.47
1:A:301:SER:O	1:A:304:VAL:HG12	2.15	0.46
1:A:72:LEU:C	1:A:72:LEU:HD23	2.35	0.46
1:A:200:ALA:O	1:A:203:LEU:HD22	2.16	0.45
1:A:327:VAL:HG12	1:A:330:ARG:CZ	2.46	0.45
1:A:72:LEU:HD23	1:A:72:LEU:O	2.17	0.45
1:A:327:VAL:HG12	1:A:330:ARG:NH2	2.31	0.45
1:A:291:LEU:HD22	1:A:432:PHE:CD2	2.51	0.45
1:A:175:VAL:HA	1:A:180:VAL:HG22	2.00	0.44
1:A:77:LEU:HB2	1:A:408:THR:HG22	2.00	0.43
1:A:347:ALA:HB2	1:A:439:PHE:HB3	2.00	0.43
1:A:364:LEU:HD23	1:A:364:LEU:O	2.19	0.43
1:A:269:LEU:HD11	1:A:336:LYS:CG	2.48	0.42
1:A:135:ALA:O	1:A:138:SER:OG	2.20	0.42
1:A:316:LEU:HA	1:A:319:ILE:HG22	2.02	0.41
1:A:119:MET:N	1:A:119:MET:SD	2.94	0.40

There are no symmetry-related clashes.

### 5.3 Torsion angles (i)

#### 5.3.1 Protein backbone (i)

In the following table, the Percentiles column shows the percent Ramachandran outliers of the chain as a percentile score with respect to all PDB entries followed by that with respect to all EM entries.



The Analysed column shows the number of residues for which the backbone conformation was analysed, and the total number of residues.

Mol	Chain	Analysed	Favoured	Allowed	Outliers	Percentiles	$\mathbf{s}$
1	A	394/678 (58%)	392 (100%)	2 (0%)	0	100 100	

There are no Ramachandran outliers to report.

#### 5.3.2 Protein sidechains (i)

In the following table, the Percentiles column shows the percent sidechain outliers of the chain as a percentile score with respect to all PDB entries followed by that with respect to all EM entries.

The Analysed column shows the number of residues for which the sidechain conformation was analysed, and the total number of residues.

Mol	Chain	Analysed	Rotameric	Outliers	Percentiles
1	A	309/568 (54%)	306 (99%)	3 (1%)	76 88

All (3) residues with a non-rotameric sidechain are listed below:

Mol	Chain	Res	Type
1	A	107	TRP
1	A	172	GLN
1	A	203	LEU

Sometimes sidechains can be flipped to improve hydrogen bonding and reduce clashes. There are no such sidechains identified.

#### 5.3.3 RNA (i)

There are no RNA molecules in this entry.

### 5.4 Non-standard residues in protein, DNA, RNA chains (i)

There are no non-standard protein/DNA/RNA residues in this entry.

### 5.5 Carbohydrates (i)

There are no monosaccharides in this entry.



### 5.6 Ligand geometry (i)

4 ligands are modelled in this entry.

In the following table, the Counts columns list the number of bonds (or angles) for which Mogul statistics could be retrieved, the number of bonds (or angles) that are observed in the model and the number of bonds (or angles) that are defined in the Chemical Component Dictionary. The Link column lists molecule types, if any, to which the group is linked. The Z score for a bond length (or angle) is the number of standard deviations the observed value is removed from the expected value. A bond length (or angle) with |Z| > 2 is considered an outlier worth inspection. RMSZ is the root-mean-square of all Z scores of the bond lengths (or angles).

Mol	Trunc	Chain	Res	Link	Вс	ond leng	ths	Bond angles		
IVIOI	Type	Chain	nes	Lilik	Counts	RMSZ	# Z  > 2	Counts	RMSZ	# Z  > 2
2	AJP	A	701	-	49,49,95	1.41	7 (14%)	74,80,149	1.37	10 (13%)
2	AJP	A	702	-	49,49,95	1.49	7 (14%)	74,80,149	1.28	7 (9%)
2	AJP	A	704	-	37,37,95	1.49	4 (10%)	58,62,149	1.33	5 (8%)
2	AJP	A	703	-	49,49,95	1.42	7 (14%)	74,80,149	1.15	5 (6%)

In the following table, the Chirals column lists the number of chiral outliers, the number of chiral centers analysed, the number of these observed in the model and the number defined in the Chemical Component Dictionary. Similar counts are reported in the Torsion and Rings columns. '-' means no outliers of that kind were identified.

Mol	Type	Chain	Res	Link	Chirals	Torsions	Rings
2	AJP	A	701	-	-	2/6/121/220	0/7/7/11
2	AJP	A	702	-	-	2/6/121/220	0/7/7/11
2	AJP	A	704	-	-	-	0/6/6/11
2	AJP	A	703	-	-	0/6/121/220	0/7/7/11

All (25) bond length outliers are listed below:

Mol	Chain	Res	Type	Atoms	Z	$\operatorname{Observed}(\operatorname{\AA})$	Ideal(Å)
2	A	703	AJP	C24-C23	4.96	1.61	1.52
2	A	702	AJP	C24-C23	4.94	1.61	1.52
2	A	701	AJP	C24-C23	4.83	1.61	1.52
2	A	704	AJP	C24-C23	4.79	1.61	1.52
2	A	704	AJP	C05-C06	-4.20	1.45	1.53
2	A	701	AJP	C05-C06	-3.87	1.45	1.53
2	A	703	AJP	C05-C06	-3.87	1.45	1.53
2	A	702	AJP	C05-C06	-3.75	1.46	1.53
2	A	704	AJP	C23-C22	3.31	1.57	1.52
2	A	702	AJP	C22-C23	3.20	1.57	1.52
2	A	703	AJP	C22-C23	3.02	1.57	1.52

Continued on next page...



 $Continued\ from\ previous\ page...$ 

Mol	Chain	Res	Type	Atoms	$\mathbf{Z}$	$\operatorname{Observed}(\operatorname{\AA})$	Ideal(Å)
2	A	702	AJP	C21-C22	2.94	1.57	1.53
2	A	701	AJP	C22-C23	2.86	1.57	1.52
2	A	703	AJP	C21-C22	2.75	1.57	1.53
2	A	704	AJP	C21-C22	2.69	1.57	1.53
2	A	701	AJP	C21-C22	2.66	1.57	1.53
2	A	703	AJP	O77-C28	2.39	1.48	1.43
2	A	701	AJP	O77-C28	2.36	1.48	1.43
2	A	702	AJP	O77-C28	2.33	1.48	1.43
2	A	701	AJP	O78-C27	2.24	1.48	1.43
2	A	702	AJP	O78-C27	2.22	1.48	1.43
2	A	703	AJP	O78-C27	2.20	1.48	1.43
2	A	703	AJP	C28-C27	-2.18	1.46	1.52
2	A	702	AJP	C28-C27	-2.16	1.46	1.52
2	A	701	AJP	C28-C27	-2.08	1.47	1.52

All (27) bond angle outliers are listed below:

2         A         704         AJP         C19-C24-C23         -4.45         109.55         114.46           2         A         701         AJP         C11-C16-C15         -3.78         102.63         109.23           2         A         702         AJP         O84-C05-C04         3.64         114.15         110.77           2         A         703         AJP         C14-C15-C16         -3.52         106.68         111.75           2         A         704         AJP         O84-C05-C04         3.36         113.90         110.77           2         A         704         AJP         C11-C16-C15         -3.28         103.50         109.23           2         A         702         AJP         C20-C15-C16         -3.16         109.10         112.42           2         A         703         AJP         C11-C16-C15         -3.06         103.89         109.23           2         A         701         AJP         C83-C06-C07         -2.98         107.88         114.50           2         A         701         AJP         C09-C05-C06         2.96         108.86         104.47           2         A <t< th=""><th>Mol</th><th>Chain</th><th>Res</th><th>Type</th><th>Atoms</th><th><math>\mathbf{Z}</math></th><th><math display="block">\mathbf{Observed}(^o)</math></th><th><math>\mathbf{Ideal}(^o)</math></th></t<>	Mol	Chain	Res	Type	Atoms	$\mathbf{Z}$	$\mathbf{Observed}(^o)$	$\mathbf{Ideal}(^o)$
2         A         702         AJP         O84-C05-C04         3.64         114.15         110.77           2         A         703         AJP         C14-C15-C16         -3.52         106.68         111.75           2         A         704         AJP         O84-C05-C04         3.36         113.90         110.77           2         A         704         AJP         C11-C16-C15         -3.28         103.50         109.23           2         A         702         AJP         C20-C15-C16         -3.16         109.10         112.42           2         A         703         AJP         C11-C16-C15         -3.06         103.89         109.23           2         A         701         AJP         C83-C06-C07         -2.98         107.88         114.50           2         A         701         AJP         C05-C06-C07         -2.98         108.86         104.47           2         A         701         AJP         C05-C06-C07         2.95         108.17         103.37           2         A         701         AJP         C03-C04-C05         -2.71         107.25         111.93           2         A <t< td=""><td>2</td><td>A</td><td>704</td><td>AJP</td><td>C19-C24-C23</td><td>-4.45</td><td>109.55</td><td>114.46</td></t<>	2	A	704	AJP	C19-C24-C23	-4.45	109.55	114.46
2         A         703         AJP         C14-C15-C16         -3.52         106.68         111.75           2         A         704         AJP         O84-C05-C04         3.36         113.90         110.77           2         A         704         AJP         C11-C16-C15         -3.28         103.50         109.23           2         A         702         AJP         C20-C15-C16         -3.16         109.10         112.42           2         A         703         AJP         C21-C16-C15         -3.06         103.89         109.23           2         A         701         AJP         C83-C06-C07         -2.98         107.88         114.50           2         A         701         AJP         C08-C06-C07         -2.98         107.88         114.50           2         A         701         AJP         C09-C05-C06         2.96         108.86         104.47           2         A         701         AJP         C05-C06-C07         2.95         108.17         103.37           2         A         701         AJP         C03-C04-C05         -2.71         107.25         111.93           2         A <t< td=""><td>2</td><td>A</td><td>701</td><td>AJP</td><td>C11-C16-C15</td><td>-3.78</td><td>102.63</td><td>109.23</td></t<>	2	A	701	AJP	C11-C16-C15	-3.78	102.63	109.23
2         A         704         AJP         O84-C05-C04         3.36         113.90         110.77           2         A         704         AJP         C11-C16-C15         -3.28         103.50         109.23           2         A         702         AJP         C20-C15-C16         -3.16         109.10         112.42           2         A         703         AJP         C11-C16-C15         -3.06         103.89         109.23           2         A         701         AJP         C83-C06-C07         -2.98         107.88         114.50           2         A         701         AJP         C03-C06-C07         -2.98         108.86         104.47           2         A         701         AJP         C05-C06-C07         2.95         108.17         103.37           2         A         701         AJP         C05-C06-C07         2.95         108.17         103.37           2         A         701         AJP         C03-C04-C05         -2.71         107.25         111.93           2         A         701         AJP         C83-C06-C05         -2.60         110.17         114.92           2         A <t< td=""><td>2</td><td>A</td><td>702</td><td>AJP</td><td>O84-C05-C04</td><td>3.64</td><td>114.15</td><td>110.77</td></t<>	2	A	702	AJP	O84-C05-C04	3.64	114.15	110.77
2         A         704         AJP         C11-C16-C15         -3.28         103.50         109.23           2         A         702         AJP         C20-C15-C16         -3.16         109.10         112.42           2         A         703         AJP         C11-C16-C15         -3.06         103.89         109.23           2         A         701         AJP         C83-C06-C07         -2.98         107.88         114.50           2         A         701         AJP         C03-C06-C07         -2.98         108.86         104.47           2         A         701         AJP         C05-C06-C07         2.95         108.17         103.37           2         A         701         AJP         C03-C04-C05         -2.71         107.25         111.93           2         A         701         AJP         C03-C04-C05         -2.71         107.25         111.93           2         A         701         AJP         C83-C06-C05         -2.60         110.17         114.92           2         A         701         AJP         C18-C17-C16         -2.56         107.92         112.14           2         A	2	A	703	AJP	C14-C15-C16	-3.52	106.68	111.75
2         A         702         AJP         C20-C15-C16         -3.16         109.10         112.42           2         A         703         AJP         C11-C16-C15         -3.06         103.89         109.23           2         A         701         AJP         C83-C06-C07         -2.98         107.88         114.50           2         A         701         AJP         C09-C05-C06         2.96         108.86         104.47           2         A         701         AJP         C05-C06-C07         2.95         108.17         103.37           2         A         701         AJP         C03-C04-C05         -2.71         107.25         111.93           2         A         702         AJP         C03-C04-C05         -2.71         107.25         111.93           2         A         701         AJP         C03-C04-C05         -2.71         107.25         111.93           2         A         701         AJP         C83-C06-C05         -2.60         110.17         114.92           2         A         701         AJP         C18-C17-C16         -2.56         107.92         112.14           2         A         <	2	A	704	AJP	O84-C05-C04	3.36	113.90	110.77
2         A         703         AJP         C11-C16-C15         -3.06         103.89         109.23           2         A         701         AJP         C83-C06-C07         -2.98         107.88         114.50           2         A         701         AJP         O09-C05-C06         2.96         108.86         104.47           2         A         701         AJP         C05-C06-C07         2.95         108.17         103.37           2         A         701         AJP         C03-C04-C05         -2.71         107.25         111.93           2         A         702         AJP         O84-C85-C02         2.67         116.03         112.18           2         A         701         AJP         C83-C06-C05         -2.60         110.17         114.92           2         A         701         AJP         C18-C17-C16         -2.56         107.92         112.14           2         A         703         AJP         C83-C06-C07         -2.54         108.87         114.50           2         A         704         AJP         C18-C17-C16         -2.42         108.15         112.14           2         A <t< td=""><td>2</td><td>A</td><td>704</td><td>AJP</td><td>C11-C16-C15</td><td>-3.28</td><td>103.50</td><td>109.23</td></t<>	2	A	704	AJP	C11-C16-C15	-3.28	103.50	109.23
2         A         701         AJP         C83-C06-C07         -2.98         107.88         114.50           2         A         701         AJP         O09-C05-C06         2.96         108.86         104.47           2         A         701         AJP         C05-C06-C07         2.95         108.17         103.37           2         A         701         AJP         C03-C04-C05         -2.71         107.25         111.93           2         A         702         AJP         O84-C85-C02         2.67         116.03         112.18           2         A         701         AJP         C83-C06-C05         -2.60         110.17         114.92           2         A         701         AJP         C18-C17-C16         -2.56         107.92         112.14           2         A         703         AJP         C83-C06-C07         -2.54         108.87         114.50           2         A         704         AJP         C18-C17-C16         -2.42         108.15         112.14           2         A         702         AJP         C04-C03-C02         -2.37         106.81         111.81           2         A <t< td=""><td>2</td><td>A</td><td>702</td><td>AJP</td><td>C20-C15-C16</td><td>-3.16</td><td>109.10</td><td>112.42</td></t<>	2	A	702	AJP	C20-C15-C16	-3.16	109.10	112.42
2         A         701         AJP         O09-C05-C06         2.96         108.86         104.47           2         A         701         AJP         C05-C06-C07         2.95         108.17         103.37           2         A         701         AJP         C03-C04-C05         -2.71         107.25         111.93           2         A         702         AJP         O84-C85-C02         2.67         116.03         112.18           2         A         701         AJP         C83-C06-C05         -2.60         110.17         114.92           2         A         701         AJP         C18-C17-C16         -2.56         107.92         112.14           2         A         703         AJP         C83-C06-C07         -2.54         108.87         114.50           2         A         704         AJP         C18-C17-C16         -2.42         108.15         112.14           2         A         704         AJP         C04-C03-C02         -2.37         106.81         111.81           2         A         702         AJP         C24-C19-C18         -2.29         107.55         111.74           2         A <t< td=""><td>2</td><td>A</td><td>703</td><td>AJP</td><td>C11-C16-C15</td><td>-3.06</td><td>103.89</td><td>109.23</td></t<>	2	A	703	AJP	C11-C16-C15	-3.06	103.89	109.23
2         A         701         AJP         C05-C06-C07         2.95         108.17         103.37           2         A         701         AJP         C03-C04-C05         -2.71         107.25         111.93           2         A         702         AJP         O84-C85-C02         2.67         116.03         112.18           2         A         701         AJP         C83-C06-C05         -2.60         110.17         114.92           2         A         701         AJP         C18-C17-C16         -2.56         107.92         112.14           2         A         703         AJP         C83-C06-C07         -2.54         108.87         114.50           2         A         704         AJP         C18-C17-C16         -2.42         108.15         112.14           2         A         704         AJP         C04-C03-C02         -2.37         106.81         111.81           2         A         702         AJP         C24-C19-C18         -2.29         107.55         111.74           2         A         701         AJP         C17-C18-C19         -2.28         107.27         111.84           2         A         <	2	A	701	AJP	C83-C06-C07	-2.98	107.88	114.50
2         A         701         AJP         C03-C04-C05         -2.71         107.25         111.93           2         A         702         AJP         O84-C85-C02         2.67         116.03         112.18           2         A         701         AJP         C83-C06-C05         -2.60         110.17         114.92           2         A         701         AJP         C18-C17-C16         -2.56         107.92         112.14           2         A         703         AJP         C83-C06-C07         -2.54         108.87         114.50           2         A         704         AJP         C18-C17-C16         -2.42         108.15         112.14           2         A         704         AJP         C04-C03-C02         -2.37         106.81         111.81           2         A         702         AJP         C24-C19-C18         -2.29         107.55         111.74           2         A         701         AJP         C17-C18-C19         -2.28         107.27         111.84           2         A         703         AJP         C09-C08-C10         2.23         114.75         110.17           2         A         <	2	A	701	AJP	O09-C05-C06	2.96	108.86	104.47
2         A         702         AJP         O84-C85-C02         2.67         116.03         112.18           2         A         701         AJP         C83-C06-C05         -2.60         110.17         114.92           2         A         701         AJP         C18-C17-C16         -2.56         107.92         112.14           2         A         703         AJP         C83-C06-C07         -2.54         108.87         114.50           2         A         704         AJP         C18-C17-C16         -2.42         108.15         112.14           2         A         702         AJP         C04-C03-C02         -2.37         106.81         111.81           2         A         702         AJP         C24-C19-C18         -2.29         107.55         111.74           2         A         701         AJP         C17-C18-C19         -2.28         107.27         111.84           2         A         703         AJP         C09-C08-C10         2.23         114.75         110.17           2         A         701         AJP         C14-C15-C16         -2.19         108.59         111.75           2         A         <	2	A	701	AJP	C05-C06-C07	2.95	108.17	103.37
2       A       701       AJP       C83-C06-C05       -2.60       110.17       114.92         2       A       701       AJP       C18-C17-C16       -2.56       107.92       112.14         2       A       703       AJP       C83-C06-C07       -2.54       108.87       114.50         2       A       704       AJP       C18-C17-C16       -2.42       108.15       112.14         2       A       702       AJP       C04-C03-C02       -2.37       106.81       111.81         2       A       702       AJP       C24-C19-C18       -2.29       107.55       111.74         2       A       701       AJP       C17-C18-C19       -2.28       107.27       111.84         2       A       703       AJP       009-C08-C10       2.23       114.75       110.17         2       A       701       AJP       C14-C15-C16       -2.19       108.59       111.75         2       A       703       AJP       C24-C19-C18       -2.09       107.92       111.74	2	A	701	AJP	C03-C04-C05	-2.71	107.25	111.93
2       A       701       AJP       C18-C17-C16       -2.56       107.92       112.14         2       A       703       AJP       C83-C06-C07       -2.54       108.87       114.50         2       A       704       AJP       C18-C17-C16       -2.42       108.15       112.14         2       A       702       AJP       C04-C03-C02       -2.37       106.81       111.81         2       A       702       AJP       C24-C19-C18       -2.29       107.55       111.74         2       A       701       AJP       C17-C18-C19       -2.28       107.27       111.84         2       A       703       AJP       009-C08-C10       2.23       114.75       110.17         2       A       701       AJP       C14-C15-C16       -2.19       108.59       111.75         2       A       703       AJP       C24-C19-C18       -2.09       107.92       111.74	2	A	702	AJP	O84-C85-C02	2.67	116.03	112.18
2       A       703       AJP       C83-C06-C07       -2.54       108.87       114.50         2       A       704       AJP       C18-C17-C16       -2.42       108.15       112.14         2       A       702       AJP       C04-C03-C02       -2.37       106.81       111.81         2       A       702       AJP       C24-C19-C18       -2.29       107.55       111.74         2       A       701       AJP       C17-C18-C19       -2.28       107.27       111.84         2       A       703       AJP       009-C08-C10       2.23       114.75       110.17         2       A       701       AJP       C14-C15-C16       -2.19       108.59       111.75         2       A       703       AJP       C24-C19-C18       -2.09       107.92       111.74	2	A	701	AJP	C83-C06-C05	-2.60	110.17	114.92
2       A       704       AJP       C18-C17-C16       -2.42       108.15       112.14         2       A       702       AJP       C04-C03-C02       -2.37       106.81       111.81         2       A       702       AJP       C24-C19-C18       -2.29       107.55       111.74         2       A       701       AJP       C17-C18-C19       -2.28       107.27       111.84         2       A       703       AJP       009-C08-C10       2.23       114.75       110.17         2       A       701       AJP       C14-C15-C16       -2.19       108.59       111.75         2       A       703       AJP       C24-C19-C18       -2.09       107.92       111.74	2	A	701	AJP	C18-C17-C16	-2.56	107.92	112.14
2       A       702       AJP       C04-C03-C02       -2.37       106.81       111.81         2       A       702       AJP       C24-C19-C18       -2.29       107.55       111.74         2       A       701       AJP       C17-C18-C19       -2.28       107.27       111.84         2       A       703       AJP       O09-C08-C10       2.23       114.75       110.17         2       A       701       AJP       C14-C15-C16       -2.19       108.59       111.75         2       A       703       AJP       C24-C19-C18       -2.09       107.92       111.74	2	A	703	AJP	C83-C06-C07	-2.54	108.87	114.50
2     A     702     AJP     C24-C19-C18     -2.29     107.55     111.74       2     A     701     AJP     C17-C18-C19     -2.28     107.27     111.84       2     A     703     AJP     O09-C08-C10     2.23     114.75     110.17       2     A     701     AJP     C14-C15-C16     -2.19     108.59     111.75       2     A     703     AJP     C24-C19-C18     -2.09     107.92     111.74	2	A	704	AJP	C18-C17-C16	-2.42	108.15	112.14
2     A     701     AJP     C17-C18-C19     -2.28     107.27     111.84       2     A     703     AJP     O09-C08-C10     2.23     114.75     110.17       2     A     701     AJP     C14-C15-C16     -2.19     108.59     111.75       2     A     703     AJP     C24-C19-C18     -2.09     107.92     111.74	2	A	702	AJP	C04-C03-C02	-2.37	106.81	111.81
2     A     703     AJP     O09-C08-C10     2.23     114.75     110.17       2     A     701     AJP     C14-C15-C16     -2.19     108.59     111.75       2     A     703     AJP     C24-C19-C18     -2.09     107.92     111.74	2	A	702	AJP	C24-C19-C18	-2.29	107.55	111.74
2         A         701         AJP         C14-C15-C16         -2.19         108.59         111.75           2         A         703         AJP         C24-C19-C18         -2.09         107.92         111.74	2	A	701	AJP	C17-C18-C19	-2.28	107.27	111.84
2 A 703 AJP C24-C19-C18 -2.09 107.92 111.74	2	A	703	AJP	O09-C08-C10	2.23	114.75	110.17
	2	A	701	AJP	C14-C15-C16	-2.19	108.59	111.75
2 A 702 AJP C24-C23-C22 2.06 113.19 111.00	2	A	703	AJP	C24-C19-C18	-2.09	107.92	111.74
	2	A	702	AJP	C24-C23-C22	2.06	113.19	111.00

Continued on next page...



Continued from previous page...

Mol	Chain	Res	Type	Atoms	Z	$Observed(^o)$	$\operatorname{Ideal}({}^{o})$
2	A	702	AJP	C12-C11-C16	-2.04	110.90	113.82
2	A	701	AJP	C04-C05-C06	-2.02	111.54	115.69
2	A	704	AJP	C17-C18-C19	-2.01	107.81	111.84

There are no chirality outliers.

All (4) torsion outliers are listed below:

Mol	Chain	Res	Type	Atoms
2	A	701	AJP	O31-C26-O25-C23
2	A	702	AJP	O31-C30-C32-O33
2	A	702	AJP	C29-C30-C32-O33
2	A	701	AJP	C22-C23-O25-C26

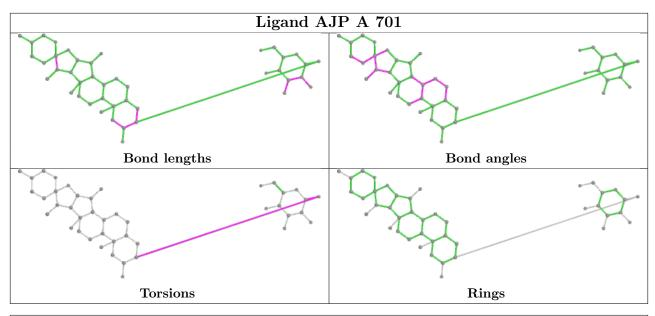
There are no ring outliers.

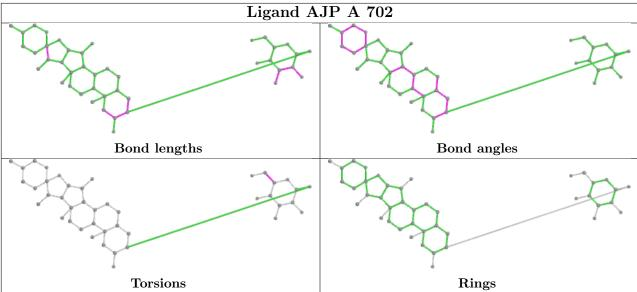
1 monomer is involved in 1 short contact:

Mol	Chain	Res	Type	Clashes	Symm-Clashes
2	A	701	AJP	1	0

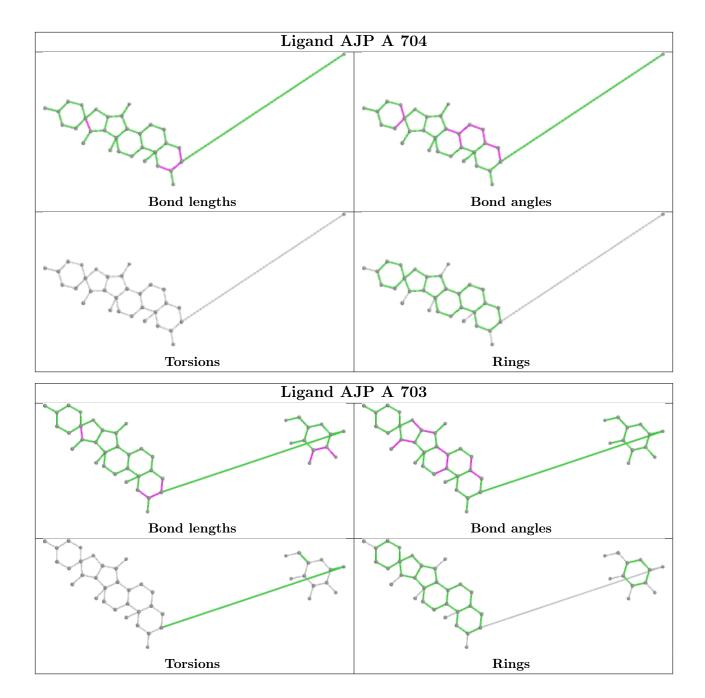
The following is a two-dimensional graphical depiction of Mogul quality analysis of bond lengths, bond angles, torsion angles, and ring geometry for all instances of the Ligand of Interest. In addition, ligands with molecular weight > 250 and outliers as shown on the validation Tables will also be included. For torsion angles, if less then 5% of the Mogul distribution of torsion angles is within 10 degrees of the torsion angle in question, then that torsion angle is considered an outlier. Any bond that is central to one or more torsion angles identified as an outlier by Mogul will be highlighted in the graph. For rings, the root-mean-square deviation (RMSD) between the ring in question and similar rings identified by Mogul is calculated over all ring torsion angles. If the average RMSD is greater than 60 degrees and the minimal RMSD between the ring in question and any Mogul-identified rings is also greater than 60 degrees, then that ring is considered an outlier. The outliers are highlighted in purple. The color gray indicates Mogul did not find sufficient equivalents in the CSD to analyse the geometry.











# 5.7 Other polymers (i)

There are no such residues in this entry.

### 5.8 Polymer linkage issues (i)

There are no chain breaks in this entry.




### 6 Map visualisation (i)

This section contains visualisations of the EMDB entry EMD-27394. These allow visual inspection of the internal detail of the map and identification of artifacts.


Images derived from a raw map, generated by summing the deposited half-maps, are presented below the corresponding image components of the primary map to allow further visual inspection and comparison with those of the primary map.

#### 6.1 Orthogonal projections (i)

#### 6.1.1 Primary map



#### 6.1.2 Raw map




The images above show the map projected in three orthogonal directions.




### 6.2 Central slices (i)


#### 6.2.1 Primary map





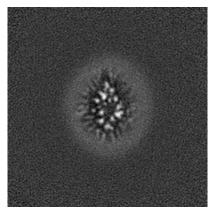


Y Index: 100

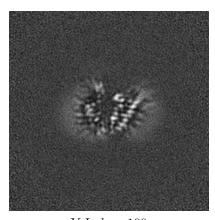


Z Index: 100

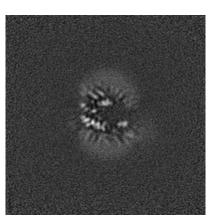
#### 6.2.2 Raw map



X Index: 100



Y Index: 100



Z Index: 100

The images above show central slices of the map in three orthogonal directions.




### 6.3 Largest variance slices (i)

#### 6.3.1 Primary map





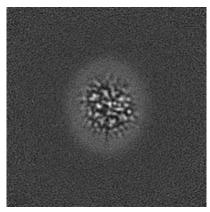


Y Index: 106

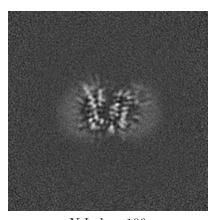


Z Index: 107


#### 6.3.2 Raw map



X Index: 87



Y Index: 106



Z Index: 92

The images above show the largest variance slices of the map in three orthogonal directions.




### 6.4 Orthogonal standard-deviation projections (False-color) (i)

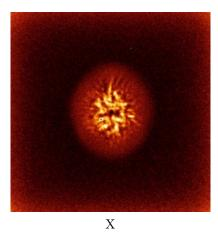
#### 6.4.1 Primary map

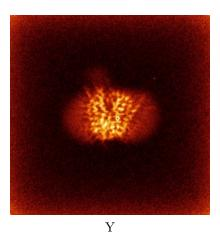


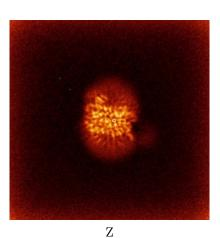




#### 6.4.2 Raw map



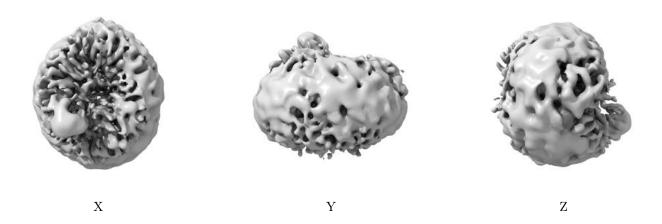




The images above show the map standard deviation projections with false color in three orthogonal directions. Minimum values are shown in green, max in blue, and dark to light orange shades represent small to large values respectively.


### 6.5 Orthogonal surface views (i)

#### 6.5.1 Primary map



The images above show the 3D surface view of the map at the recommended contour level 0.1. These images, in conjunction with the slice images, may facilitate assessment of whether an appropriate contour level has been provided.

#### 6.5.2 Raw map



These images show the 3D surface of the raw map. The raw map's contour level was selected so that its surface encloses the same volume as the primary map does at its recommended contour level.

### 6.6 Mask visualisation (i)

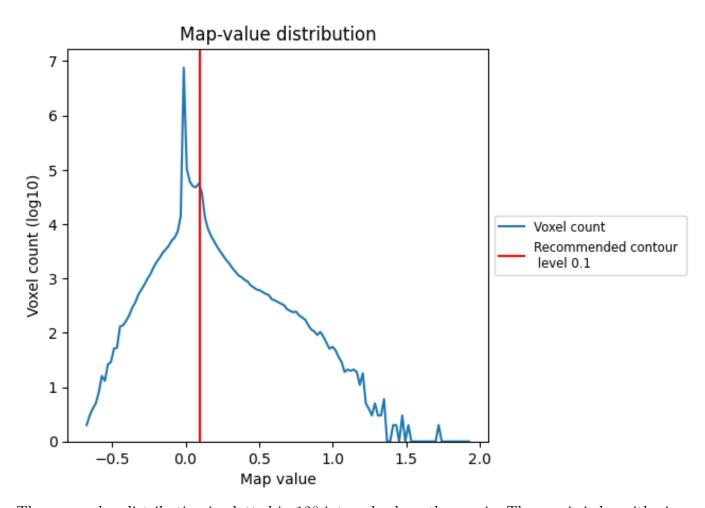
This section was not generated. No masks/segmentation were deposited.



# 7 Map analysis (i)

This section contains the results of statistical analysis of the map.

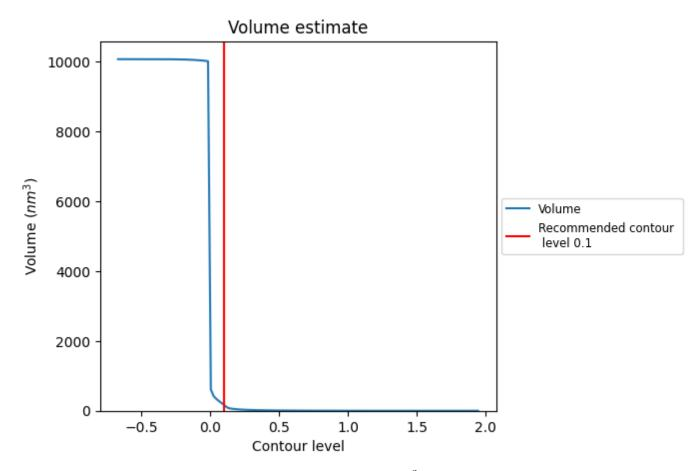
### 7.1 Map-value distribution (i)



The map-value distribution is plotted in 128 intervals along the x-axis. The y-axis is logarithmic. A spike in this graph at zero usually indicates that the volume has been masked.



#### 7.2 Volume estimate (i)

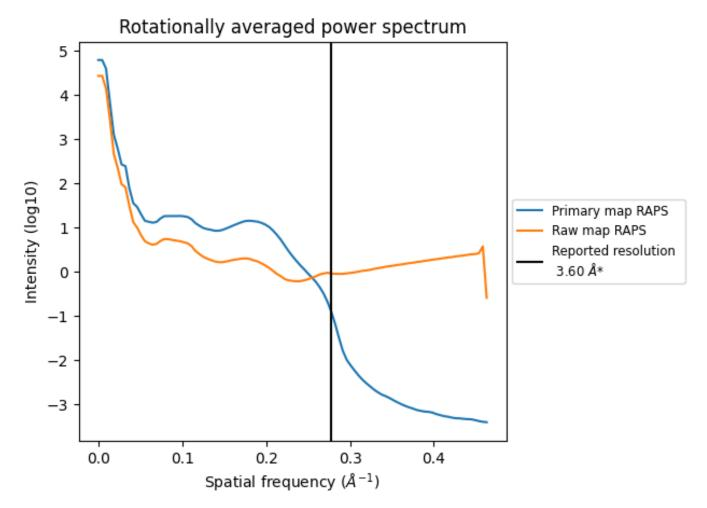


The volume at the recommended contour level is  $163~\mathrm{nm}^3$ ; this corresponds to an approximate mass of  $147~\mathrm{kDa}$ .

The volume estimate graph shows how the enclosed volume varies with the contour level. The recommended contour level is shown as a vertical line and the intersection between the line and the curve gives the volume of the enclosed surface at the given level.



### 7.3 Rotationally averaged power spectrum (i)



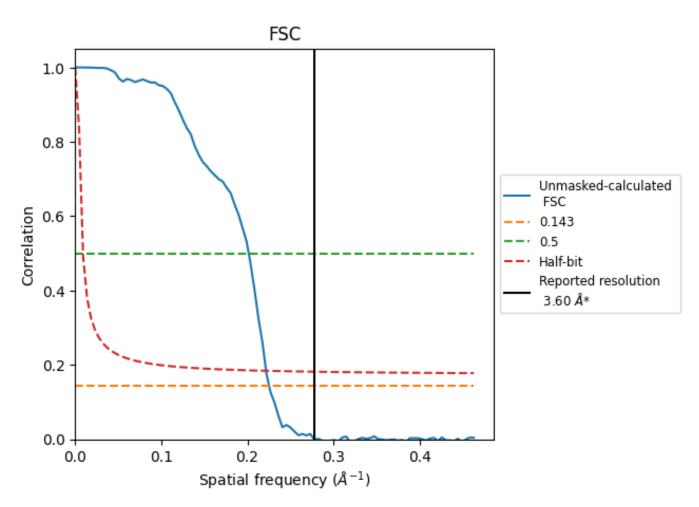
<sup>\*</sup>Reported resolution corresponds to spatial frequency of 0.278  $\rm \mathring{A}^{-1}$ 



### 8 Fourier-Shell correlation (i)

Fourier-Shell Correlation (FSC) is the most commonly used method to estimate the resolution of single-particle and subtomogram-averaged maps. The shape of the curve depends on the imposed symmetry, mask and whether or not the two 3D reconstructions used were processed from a common reference. The reported resolution is shown as a black line. A curve is displayed for the half-bit criterion in addition to lines showing the 0.143 gold standard cut-off and 0.5 cut-off.

#### 8.1 FSC (i)



\*Reported resolution corresponds to spatial frequency of 0.278  $\rm \mathring{A}^{-1}$ 



### 8.2 Resolution estimates (i)

Resolution estimate (Å)	Estim	Estimation criterion (FSC cut-off)				
rtesolution estimate (A)	0.143	0.5	Half-bit			
Reported by author	3.60	-	-			
Author-provided FSC curve	-	-	-			
Unmasked-calculated*	4.44	4.96	4.51			

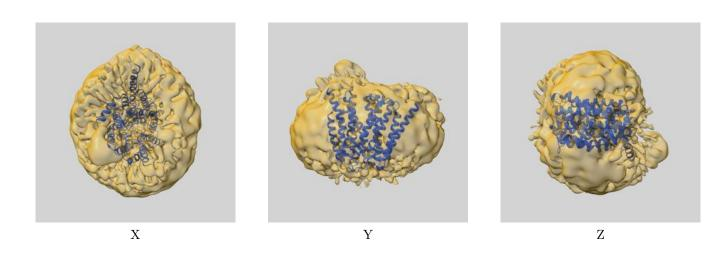
<sup>\*</sup>Resolution estimate based on FSC curve calculated by comparison of deposited half-maps. The value from deposited half-maps intersecting FSC 0.143 CUT-OFF 4.44 differs from the reported value 3.6 by more than 10 %



# 9 Map-model fit (i)

This section contains information regarding the fit between EMDB map EMD-27394 and PDB model 8DEP. Per-residue inclusion information can be found in section 3 on page 5.


### 9.1 Map-model overlay (i)



The images above show the 3D surface view of the map at the recommended contour level 0.1 at 50% transparency in yellow overlaid with a ribbon representation of the model coloured in blue. These images allow for the visual assessment of the quality of fit between the atomic model and the map.

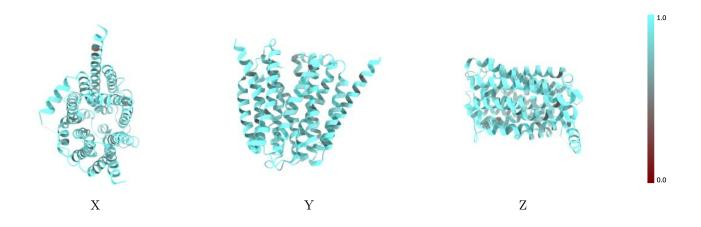


### 9.2 Q-score mapped to coordinate model (i)



The images above show the model with each residue coloured according its Q-score. This shows their resolvability in the map with higher Q-score values reflecting better resolvability. Please note: Q-score is calculating the resolvability of atoms, and thus high values are only expected at resolutions at which atoms can be resolved. Low Q-score values may therefore be expected for many entries.

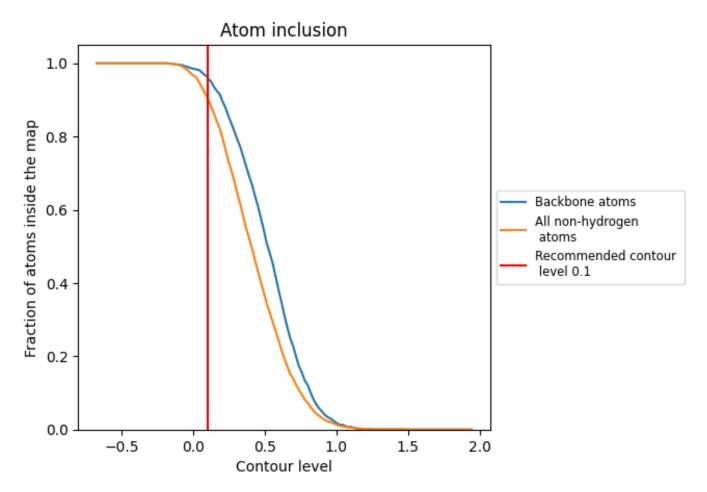
#### 9.3 Atom inclusion mapped to coordinate model (i)



The images above show the model with each residue coloured according to its atom inclusion. This shows to what extent they are inside the map at the recommended contour level (0.1).



### 9.4 Atom inclusion (i)



At the recommended contour level, 96% of all backbone atoms, 91% of all non-hydrogen atoms, are inside the map.



# 9.5 Map-model fit summary (i)

The table lists the average atom inclusion at the recommended contour level (0.1) and Q-score for the entire model and for each chain.

Chain	Atom inclusion	Q-score
All	0.9060	0.4250
A	0.9060	0.4250



