

Full wwPDB X-ray Structure Validation Report (i)

Jan 30, 2021 – 05:26 PM EST

PDB ID : 3IBM

Title: CRYSTAL STRUCTURE OF cupin 2 domain-containing protein Hhal 0468

FROM Halorhodospira halophila

Authors: Patskovsky, Y.; Toro, R.; Freeman, J.; Miller, S.; Sauder, J.M.; Burley, S.K.;

Almo, S.C.; New York SGX Research Center for Structural Genomics (NYS-

GXRC)

Deposited on : 2009-07-16

Resolution : 2.00 Å(reported)

This is a Full wwPDB X-ray Structure Validation Report for a publicly released PDB entry.

We welcome your comments at validation@mail.wwpdb.org A user guide is available at

https://www.wwpdb.org/validation/2017/XrayValidationReportHelp with specific help available everywhere you see the (i) symbol.

The following versions of software and data (see references (1)) were used in the production of this report:

MolProbity : 4.02b-467

Mogul: 1.8.5 (274361), CSD as541be (2020)

Xtriage (Phenix) : 1.13 EDS : 2.16

Percentile statistics : 20191225.v01 (using entries in the PDB archive December 25th 2019)

 $Refmac \quad : \quad 5.8.0158$

CCP4 : 7.0.044 (Gargrove)

Ideal geometry (proteins) : Engh & Huber (2001) Ideal geometry (DNA, RNA) : Parkinson et al. (1996)

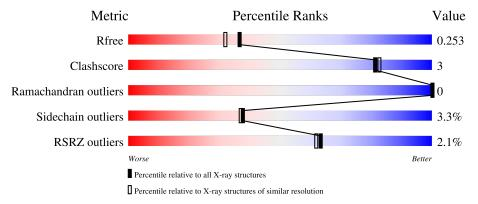
Validation Pipeline (wwPDB-VP) : 2.16

1 Overall quality at a glance (i)

The following experimental techniques were used to determine the structure: X-RAY DIFFRACTION

The reported resolution of this entry is 2.00 Å.

Percentile scores (ranging between 0-100) for global validation metrics of the entry are shown in the following graphic. The table shows the number of entries on which the scores are based.



Metric	Whole archive	Similar resolution
Metric	$(\# ext{Entries})$	$(\# ext{Entries}, ext{ resolution range}(ext{Å}))$
R_{free}	130704	8085 (2.00-2.00)
Clashscore	141614	9178 (2.00-2.00)
Ramachandran outliers	138981	9054 (2.00-2.00)
Sidechain outliers	138945	9053 (2.00-2.00)
RSRZ outliers	127900	7900 (2.00-2.00)

The table below summarises the geometric issues observed across the polymeric chains and their fit to the electron density. The red, orange, yellow and green segments of the lower bar indicate the fraction of residues that contain outliers for >=3, 2, 1 and 0 types of geometric quality criteria respectively. A grey segment represents the fraction of residues that are not modelled. The numeric value for each fraction is indicated below the corresponding segment, with a dot representing fractions <=5% The upper red bar (where present) indicates the fraction of residues that have poor fit to the electron density. The numeric value is given above the bar.

Mol	Chain	Length	Quality of chain		
1	A	167	78%	8% •	13%
1	В	167	81%	5% •	13%



2 Entry composition (i)

There are 5 unique types of molecules in this entry. The entry contains 2534 atoms, of which 0 are hydrogens and 0 are deuteriums.

In the tables below, the ZeroOcc column contains the number of atoms modelled with zero occupancy, the AltConf column contains the number of residues with at least one atom in alternate conformation and the Trace column contains the number of residues modelled with at most 2 atoms.

• Molecule 1 is a protein called Cupin 2, conserved barrel domain protein.

	\mathbf{Mol}	Chain	Residues	Atoms			ZeroOcc	AltConf	Trace		
	1	A	145	Total 1166			O 220	S	0	1	0
ļ							220	5			
	1	В	146	Total			О	S	0	2	0
	-		110	1192	733	232	222	5		_	

There are 26 discrepancies between the modelled and reference sequences:

A -1 MET - expression tag UNP A1WU94 A 0 SER - expression tag UNP A1WU94 A 1 LEU - expression tag UNP A1WU94 A 79 MET ILE cloning artifact UNP A1WU94 A 145 MET LEU cloning artifact UNP A1WU94 A 158 GLU - expression tag UNP A1WU94 A 159 GLY - expression tag UNP A1WU94 A 160 HIS - expression tag UNP A1WU94 A 161 HIS - expression tag UNP A1WU94 A 163 HIS - expression tag UNP A1WU94 A 164 HIS - expression tag UNP A1WU94 B -1 MET - expression tag UNP A1WU94 B 1 LEU - expression tag UNP	Chain	Residue	Modelled	Actual	Comment	Reference
A 0 SER - expression tag UNP A1WU94 A 1 LEU - expression tag UNP A1WU94 A 79 MET ILE cloning artifact UNP A1WU94 A 145 MET LEU cloning artifact UNP A1WU94 A 158 GLU - expression tag UNP A1WU94 A 159 GLY - expression tag UNP A1WU94 A 160 HIS - expression tag UNP A1WU94 A 161 HIS - expression tag UNP A1WU94 A 162 HIS - expression tag UNP A1WU94 A 163 HIS - expression tag UNP A1WU94 A 164 HIS - expression tag UNP A1WU94 B -1 MET - expression tag UNP A1WU94 B 0 SER - expression tag UNP	A			-		
A 1 LEU - expression tag UNP A1WU94 A 79 MET ILE cloning artifact UNP A1WU94 A 145 MET LEU cloning artifact UNP A1WU94 A 158 GLU - expression tag UNP A1WU94 A 160 HIS - expression tag UNP A1WU94 A 161 HIS - expression tag UNP A1WU94 A 162 HIS - expression tag UNP A1WU94 A 163 HIS - expression tag UNP A1WU94 A 164 HIS - expression tag UNP A1WU94 A 165 HIS - expression tag UNP A1WU94 B -1 MET - expression tag UNP A1WU94 B 0 SER - expression tag UNP A1WU94 B 79 MET ILE cloning artifact <t< td=""><td>A</td><td>0</td><td>SER</td><td>_</td><td>1 0</td><td>UNP A1WU94</td></t<>	A	0	SER	_	1 0	UNP A1WU94
A 145 MET LEU cloning artifact UNP A1WU94 A 158 GLU - expression tag UNP A1WU94 A 159 GLY - expression tag UNP A1WU94 A 160 HIS - expression tag UNP A1WU94 A 161 HIS - expression tag UNP A1WU94 A 163 HIS - expression tag UNP A1WU94 A 164 HIS - expression tag UNP A1WU94 A 165 HIS - expression tag UNP A1WU94 B -1 MET - expression tag UNP A1WU94 B 1 LEU - expression tag UNP A1WU94 B 79 MET ILE cloning artifact UNP A1WU94 B 158 GLU - expression tag UNP A1WU94 B 159 GLY - expression tag <td< td=""><td>A</td><td>1</td><td>LEU</td><td>-</td><td></td><td>UNP A1WU94</td></td<>	A	1	LEU	-		UNP A1WU94
A 145 MET LEU cloning artifact UNP A1WU94 A 158 GLU - expression tag UNP A1WU94 A 159 GLY - expression tag UNP A1WU94 A 160 HIS - expression tag UNP A1WU94 A 161 HIS - expression tag UNP A1WU94 A 163 HIS - expression tag UNP A1WU94 A 164 HIS - expression tag UNP A1WU94 A 165 HIS - expression tag UNP A1WU94 B -1 MET - expression tag UNP A1WU94 B 1 LEU - expression tag UNP A1WU94 B 79 MET ILE cloning artifact UNP A1WU94 B 158 GLU - expression tag UNP A1WU94 B 159 GLY - expression tag <td< td=""><td>A</td><td>79</td><td>MET</td><td>ILE</td><td>cloning artifact</td><td>UNP A1WU94</td></td<>	A	79	MET	ILE	cloning artifact	UNP A1WU94
A 159 GLY - expression tag UNP A1WU94 A 160 HIS - expression tag UNP A1WU94 A 161 HIS - expression tag UNP A1WU94 A 162 HIS - expression tag UNP A1WU94 A 163 HIS - expression tag UNP A1WU94 A 164 HIS - expression tag UNP A1WU94 A 165 HIS - expression tag UNP A1WU94 B -1 MET - expression tag UNP A1WU94 B 1 LEU - expression tag UNP A1WU94 B 79 MET ILE cloning artifact UNP A1WU94 B 145 MET LEU cloning artifact UNP A1WU94 B 158 GLU - expression tag UNP A1WU94 B 159 GLY - expression tag <td< td=""><td>A</td><td>145</td><td>MET</td><td>LEU</td><td></td><td>UNP A1WU94</td></td<>	A	145	MET	LEU		UNP A1WU94
A 160 HIS - expression tag UNP A1WU94 A 161 HIS - expression tag UNP A1WU94 A 162 HIS - expression tag UNP A1WU94 A 163 HIS - expression tag UNP A1WU94 A 164 HIS - expression tag UNP A1WU94 A 165 HIS - expression tag UNP A1WU94 B -1 MET - expression tag UNP A1WU94 B 1 LEU - expression tag UNP A1WU94 B 79 MET ILE cloning artifact UNP A1WU94 B 145 MET LEU cloning artifact UNP A1WU94 B 158 GLU - expression tag UNP A1WU94 B 159 GLY - expression tag UNP A1WU94 B 160 HIS - expression tag <td< td=""><td>A</td><td>158</td><td>GLU</td><td>-</td><td>expression tag</td><td>UNP A1WU94</td></td<>	A	158	GLU	-	expression tag	UNP A1WU94
A 161 HIS - expression tag UNP A1WU94 A 162 HIS - expression tag UNP A1WU94 A 163 HIS - expression tag UNP A1WU94 A 164 HIS - expression tag UNP A1WU94 A 165 HIS - expression tag UNP A1WU94 B -1 MET - expression tag UNP A1WU94 B 0 SER - expression tag UNP A1WU94 B 1 LEU - expression tag UNP A1WU94 B 145 MET ILE cloning artifact UNP A1WU94 B 158 GLU - expression tag UNP A1WU94 B 159 GLY - expression tag UNP A1WU94 B 160 HIS - expression tag UNP A1WU94 B 161 HIS - expression tag UNP	A	159	GLY	-	expression tag	UNP A1WU94
A 162 HIS - expression tag UNP A1WU94 A 163 HIS - expression tag UNP A1WU94 A 164 HIS - expression tag UNP A1WU94 A 165 HIS - expression tag UNP A1WU94 B -1 MET - expression tag UNP A1WU94 B 0 SER - expression tag UNP A1WU94 B 1 LEU - expression tag UNP A1WU94 B 79 MET ILE cloning artifact UNP A1WU94 B 145 MET LEU cloning artifact UNP A1WU94 B 158 GLU - expression tag UNP A1WU94 B 159 GLY - expression tag UNP A1WU94 B 160 HIS - expression tag UNP A1WU94 B 161 HIS - expression tag U	A	160	HIS	-	expression tag	UNP A1WU94
A 163 HIS - expression tag UNP A1WU94 A 164 HIS - expression tag UNP A1WU94 A 165 HIS - expression tag UNP A1WU94 B -1 MET - expression tag UNP A1WU94 B 0 SER - expression tag UNP A1WU94 B 1 LEU - expression tag UNP A1WU94 B 79 MET ILE cloning artifact UNP A1WU94 B 145 MET LEU cloning artifact UNP A1WU94 B 158 GLU - expression tag UNP A1WU94 B 159 GLY - expression tag UNP A1WU94 B 160 HIS - expression tag UNP A1WU94 B 161 HIS - expression tag UNP A1WU94 B 163 HIS - expression tag U	A	161	HIS	-	expression tag	UNP A1WU94
A 164 HIS - expression tag UNP A1WU94 A 165 HIS - expression tag UNP A1WU94 B -1 MET - expression tag UNP A1WU94 B 0 SER - expression tag UNP A1WU94 B 1 LEU - expression tag UNP A1WU94 B 79 MET ILE cloning artifact UNP A1WU94 B 145 MET LEU cloning artifact UNP A1WU94 B 158 GLU - expression tag UNP A1WU94 B 159 GLY - expression tag UNP A1WU94 B 160 HIS - expression tag UNP A1WU94 B 161 HIS - expression tag UNP A1WU94 B 163 HIS - expression tag UNP A1WU94 B 164 HIS - expression tag U	A	162	HIS	-	expression tag	UNP A1WU94
A 165 HIS - expression tag UNP A1WU94 B -1 MET - expression tag UNP A1WU94 B 0 SER - expression tag UNP A1WU94 B 1 LEU - expression tag UNP A1WU94 B 79 MET ILE cloning artifact UNP A1WU94 B 145 MET LEU cloning artifact UNP A1WU94 B 158 GLU - expression tag UNP A1WU94 B 159 GLY - expression tag UNP A1WU94 B 160 HIS - expression tag UNP A1WU94 B 161 HIS - expression tag UNP A1WU94 B 163 HIS - expression tag UNP A1WU94 B 164 HIS - expression tag UNP A1WU94	A	163	HIS	-	expression tag	UNP A1WU94
B -1 MET - expression tag UNP A1WU94 B 0 SER - expression tag UNP A1WU94 B 1 LEU - expression tag UNP A1WU94 B 79 MET ILE cloning artifact UNP A1WU94 B 145 MET LEU cloning artifact UNP A1WU94 B 158 GLU - expression tag UNP A1WU94 B 159 GLY - expression tag UNP A1WU94 B 160 HIS - expression tag UNP A1WU94 B 161 HIS - expression tag UNP A1WU94 B 163 HIS - expression tag UNP A1WU94 B 164 HIS - expression tag UNP A1WU94	A	164	HIS	-	expression tag	UNP A1WU94
B 0 SER - expression tag UNP A1WU94 B 1 LEU - expression tag UNP A1WU94 B 79 MET ILE cloning artifact UNP A1WU94 B 145 MET LEU cloning artifact UNP A1WU94 B 158 GLU - expression tag UNP A1WU94 B 159 GLY - expression tag UNP A1WU94 B 160 HIS - expression tag UNP A1WU94 B 161 HIS - expression tag UNP A1WU94 B 163 HIS - expression tag UNP A1WU94 B 164 HIS - expression tag UNP A1WU94	A	165	HIS	-	expression tag	UNP A1WU94
B 1 LEU - expression tag UNP A1WU94 B 79 MET ILE cloning artifact UNP A1WU94 B 145 MET LEU cloning artifact UNP A1WU94 B 158 GLU - expression tag UNP A1WU94 B 159 GLY - expression tag UNP A1WU94 B 160 HIS - expression tag UNP A1WU94 B 161 HIS - expression tag UNP A1WU94 B 163 HIS - expression tag UNP A1WU94 B 164 HIS - expression tag UNP A1WU94	В	-1	MET	-	expression tag	UNP A1WU94
B 79 MET ILE cloning artifact UNP A1WU94 B 145 MET LEU cloning artifact UNP A1WU94 B 158 GLU - expression tag UNP A1WU94 B 159 GLY - expression tag UNP A1WU94 B 160 HIS - expression tag UNP A1WU94 B 161 HIS - expression tag UNP A1WU94 B 163 HIS - expression tag UNP A1WU94 B 164 HIS - expression tag UNP A1WU94	В	0	SER	-	expression tag	UNP A1WU94
B 145 MET LEU cloning artifact UNP A1WU94 B 158 GLU - expression tag UNP A1WU94 B 159 GLY - expression tag UNP A1WU94 B 160 HIS - expression tag UNP A1WU94 B 161 HIS - expression tag UNP A1WU94 B 162 HIS - expression tag UNP A1WU94 B 163 HIS - expression tag UNP A1WU94 B 164 HIS - expression tag UNP A1WU94	В	1	LEU	-		UNP A1WU94
B 158 GLU - expression tag UNP A1WU94 B 159 GLY - expression tag UNP A1WU94 B 160 HIS - expression tag UNP A1WU94 B 161 HIS - expression tag UNP A1WU94 B 162 HIS - expression tag UNP A1WU94 B 163 HIS - expression tag UNP A1WU94 B 164 HIS - expression tag UNP A1WU94	В	79	MET	ILE	cloning artifact	
B 159 GLY - expression tag UNP A1WU94 B 160 HIS - expression tag UNP A1WU94 B 161 HIS - expression tag UNP A1WU94 B 162 HIS - expression tag UNP A1WU94 B 163 HIS - expression tag UNP A1WU94 B 164 HIS - expression tag UNP A1WU94	В	145	MET	LEU	cloning artifact	UNP A1WU94
B 160 HIS - expression tag UNP A1WU94 B 161 HIS - expression tag UNP A1WU94 B 162 HIS - expression tag UNP A1WU94 B 163 HIS - expression tag UNP A1WU94 B 164 HIS - expression tag UNP A1WU94	В	158	1	-	expression tag	UNP A1WU94
B 161 HIS - expression tag UNP A1WU94 B 162 HIS - expression tag UNP A1WU94 B 163 HIS - expression tag UNP A1WU94 B 164 HIS - expression tag UNP A1WU94	В	159	GLY	-	expression tag	UNP A1WU94
B 162 HIS - expression tag UNP A1WU94 B 163 HIS - expression tag UNP A1WU94 B 164 HIS - expression tag UNP A1WU94	В	160	HIS	-	expression tag	UNP A1WU94
B 163 HIS - expression tag UNP A1WU94 B 164 HIS - expression tag UNP A1WU94	В	161	HIS	-	expression tag	UNP A1WU94
B 164 HIS - expression tag UNP A1WU94	В	162	HIS	-	expression tag	UNP A1WU94
I I		163		-	expression tag	
	В	164	HIS	-	expression tag	UNP A1WU94

Continued on next page...



Continued from previous page...

Chain	Residue	Modelled	Actual	Comment	Reference
В	165	HIS	-	expression tag	UNP A1WU94

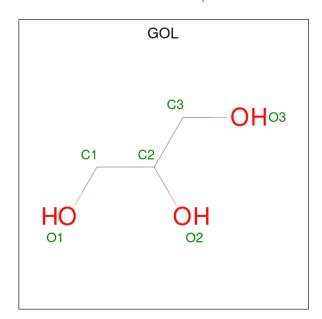
• Molecule 2 is ZINC ION (three-letter code: ZN) (formula: Zn).

Mol	Chain	Residues	Atoms	ZeroOcc	AltConf
2	В	1	Total Zn 1 1	0	0
2	A	1	Total Zn 1 1	0	0

• Molecule 3 is POTASSIUM ION (three-letter code: K) (formula: K).

Mol	Chain	Residues	Atoms	ZeroOcc	AltConf
3	В	1	Total K 1 1	0	0
3	A	1	Total K 1 1	0	0

• Molecule 4 is GLYCEROL (three-letter code: GOL) (formula: C₃H₈O₃).



Mol	Chain	Residues	Atoms	ZeroOcc	AltConf
4	В	1	Total C O 6 3 3	0	0

• Molecule 5 is water.




Mol	Chain	Residues	Atoms	ZeroOcc	AltConf
5	A	92	Total O 92 92	0	0
5	В	74	Total O 74 74	0	0



3 Residue-property plots (i)

These plots are drawn for all protein, RNA, DNA and oligosaccharide chains in the entry. The first graphic for a chain summarises the proportions of the various outlier classes displayed in the second graphic. The second graphic shows the sequence view annotated by issues in geometry and electron density. Residues are color-coded according to the number of geometric quality criteria for which they contain at least one outlier: green = 0, yellow = 1, orange = 2 and red = 3 or more. A red dot above a residue indicates a poor fit to the electron density (RSRZ > 2). Stretches of 2 or more consecutive residues without any outlier are shown as a green connector. Residues present in the sample, but not in the model, are shown in grey.

• Molecule 1: Cupin 2, conserved barrel domain protein





4 Data and refinement statistics (i)

Property	Value	Source
Space group	P 21 21 21	Depositor
Cell constants	47.79Å 51.73Å 117.78Å	Donositor
a, b, c, α , β , γ	90.00° 90.00° 90.00°	Depositor
Resolution (Å)	20.00 - 2.00	Depositor
rtesolution (A)	38.87 - 2.00	EDS
% Data completeness	98.7 (20.00-2.00)	Depositor
(in resolution range)	98.6 (38.87-2.00)	EDS
R_{merge}	(Not available)	Depositor
R_{sym}	0.08	Depositor
$< I/\sigma(I) > 1$	3.01 (at 2.00Å)	Xtriage
Refinement program	REFMAC 5.3.0034	Depositor
D D.	0.198 , 0.258	Depositor
R, R_{free}	0.197 , 0.253	DCC
R_{free} test set	650 reflections (3.22%)	wwPDB-VP
Wilson B-factor (Å ²)	28.4	Xtriage
Anisotropy	0.375	Xtriage
Bulk solvent $k_{sol}(e/Å^3)$, $B_{sol}(Å^2)$	0.34, 46.5	EDS
L-test for twinning ²	$ < L >=0.50, < L^2>=0.34$	Xtriage
Estimated twinning fraction	No twinning to report.	Xtriage
F_o, F_c correlation	0.95	EDS
Total number of atoms	2534	wwPDB-VP
Average B, all atoms (Å ²)	35.0	wwPDB-VP

Xtriage's analysis on translational NCS is as follows: The largest off-origin peak in the Patterson function is 7.67% of the height of the origin peak. No significant pseudotranslation is detected.

²Theoretical values of <|L|>, $<L^2>$ for acentric reflections are 0.5, 0.333 respectively for untwinned datasets, and 0.375, 0.2 for perfectly twinned datasets.



¹Intensities estimated from amplitudes.

5 Model quality (i)

5.1 Standard geometry (i)

Bond lengths and bond angles in the following residue types are not validated in this section: GOL, ZN, K

The Z score for a bond length (or angle) is the number of standard deviations the observed value is removed from the expected value. A bond length (or angle) with |Z| > 5 is considered an outlier worth inspection. RMSZ is the root-mean-square of all Z scores of the bond lengths (or angles).

Mol	Chain	Bond	lengths	Bond angles	
MIOI	Chain	RMSZ	# Z > 5	RMSZ	# Z > 5
1	A	0.39	0/1196	0.59	0/1624
1	В	0.39	0/1228	0.61	0/1668
All	All	0.39	0/2424	0.60	0/3292

There are no bond length outliers.

There are no bond angle outliers.

There are no chirality outliers.

There are no planarity outliers.

5.2 Too-close contacts (i)

In the following table, the Non-H and H(model) columns list the number of non-hydrogen atoms and hydrogen atoms in the chain respectively. The H(added) column lists the number of hydrogen atoms added and optimized by MolProbity. The Clashes column lists the number of clashes within the asymmetric unit, whereas Symm-Clashes lists symmetry-related clashes.

Mol	Chain	Non-H	H(model)	H(added)	Clashes	Symm-Clashes
1	A	1166	0	1107	7	0
1	В	1192	0	1126	5	0
2	A	1	0	0	0	0
2	В	1	0	0	0	0
3	A	1	0	0	0	0
3	В	1	0	0	0	0
4	В	6	0	8	1	0
5	A	92	0	0	0	0
5	В	74	0	0	2	0
All	All	2534	0	2241	12	0

The all-atom clashscore is defined as the number of clashes found per 1000 atoms (including



hydrogen atoms). The all-atom clashscore for this structure is 3.

All (12) close contacts within the same asymmetric unit are listed below, sorted by their clash magnitude.

Atom-1	Atom-2	$\begin{array}{c} {\rm Interatomic} \\ {\rm distance} \ ({\rm \AA}) \end{array}$	Clash overlap (Å)
1:B:76:HIS:HB2	1:B:104:ILE:HB	1.89	0.54
1:B:131:ARG:HE	4:B:166:GOL:H32	1.75	0.52
1:A:41:THR:HA	1:A:57:ARG:HG3	1.93	0.51
1:A:88:VAL:O	1:A:110:HIS:HA	2.16	0.45
1:A:85:ALA:HB3	1:A:96:LEU:HB2	1.99	0.43
1:B:116:GLY:HA3	5:B:220:HOH:O	2.18	0.43
1:A:98:PRO:HA	1:A:99:LEU:HA	1.85	0.42
1:A:94:GLU:HA	1:A:95:PRO:HD2	1.96	0.41
1:B:38:ARG:HA	1:B:38:ARG:HD3	1.94	0.41
1:A:148:ASP:HA	1:A:149:PRO:HD3	1.87	0.40
1:A:83:GLY:O	1:A:98:PRO:HD3	2.20	0.40
1:B:18:ARG:NH1	5:B:192:HOH:O	2.54	0.40

There are no symmetry-related clashes.

5.3 Torsion angles (i)

5.3.1 Protein backbone (i)

In the following table, the Percentiles column shows the percent Ramachandran outliers of the chain as a percentile score with respect to all X-ray entries followed by that with respect to entries of similar resolution.

The Analysed column shows the number of residues for which the backbone conformation was analysed, and the total number of residues.

Mol	Chain	Chain Analysed Favoured Allowed		Outliers	Perce	\mathbf{ntiles}	
1	A	142/167~(85%)	140 (99%)	2 (1%)	0	100	100
1	В	144/167~(86%)	141 (98%)	3 (2%)	0	100	100
All	All	286/334~(86%)	281 (98%)	5 (2%)	0	100	100

There are no Ramachandran outliers to report.

5.3.2 Protein sidechains (i)

In the following table, the Percentiles column shows the percent sidechain outliers of the chain as a percentile score with respect to all X-ray entries followed by that with respect to entries of similar



resolution.

The Analysed column shows the number of residues for which the sidechain conformation was analysed, and the total number of residues.

Mol	Chain	Analysed Rotameric Outliers		Percentiles		
1	A	121/138 (88%)	118 (98%)	3 (2%)	47 49	
1	В	124/138 (90%)	119 (96%)	5 (4%)	31 29	
All	All	245/276 (89%)	237 (97%)	8 (3%)	38 37	

All (8) residues with a non-rotameric sidechain are listed below:

Mol	Chain	Res	Type
1	A	20	GLU
1	A	57	ARG
1	A	136	ARG
1	В	15	ARG
1	В	25	GLU
1	В	38	ARG
1	В	162	HIS
1	В	163	HIS

Sometimes sidechains can be flipped to improve hydrogen bonding and reduce clashes. All (1) such sidechains are listed below:

Mol	Chain	Res	Type
1	В	135	GLN

5.3.3 RNA (i)

There are no RNA molecules in this entry.

5.4 Non-standard residues in protein, DNA, RNA chains (i)

There are no non-standard protein/DNA/RNA residues in this entry.

5.5 Carbohydrates (i)

There are no monosaccharides in this entry.



5.6 Ligand geometry (i)

Of 5 ligands modelled in this entry, 4 are monoatomic - leaving 1 for Mogul analysis.

In the following table, the Counts columns list the number of bonds (or angles) for which Mogul statistics could be retrieved, the number of bonds (or angles) that are observed in the model and the number of bonds (or angles) that are defined in the Chemical Component Dictionary. The Link column lists molecule types, if any, to which the group is linked. The Z score for a bond length (or angle) is the number of standard deviations the observed value is removed from the expected value. A bond length (or angle) with |Z| > 2 is considered an outlier worth inspection. RMSZ is the root-mean-square of all Z scores of the bond lengths (or angles).

Mol	Mol Type Chair		Chain Res Lin		Bond lengths			Bond angles		
Moi 1y	туре	Chain	nes	Link	Counts	RMSZ	# Z > 2	Counts	RMSZ	# Z > 2
4	GOL	В	166	-	5,5,5	0.31	0	5,5,5	0.28	0

In the following table, the Chirals column lists the number of chiral outliers, the number of chiral centers analysed, the number of these observed in the model and the number defined in the Chemical Component Dictionary. Similar counts are reported in the Torsion and Rings columns. '-' means no outliers of that kind were identified.

Mol	\mathbf{Type}	Chain	Res	Link	Chirals	Torsions	Rings
4	GOL	В	166	-	-	3/4/4/4	-

There are no bond length outliers.

There are no bond angle outliers.

There are no chirality outliers.

All (3) torsion outliers are listed below:

Mol	Chain	Res	Type	Atoms
4	В	166	GOL	O1-C1-C2-C3
4	В	166	GOL	C1-C2-C3-O3
4	В	166	GOL	O1-C1-C2-O2

There are no ring outliers.

1 monomer is involved in 1 short contact:

Mol	Chain	Res	Type	Clashes	Symm-Clashes
4	В	166	GOL	1	0



5.7 Other polymers (i)

There are no such residues in this entry.

5.8 Polymer linkage issues (i)

There are no chain breaks in this entry.



6 Fit of model and data (i)

6.1 Protein, DNA and RNA chains (i)

In the following table, the column labelled '#RSRZ>2' contains the number (and percentage) of RSRZ outliers, followed by percent RSRZ outliers for the chain as percentile scores relative to all X-ray entries and entries of similar resolution. The OWAB column contains the minimum, median, 95^{th} percentile and maximum values of the occupancy-weighted average B-factor per residue. The column labelled 'Q< 0.9' lists the number of (and percentage) of residues with an average occupancy less than 0.9.

Mol	Chain	Analysed	<RSRZ $>$	$\# \mathrm{RSRZ}{>}2$	$OWAB(A^2)$	Q<0.9
1	A	145/167 (86%)	-0.18	2 (1%) 75 74	19, 30, 58, 76	0
1	В	146/167 (87%)	-0.11	4 (2%) 54 53	17, 30, 58, 77	0
All	All	291/334 (87%)	-0.14	6 (2%) 63 62	17, 30, 61, 77	0

All (6) RSRZ outliers are listed below:

Mol	Chain	Res	Type	RSRZ	
1	A	35	SER	3.9	
1	A	6	HIS	3.9	
1	В	26	ALA	3.8	
1	В	144	ARG	3.3	
1	В	163	HIS	3.1	
1	В	161	HIS	2.4	

6.2 Non-standard residues in protein, DNA, RNA chains (i)

There are no non-standard protein/DNA/RNA residues in this entry.

6.3 Carbohydrates (i)

There are no monosaccharides in this entry.

6.4 Ligands (i)

In the following table, the Atoms column lists the number of modelled atoms in the group and the number defined in the chemical component dictionary. The B-factors column lists the minimum, median, 95^{th} percentile and maximum values of B factors of atoms in the group. The column labelled 'Q< 0.9' lists the number of atoms with occupancy less than 0.9.



Mol	Type	Chain	Res	Atoms	RSCC	RSR	$\mathbf{B} ext{-}\mathbf{factors}(\mathbf{\mathring{A}}^2)$	Q<0.9
4	GOL	В	166	6/6	0.87	0.12	42,45,52,59	0
3	K	A	201	1/1	0.94	0.10	36,36,36,36	0
3	K	В	201	1/1	0.95	0.07	38,38,38,38	0
2	ZN	В	200	1/1	1.00	0.07	30,30,30,30	0
2	ZN	A	200	1/1	1.00	0.09	30,30,30,30	0

6.5 Other polymers (i)

There are no such residues in this entry.

