

wwPDB X-ray Structure Validation Summary Report (i)

Jun 27, 2024 – 06:19 PM EDT

PDB ID	:	8TD6
Title	:	Structure of PYCR1 complexed with NADH and 2-(Methylthio)acetic acid
Authors	:	Tanner, J.J.; Meeks, K.R.
Deposited on		
Resolution	:	2.08 Å(reported)

This is a wwPDB X-ray Structure Validation Summary Report for a publicly released PDB entry.

We welcome your comments at validation@mail.wwpdb.org A user guide is available at https://www.wwpdb.org/validation/2017/XrayValidationReportHelp with specific help available everywhere you see the (i) symbol.

The types of validation reports are described at http://www.wwpdb.org/validation/2017/FAQs#types.

The following versions of software and data (see references (1)) were used in the production of this report:

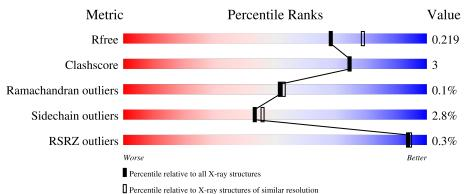
MolProbity	:	4.02b-467
Mogul	:	1.8.5 (274361), CSD as541be (2020)
Xtriage (Phenix)	:	1.13
EDS	:	2.37.1
buster-report	:	1.1.7 (2018)
Percentile statistics	:	20191225.v01 (using entries in the PDB archive December 25th 2019)
Refmac	:	5.8.0158
CCP4	:	7.0.044 (Gargrove)
Ideal geometry (proteins)	:	Engh & Huber (2001)
Ideal geometry (DNA, RNA)	:	Parkinson et al. (1996)
Validation Pipeline (wwPDB-VP)	:	2.37.1

1 Overall quality at a glance (i)

The following experimental techniques were used to determine the structure: $X\text{-}RAY \, DIFFRACTION$

The reported resolution of this entry is 2.08 Å.

Percentile scores (ranging between 0-100) for global validation metrics of the entry are shown in the following graphic. The table shows the number of entries on which the scores are based.



Metric	$\begin{array}{c} \textbf{Whole archive} \\ (\#\textbf{Entries}) \end{array}$	${f Similar\ resolution}\ (\#{ m Entries,\ resolution\ range}({ m \AA}))$
R_{free}	130704	6189(2.10-2.06)
Clashscore	141614	6738 (2.10-2.06)
Ramachandran outliers	138981	6663 (2.10-2.06)
Sidechain outliers	138945	6664 (2.10-2.06)
RSRZ outliers	127900	6057 (2.10-2.06)

The table below summarises the geometric issues observed across the polymeric chains and their fit to the electron density. The red, orange, yellow and green segments of the lower bar indicate the fraction of residues that contain outliers for >=3, 2, 1 and 0 types of geometric quality criteria respectively. A grey segment represents the fraction of residues that are not modelled. The numeric value for each fraction is indicated below the corresponding segment, with a dot representing fractions <=5% The upper red bar (where present) indicates the fraction of residues that have poor fit to the electron density. The numeric value is given above the bar.

Mol	Chain	Length	Quality of chain		
1	А	316	% • 82%	5%	12%
1	В	316	82%	6%	11%
1	С	316	78%	9%	13%
1	D	316	77%	10% •	12%
1	Е	316	78%	7% •	13%



 $\mathbf{2}$

Entry composition (i)

There are 5 unique types of molecules in this entry. The entry contains 10388 atoms, of which 0 are hydrogens and 0 are deuteriums.

In the tables below, the ZeroOcc column contains the number of atoms modelled with zero occupancy, the AltConf column contains the number of residues with at least one atom in alternate conformation and the Trace column contains the number of residues modelled with at most 2 atoms.

Mol	Chain	Residues		At	oms		ZeroOcc	AltConf	Trace	
1	Δ	277	Total	С	Ν	0	\mathbf{S}	0	1	0
	A	211	2001	1260	355	373	13	0	L	0
1	В	281	Total	С	Ν	0	S	0	1	0
	D	201	2035	1285	359	379	12	0	1	U
1	С	275	Total	С	Ν	0	S	0	1	0
	U	210	1941	1219	345	366	11	0	1	0
1	D	279	Total	С	Ν	0	S	0	1	0
		219	1959	1236	347	365	11	0	1	0
1	F	274	Total	С	Ν	0	S	0	1	0
	1 E	274	1936	1218	344	363	11	0		U

• Molecule 1 is a protein called Pyrroline-5-carboxylate reductase 1, mitochondrial.

There are 105 discrepancies between the modelled and reference sequences:

Chain	Residue	Modelled	Actual	Comment	Reference
А	-21	MET	-	initiating methionine	UNP P32322
А	-20	HIS	-	expression tag	UNP P32322
А	-19	HIS	-	expression tag	UNP P32322
А	-18	HIS	-	expression tag	UNP P32322
А	-17	HIS	-	expression tag	UNP P32322
А	-16	HIS	-	expression tag	UNP P32322
А	-15	HIS	-	expression tag	UNP P32322
А	-14	SER	-	expression tag	UNP P32322
А	-13	SER	-	expression tag	UNP P32322
А	-12	GLY	-	expression tag	UNP P32322
А	-11	VAL	-	expression tag	UNP P32322
А	-10	ASP	-	expression tag	UNP P32322
А	-9	LEU	-	expression tag	UNP P32322
А	-8	GLY	-	expression tag	UNP P32322
А	-7	THR	-	expression tag	UNP P32322
А	-6	GLU	-	expression tag	UNP P32322
А	-5	ASN	-	expression tag	UNP P32322
А	-4	LEU	-	expression tag	UNP P32322
А	-3	TYR	-	expression tag	UNP P32322

Continued on next page...



8TD6

$ \begin{array}{c ccccccccccccccccccccccccccccccccccc$	Continued from previous page								
A -1 GLN - expression tag UNP P32322 B -21 MET - initiating methionine UNP P32322 B -20 HIS - expression tag UNP P32322 B -19 HIS - expression tag UNP P32322 B -17 HIS - expression tag UNP P32322 B -16 HIS - expression tag UNP P32322 B -16 HIS - expression tag UNP P32322 B -16 HIS - expression tag UNP P32322 B -14 SER - expression tag UNP P32322 B -11 VAL - expression tag UNP P32322 B -12 GLY - expression tag UNP P32322 B -11 VAL - expression tag UNP P32322 B -10 ASP - expression tag	Chain	Residue	Modelled	Actual	Comment	Reference			
$ \begin{array}{c c c c c c c c c c c c c c c c c c c $				-					
$ \begin{array}{c ccccccccccccccccccccccccccccccccccc$				-	1 0				
$ \begin{array}{c ccccccccccccccccccccccccccccccccccc$				-	-				
$ \begin{array}{c ccccccccccccccccccccccccccccccccccc$				-	• •				
$ \begin{array}{c ccccccccccccccccccccccccccccccccccc$				-					
B-16HIS-expression tagUNP P32322B-15HIS-expression tagUNP P32322B-13SER-expression tagUNP P32322B-13SER-expression tagUNP P32322B-12GLY-expression tagUNP P32322B-11VAL-expression tagUNP P32322B-10ASP-expression tagUNP P32322B-9LEU-expression tagUNP P32322B-9LEU-expression tagUNP P32322B-6GLU-expression tagUNP P32322B-6GLU-expression tagUNP P32322B-5ASN-expression tagUNP P32322B-4LEU-expression tagUNP P32322B-3TYR-expression tagUNP P32322C-21MET-initiating methionineUNP P32322C-21MET-initiating methionineUNP P32322C-18HIS-expression tagUNP P32322C-19HIS-expression tagUNP P32322C-16HIS-expression tagUNP P32322C-16HIS-expression tagUNP P32322C-16HIS-expression tagUNP P32322C-16HIS </td <td></td> <td></td> <td></td> <td>-</td> <td></td> <td></td>				-					
$ \begin{array}{c ccccccccccccccccccccccccccccccccccc$				-					
B-14SER-expression tagUNP P32322B-13SER-expression tagUNP P32322B-12GLY-expression tagUNP P32322B-11VAL-expression tagUNP P32322B-10ASP-expression tagUNP P32322B-9LEU-expression tagUNP P32322B-9CEU-expression tagUNP P32322B-7THR-expression tagUNP P32322B-6GLU-expression tagUNP P32322B-5ASN-expression tagUNP P32322B-4LEU-expression tagUNP P32322B-3TYR-expression tagUNP P32322B-2PHE-expression tagUNP P32322C-21MET-initiating methionineUNP P32322C-10HIS-expression tagUNP P32322C-17HIS-expression tagUNP P32322C-16HIS-expression tagUNP P32322C-16HIS-expression tagUNP P32322C-11VAL-expression tagUNP P32322C-13SER-expression tagUNP P32322C-11VAL-expression tagUNP P32322C-11VAL-				-					
B -13 SER - expression tag UNP P32322 B -12 GLY - expression tag UNP P32322 B -11 VAL - expression tag UNP P32322 B -10 ASP - expression tag UNP P32322 B -9 LEU - expression tag UNP P32322 B -9 LEU - expression tag UNP P32322 B -9 LEU - expression tag UNP P32322 B -7 THR - expression tag UNP P32322 B -5 ASN - expression tag UNP P32322 B -5 ASN - expression tag UNP P32322 B -5 ASN - expression tag UNP P32322 B -3 TYR - expression tag UNP P32322 C -21 MET - initiating methionine UNP				-	• •	UNP P32322			
B-12GLY-expression tagUNP P32322B-11VAL-expression tagUNP P32322B-10ASP-expression tagUNP P32322B-9LEU-expression tagUNP P32322B-9LEU-expression tagUNP P32322B-7THR-expression tagUNP P32322B-6GLY-expression tagUNP P32322B-6GLU-expression tagUNP P32322B-5ASN-expression tagUNP P32322B-4LEU-expression tagUNP P32322B-3TYR-expression tagUNP P32322B-1GLN-expression tagUNP P32322C-21MET-initiating methionineUNP P32322C-20HIS-expression tagUNP P32322C-10HIS-expression tagUNP P32322C-16HIS-expression tagUNP P32322C-13SER-expression tagUNP P32322C-11VAL-expression tagUNP P32322C-11VAL-expression tagUNP P32322C-14SER-expression tagUNP P32322C-11VAL-expression tagUNP P32322C-10ASP-<				-	expression tag				
B-11VAL-expression tagUNP P32322B-10ASP-expression tagUNP P32322B-9LEU-expression tagUNP P32322B-9LEU-expression tagUNP P32322B-7THR-expression tagUNP P32322B-6GLU-expression tagUNP P32322B-6GLU-expression tagUNP P32322B-5ASN-expression tagUNP P32322B-4LEU-expression tagUNP P32322B-3TYR-expression tagUNP P32322B-2PHE-expression tagUNP P32322C-21MET-initiating methionineUNP P32322C-20HIS-expression tagUNP P32322C-19HIS-expression tagUNP P32322C-16HIS-expression tagUNP P32322C-16HIS-expression tagUNP P32322C-16HS-expression tagUNP P32322C-11VAL-expression tagUNP P32322C-12GLY-expression tagUNP P32322C-10ASP-expression tagUNP P32322C-10ASP-expression tagUNP P32322C-7THR- <td></td> <td></td> <td></td> <td>-</td> <td>expression tag</td> <td>UNP P32322</td>				-	expression tag	UNP P32322			
B-10ASP-expression tagUNP P32322B-9LEU-expression tagUNP P32322B-8GLY-expression tagUNP P32322B-7THR-expression tagUNP P32322B-6GLU-expression tagUNP P32322B-6GLU-expression tagUNP P32322B-5ASN-expression tagUNP P32322B-4LEU-expression tagUNP P32322B-3TYR-expression tagUNP P32322B-2PHE-expression tagUNP P32322B-1GLN-expression tagUNP P32322C-21MET-initiating methionineUNP P32322C-20HIS-expression tagUNP P32322C-19HIS-expression tagUNP P32322C-10HIS-expression tagUNP P32322C-16HIS-expression tagUNP P32322C-16HIS-expression tagUNP P32322C-16HIS-expression tagUNP P32322C-16HIS-expression tagUNP P32322C-16HIS-expression tagUNP P32322C-16HIS-expression tagUNP P32322C-16HIS- </td <td>В</td> <td>-12</td> <td>GLY</td> <td>-</td> <td>expression tag</td> <td>UNP P32322</td>	В	-12	GLY	-	expression tag	UNP P32322			
B-9LEU-expression tagUNP P32322B-8GLY-expression tagUNP P32322B-7THR-expression tagUNP P32322B-6GLU-expression tagUNP P32322B-5ASN-expression tagUNP P32322B-4LEU-expression tagUNP P32322B-3TYR-expression tagUNP P32322B-3TYR-expression tagUNP P32322B-2PHE-expression tagUNP P32322B-1GLN-expression tagUNP P32322C-21MET-initiating methionineUNP P32322C-20HIS-expression tagUNP P32322C-19HIS-expression tagUNP P32322C-16HIS-expression tagUNP P32322C-17HIS-expression tagUNP P32322C-16HIS-expression tagUNP P32322C-16HIS-expression tagUNP P32322C-11VAL-expression tagUNP P32322C-13SER-expression tagUNP P32322C-11VAL-expression tagUNP P32322C-11VAL-expression tagUNP P32322C-10ASP- </td <td>В</td> <td>-11</td> <td></td> <td>-</td> <td>expression tag</td> <td>UNP P32322</td>	В	-11		-	expression tag	UNP P32322			
B-8GLY-expression tagUNP P32322B-7THR-expression tagUNP P32322B-6GLU-expression tagUNP P32322B-5ASN-expression tagUNP P32322B-4LEU-expression tagUNP P32322B-3TYR-expression tagUNP P32322B-2PHE-expression tagUNP P32322B-1GLN-expression tagUNP P32322C-21MET-initiating methionineUNP P32322C-20HIS-expression tagUNP P32322C-19HIS-expression tagUNP P32322C-18HIS-expression tagUNP P32322C-16HIS-expression tagUNP P32322C-16HIS-expression tagUNP P32322C-11VAL-expression tagUNP P32322C-12GLY-expression tagUNP P32322C-10ASP-expression tagUNP P32322C-7THR-expression tagUNP P32322C-6GLY-expression tagUNP P32322C-7THR-expression tagUNP P32322C-7THR-expression tagUNP P32322C-7THR-		-10		-	expression tag	UNP P32322			
B -7 THR $-$ expression tagUNP P32322B -6 GLU $-$ expression tagUNP P32322B -5 ASN $-$ expression tagUNP P32322B -4 LEU $-$ expression tagUNP P32322B -3 TYR $-$ expression tagUNP P32322B -3 TYR $-$ expression tagUNP P32322B -2 PHE $-$ expression tagUNP P32322C -21 MET $-$ initiating methionineUNP P32322C -20 HIS $-$ expression tagUNP P32322C -19 HIS $-$ expression tagUNP P32322C -19 HIS $-$ expression tagUNP P32322C -16 HIS $-$ expression tagUNP P32322C -14 SER $-$ expression tagUNP P32322C -14 SER $-$ expression tagUNP P32322C -11 VAL $-$ expression tagUNP P32322C -10 ASP $-$ expression tagUNP P32322C -3 GLY $-$ expression tagUNP P32322C -6 GLY $-$ exp	В	-9		-	expression tag	UNP P32322			
B-6GLU-expression tagUNP P32322B-5ASN-expression tagUNP P32322B-4LEU-expression tagUNP P32322B-3TYR-expression tagUNP P32322B-2PHE-expression tagUNP P32322B-1GLN-expression tagUNP P32322C-21MET-initiating methionineUNP P32322C-20HIS-expression tagUNP P32322C-19HIS-expression tagUNP P32322C-18HIS-expression tagUNP P32322C-16HIS-expression tagUNP P32322C-16HIS-expression tagUNP P32322C-13SER-expression tagUNP P32322C-11VAL-expression tagUNP P32322C-10ASP-expression tagUNP P32322C-7THR-expression tagUNP P32322C-6GLY-expression tagUNP P32322C-7THR-expression tagUNP P32322C-7THR-expression tagUNP P32322C-7THR-expression tagUNP P32322C-7THR-expression tagUNP P32322C-6GLU-	В		GLY	-	expression tag	UNP P32322			
B-5ASN-expression tagUNP P32322B-4LEU-expression tagUNP P32322B-3TYR-expression tagUNP P32322B-2PHE-expression tagUNP P32322B-1GLN-expression tagUNP P32322C-21MET-initiating methionineUNP P32322C-20HIS-expression tagUNP P32322C-19HIS-expression tagUNP P32322C-18HIS-expression tagUNP P32322C-16HIS-expression tagUNP P32322C-16HIS-expression tagUNP P32322C-16HIS-expression tagUNP P32322C-16HIS-expression tagUNP P32322C-16HIS-expression tagUNP P32322C-13SER-expression tagUNP P32322C-14SER-expression tagUNP P32322C-11VAL-expression tagUNP P32322C-11VAL-expression tagUNP P32322C-17HIR-expression tagUNP P32322C-17HIS-expression tagUNP P32322C-14SER-expression tagUNP P32322C-17KIL <t< td=""><td>В</td><td>-7</td><td></td><td>-</td><td>expression tag</td><td>UNP P32322</td></t<>	В	-7		-	expression tag	UNP P32322			
B -4 LEU $-$ expression tagUNP P32322B -3 TYR $-$ expression tagUNP P32322B -2 PHE $-$ expression tagUNP P32322B -1 GLN $-$ expression tagUNP P32322C -21 MET $-$ initiating methionineUNP P32322C -20 HIS $-$ expression tagUNP P32322C -20 HIS $-$ expression tagUNP P32322C -19 HIS $-$ expression tagUNP P32322C -19 HIS $-$ expression tagUNP P32322C -16 HIS $-$ expression tagUNP P32322C -11 SER $-$ expression tagUNP P32322C -11 VAL $-$ expression tagUNP P32322C -11 VAL $-$ expression tagUNP P32322C -10 ASP $-$ expression tagUNP P32322C -7 THR $-$ expression tagUNP P32322C -7 THR $-$	В	-6	GLU	-	expression tag	UNP P32322			
B -3 TYR $-$ expression tagUNP P32322B -2 PHE $-$ expression tagUNP P32322B -1 GLN $-$ expression tagUNP P32322C -21 MET $-$ initiating methionineUNP P32322C -20 HIS $-$ expression tagUNP P32322C -20 HIS $-$ expression tagUNP P32322C -19 HIS $-$ expression tagUNP P32322C -19 HIS $-$ expression tagUNP P32322C -16 HIS $-$ expression tagUNP P32322C -14 SER $-$ expression tagUNP P32322C -14 SER $-$ expression tagUNP P32322C -14 SER $-$ expression tagUNP P32322C -12 GLY $-$ expression tagUNP P32322C -10 ASP $-$ expression tagUNP P32322C -29 LEU $-$ <	В	-5	ASN	-	expression tag	UNP P32322			
B -2 PHE $-$ expression tagUNP P32322B -1 GLN $-$ expression tagUNP P32322C -21 MET $-$ initiating methionineUNP P32322C -20 HIS $-$ expression tagUNP P32322C -19 HIS $-$ expression tagUNP P32322C -19 HIS $-$ expression tagUNP P32322C -18 HIS $-$ expression tagUNP P32322C -16 HIS $-$ expression tagUNP P32322C -14 SER $-$ expression tagUNP P32322C -13 SER $-$ expression tagUNP P32322C -11 VAL $-$ expression tagUNP P32322C -11 VAL $-$ expression tagUNP P32322C -9 LEU $-$ expression tagUNP P32322C -7 THR $-$ expression tagUNP P32322C -6 GLU $-$ expression tagUNP P32322C -6 GLU $-$ expression tagUNP P32322C -5 ASN $-$ expression tagUNP P32322C -6 GLU $-$ ex	В	-4	LEU	-	expression tag	UNP P32322			
B-1GLN-expression tagUNP P32322C-21MET-initiating methionineUNP P32322C-20HIS-expression tagUNP P32322C-19HIS-expression tagUNP P32322C-18HIS-expression tagUNP P32322C-16HIS-expression tagUNP P32322C-16HIS-expression tagUNP P32322C-16HIS-expression tagUNP P32322C-13SER-expression tagUNP P32322C-13SER-expression tagUNP P32322C-11VAL-expression tagUNP P32322C-10ASP-expression tagUNP P32322C-7THR-expression tagUNP P32322C-6GLU-expression tagUNP P32322C-7THR-expression tagUNP P32322C-7THR-expression tagUNP P32322C-7THR-expression tagUNP P32322C-7THR-expression tagUNP P32322C-7THR-expression tagUNP P32322C-6GLU-expression tagUNP P32322C-5ASN-expression tagUNP P32322C-4LEU- <td>В</td> <td></td> <td>TYR</td> <td>-</td> <td>expression tag</td> <td>UNP P32322</td>	В		TYR	-	expression tag	UNP P32322			
C-21MET-initiating methionineUNP P32322C-20HIS-expression tagUNP P32322C-19HIS-expression tagUNP P32322C-18HIS-expression tagUNP P32322C-18HIS-expression tagUNP P32322C-16HIS-expression tagUNP P32322C-16HIS-expression tagUNP P32322C-16HIS-expression tagUNP P32322C-13SER-expression tagUNP P32322C-13SER-expression tagUNP P32322C-11VAL-expression tagUNP P32322C-10ASP-expression tagUNP P32322C-9LEU-expression tagUNP P32322C-7THR-expression tagUNP P32322C-7KBR-expression tagUNP P32322C-4LEU-expression tagUNP P32322C-6GLU-expression tagUNP P32322C-7THR-expression tagUNP P32322C-6GLU-expression tagUNP P32322C-6GLU-expression tagUNP P32322C-5ASN-expression tagUNP P32322C-4LEU- </td <td>В</td> <td>-2</td> <td>PHE</td> <td>-</td> <td>expression tag</td> <td>UNP P32322</td>	В	-2	PHE	-	expression tag	UNP P32322			
C-20HIS-expression tagUNP P32322C-19HIS-expression tagUNP P32322C-18HIS-expression tagUNP P32322C-17HIS-expression tagUNP P32322C-16HIS-expression tagUNP P32322C-15HIS-expression tagUNP P32322C-14SER-expression tagUNP P32322C-13SER-expression tagUNP P32322C-11VAL-expression tagUNP P32322C-10ASP-expression tagUNP P32322C-9LEU-expression tagUNP P32322C-7THR-expression tagUNP P32322C-7LEU-expression tagUNP P32322C-7HR-expression tagUNP P32322C-7HLEU-expression tagUNP P32322C-7HLEU-expression tagUNP P32322C-7HLEU-expression tagUNP P32322C-7HLEU-expression tagUNP P32322C-6GLU-expression tagUNP P32322C-6GLU-expression tagUNP P32322C-6GLU-expression tagUNP P32322C-6GLU- <td< td=""><td></td><td>-1</td><td>GLN</td><td>-</td><td>expression tag</td><td>UNP P32322</td></td<>		-1	GLN	-	expression tag	UNP P32322			
C-19HIS-expression tagUNP P32322C-18HIS-expression tagUNP P32322C-17HIS-expression tagUNP P32322C-16HIS-expression tagUNP P32322C-16HIS-expression tagUNP P32322C-15HIS-expression tagUNP P32322C-14SER-expression tagUNP P32322C-13SER-expression tagUNP P32322C-12GLY-expression tagUNP P32322C-10ASP-expression tagUNP P32322C-9LEU-expression tagUNP P32322C-7THR-expression tagUNP P32322C-6GLY-expression tagUNP P32322C-7THR-expression tagUNP P32322C-7THR-expression tagUNP P32322C-6GLU-expression tagUNP P32322C-6GLU-expression tagUNP P32322C-14LEU-expression tagUNP P32322C-4LEU-expression tagUNP P32322		-21	MET	-	initiating methionine	UNP P32322			
C-18HIS-expression tagUNP P32322C-17HIS-expression tagUNP P32322C-16HIS-expression tagUNP P32322C-15HIS-expression tagUNP P32322C-14SER-expression tagUNP P32322C-13SER-expression tagUNP P32322C-13SER-expression tagUNP P32322C-11VAL-expression tagUNP P32322C-10ASP-expression tagUNP P32322C-9LEU-expression tagUNP P32322C-7THR-expression tagUNP P32322C-7ASP-expression tagUNP P32322C-4LEU-expression tagUNP P32322C-6GLU-expression tagUNP P32322C-7THR-expression tagUNP P32322C-6GLU-expression tagUNP P32322C-6GLU-expression tagUNP P32322C-5ASN-expression tagUNP P32322C-4LEU-expression tagUNP P32322	С	-20	HIS	-	expression tag	UNP P32322			
C-17HIS-expression tagUNP P32322C-16HIS-expression tagUNP P32322C-15HIS-expression tagUNP P32322C-14SER-expression tagUNP P32322C-13SER-expression tagUNP P32322C-12GLY-expression tagUNP P32322C-11VAL-expression tagUNP P32322C-10ASP-expression tagUNP P32322C-9LEU-expression tagUNP P32322C-8GLY-expression tagUNP P32322C-6GLU-expression tagUNP P32322C-7THR-expression tagUNP P32322C-6GLU-expression tagUNP P32322C-4LEU-expression tagUNP P32322C-4LEU-expression tagUNP P32322		-19	HIS	-	expression tag	UNP P32322			
C-16HIS-expression tagUNP P32322C-15HIS-expression tagUNP P32322C-14SER-expression tagUNP P32322C-13SER-expression tagUNP P32322C-12GLY-expression tagUNP P32322C-11VAL-expression tagUNP P32322C-10ASP-expression tagUNP P32322C-9LEU-expression tagUNP P32322C-8GLY-expression tagUNP P32322C-7THR-expression tagUNP P32322C-6GLU-expression tagUNP P32322C-4LEU-expression tagUNP P32322C-4LEU-expression tagUNP P32322C-4LEU-expression tagUNP P32322	С	-18	HIS	-	expression tag	UNP P32322			
C -15 HIS $-$ expression tagUNP P32322C -14 SER $-$ expression tagUNP P32322C -13 SER $-$ expression tagUNP P32322C -12 GLY $-$ expression tagUNP P32322C -11 VAL $-$ expression tagUNP P32322C -11 VAL $-$ expression tagUNP P32322C -10 ASP $-$ expression tagUNP P32322C -9 LEU $-$ expression tagUNP P32322C -8 GLY $-$ expression tagUNP P32322C -7 THR $-$ expression tagUNP P32322C -6 GLU $-$ expression tagUNP P32322C -5 ASN $-$ expression tagUNP P32322C -4 LEU $-$ expression tagUNP P32322		-17		-		UNP P32322			
C-14SER-expression tagUNP P32322C-13SER-expression tagUNP P32322C-12GLY-expression tagUNP P32322C-11VAL-expression tagUNP P32322C-10ASP-expression tagUNP P32322C-9LEU-expression tagUNP P32322C-8GLY-expression tagUNP P32322C-7THR-expression tagUNP P32322C-6GLU-expression tagUNP P32322C-6GLU-expression tagUNP P32322C-4LEU-expression tagUNP P32322C-4LEU-expression tagUNP P32322	С	-16	HIS	-	expression tag	UNP P32322			
C-13SER-expression tagUNP P32322C-12GLY-expression tagUNP P32322C-11VAL-expression tagUNP P32322C-10ASP-expression tagUNP P32322C-9LEU-expression tagUNP P32322C-9LEU-expression tagUNP P32322C-8GLY-expression tagUNP P32322C-7THR-expression tagUNP P32322C-6GLU-expression tagUNP P32322C-5ASN-expression tagUNP P32322C-4LEU-expression tagUNP P32322	С	-15	HIS	-	expression tag	UNP P32322			
C-12GLY-expression tagUNP P32322C-11VAL-expression tagUNP P32322C-10ASP-expression tagUNP P32322C-9LEU-expression tagUNP P32322C-8GLY-expression tagUNP P32322C-7THR-expression tagUNP P32322C-6GLU-expression tagUNP P32322C-6GLU-expression tagUNP P32322C-4LEU-expression tagUNP P32322C-4LEU-expression tagUNP P32322	С	-14	SER	-	expression tag	UNP P32322			
C-11VAL-expression tagUNP P32322C-10ASP-expression tagUNP P32322C-9LEU-expression tagUNP P32322C-8GLY-expression tagUNP P32322C-7THR-expression tagUNP P32322C-6GLU-expression tagUNP P32322C-6GLU-expression tagUNP P32322C-4LEU-expression tagUNP P32322	С	-13	SER	-	expression tag	UNP P32322			
C-10ASP-expression tagUNP P32322C-9LEU-expression tagUNP P32322C-8GLY-expression tagUNP P32322C-7THR-expression tagUNP P32322C-6GLU-expression tagUNP P32322C-5ASN-expression tagUNP P32322C-4LEU-expression tagUNP P32322	С	-12	GLY	-	expression tag	UNP P32322			
C-9LEU-expression tagUNP P32322C-8GLY-expression tagUNP P32322C-7THR-expression tagUNP P32322C-6GLU-expression tagUNP P32322C-5ASN-expression tagUNP P32322C-4LEU-expression tagUNP P32322	С	-11	VAL	-	expression tag	UNP P32322			
C-8GLY-expression tagUNP P32322C-7THR-expression tagUNP P32322C-6GLU-expression tagUNP P32322C-5ASN-expression tagUNP P32322C-4LEU-expression tagUNP P32322	С	-10	ASP	-	expression tag	UNP P32322			
C-7THR-expression tagUNP P32322C-6GLU-expression tagUNP P32322C-5ASN-expression tagUNP P32322C-4LEU-expression tagUNP P32322	С	-9	LEU	-	expression tag	UNP P32322			
C-6GLU-expression tagUNP P32322C-5ASN-expression tagUNP P32322C-4LEU-expression tagUNP P32322	С	-8	GLY	-	expression tag	UNP P32322			
C-5ASN-expression tagUNP P32322C-4LEU-expression tagUNP P32322	С	-7	THR	-	expression tag	UNP P32322			
C -4 LEU - expression tag UNP P32322	С	-6	GLU	-	expression tag	UNP P32322			
	С	-5	ASN	-	expression tag	UNP P32322			
	С	-4	LEU	-	expression tag	UNP P32322			
C -3 TYR - expression tag UNP P32322	С	-3	TYR	-	expression tag	UNP P32322			

Continued from previous page...

Continued on next page...



Chain	Residue	Modelled	Actual	Comment	Reference
С	-2	PHE	-	expression tag	UNP P32322
С	-1	GLN	-	expression tag	UNP P32322
D	-21	MET	-	initiating methionine	UNP P32322
D	-20	HIS	-	expression tag	UNP P32322
D	-19	HIS	_	expression tag	UNP P32322
D	-18	HIS	-	expression tag	UNP P32322
D	-17	HIS	-	expression tag	UNP P32322
D	-16	HIS	-	expression tag	UNP P32322
D	-15	HIS	-	expression tag	UNP P32322
D	-14	SER	-	expression tag	UNP P32322
D	-13	SER	-	expression tag	UNP P32322
D	-12	GLY	-	expression tag	UNP P32322
D	-11	VAL	-	expression tag	UNP P32322
D	-10	ASP	-	expression tag	UNP P32322
D	-9	LEU	-	expression tag	UNP P32322
D	-8	GLY	-	expression tag	UNP P32322
D	-7	THR	-	expression tag	UNP P32322
D	-6	GLU	-	expression tag	UNP P32322
D	-5	ASN	-	expression tag	UNP P32322
D	-4	LEU	-	expression tag	UNP P32322
D	-3	TYR	-	expression tag	UNP P32322
D	-2	PHE	-	expression tag	UNP P32322
D	-1	GLN	-	expression tag	UNP P32322
Ε	-21	MET	-	initiating methionine	UNP P32322
Ε	-20	HIS	-	expression tag	UNP P32322
Е	-19	HIS	-	expression tag	UNP P32322
Ε	-18	HIS	-	expression tag	UNP P32322
Е	-17	HIS	-	expression tag	UNP P32322
Е	-16	HIS	-	expression tag	UNP P32322
Е	-15	HIS	-	expression tag	UNP P32322
Ε	-14	SER	-	expression tag	UNP P32322
Е	-13	SER	-	expression tag	UNP P32322
Ε	-12	GLY	-	expression tag	UNP P32322
Е	-11	VAL	-	expression tag	UNP P32322
Ε	-10	ASP	-	expression tag	UNP P32322
Ε	-9	LEU	-	expression tag	UNP P32322
Е	-8	GLY	-	expression tag	UNP P32322
Е	-7	THR	-	expression tag	UNP P32322

Continued from previous page...

Continued on next page...

UNP P32322

UNP P32322

UNP P32322

UNP P32322



expression tag

expression tag

expression tag

expression tag

GLU

ASN

LEU

TYR

-

_

-

-

-6

-5

-4

-3

Е

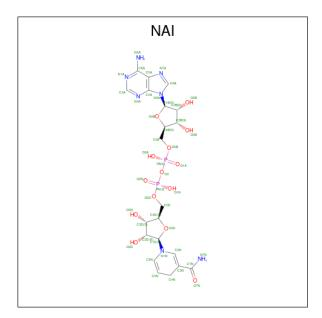
Е

Е

Continued from previous page...

Chain	Residue	Modelled	Actual	Comment	Reference
Е	-2	PHE	-	expression tag	UNP P32322
Е	-1	GLN	-	expression tag	UNP P32322

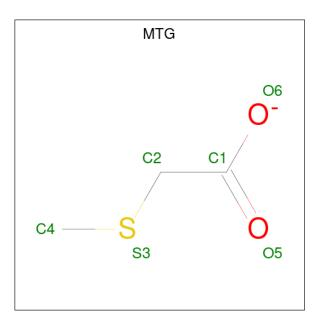
• Molecule 2 is 1,4-DIHYDRONICOTINAMIDE ADENINE DINUCLEOTIDE (three-letter code: NAI) (formula: $C_{21}H_{29}N_7O_{14}P_2$) (labeled as "Ligand of Interest" by depositor).



Mol	Chain	Residues	Atoms					ZeroOcc	AltConf
2	٨	1	Total	С	Ν	0	Р	0	0
	А	L	44	21	7	14	2	0	0
2	В	1	Total	С	Ν	Ο	Р	0	0
	D	L	44	21	7	14	2	0	0
2	С	1	Total	С	Ν	Ο	Р	0	0
	U	1	44	21	7	14	2	0	
2	Л	1	Total	С	Ν	Ο	Р	0	0
	D	L	44	21	7	14	2	0	0
2	Е	1	Total	С	Ν	Ο	Р	0	0
	Ľ	L	44	21	7	14	2	U	0

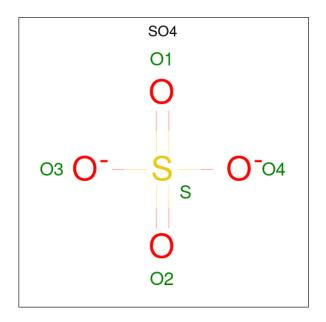
• Molecule 3 is [METHYLTHIO]ACETATE (three-letter code: MTG) (formula: $C_3H_5O_2S$) (labeled as "Ligand of Interest" by depositor).





Mol	Chain	Residues	Atoms	ZeroOcc	AltConf
3	А	1	$\begin{array}{cccc} \text{Total} & \text{C} & \text{O} & \text{S} \\ 6 & 3 & 2 & 1 \end{array}$	0	0
3	В	1	$\begin{array}{cccc} \text{Total} & \text{C} & \text{O} & \text{S} \\ 6 & 3 & 2 & 1 \end{array}$	0	0
3	С	1	$\begin{array}{cccc} \text{Total} & \text{C} & \text{O} & \text{S} \\ 6 & 3 & 2 & 1 \end{array}$	0	0
3	D	1	$\begin{array}{cccc} \text{Total} & \text{C} & \text{O} & \text{S} \\ 6 & 3 & 2 & 1 \end{array}$	0	0

• Molecule 4 is SULFATE ION (three-letter code: SO4) (formula: O_4S).





Mol	Chain	Residues	Atoms			ZeroOcc	AltConf
4	Е	1	Total 5	0 4	S 1	0	0

• Molecule 5 is water.

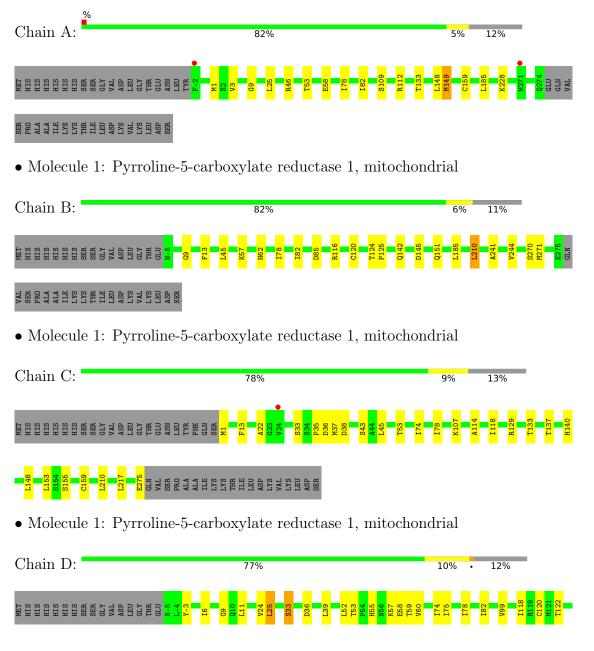
Mol	Chain	Residues	Atoms	ZeroOcc	AltConf
5	А	74	Total O 74 74	0	0
5	В	61	Total O 61 61	0	0
5	С	39	Total O 39 39	0	0
5	D	40	Total O 40 40	0	0
5	Е	53	$\begin{array}{cc} \text{Total} & \text{O} \\ 53 & 53 \end{array}$	0	0



3 Residue-property plots (i)

These plots are drawn for all protein, RNA, DNA and oligosaccharide chains in the entry. The first graphic for a chain summarises the proportions of the various outlier classes displayed in the second graphic. The second graphic shows the sequence view annotated by issues in geometry and electron density. Residues are color-coded according to the number of geometric quality criteria for which they contain at least one outlier: green = 0, yellow = 1, orange = 2 and red = 3 or more. A red dot above a residue indicates a poor fit to the electron density (RSRZ > 2). Stretches of 2 or more consecutive residues without any outlier are shown as a green connector. Residues present in the sample, but not in the model, are shown in grey.

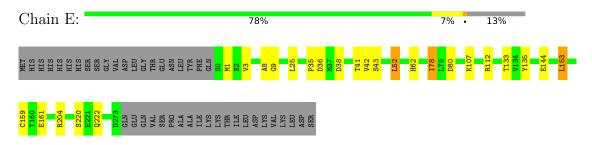
• Molecule 1: Pyrroline-5-carboxylate reductase 1, mitochondrial





1133 1133 0145 0145 0145 0145 0145 0145 0145 0145 0145 0146 0145 0146 0145 0146 0146 0149 0172 0190 0190 0190 0190 0190 0110 0190 01273 0273 0213 0213 0214 0214 0213 0213 0214 0214 0213 0213 0214 0215 0214 0214 0214 0214 0214 0214<

• Molecule 1: Pyrroline-5-carboxylate reductase 1, mitochondrial





4 Data and refinement statistics (i)

Property	Value	Source
Space group	C 1 2 1	Depositor
Cell constants	110.58Å 178.92Å 87.91Å	Depositor
a, b, c, α , β , γ	90.00° 106.72° 90.00°	Depositor
Resolution (Å)	71.26 - 2.08	Depositor
Resolution (A)	91.14 - 2.08	EDS
% Data completeness	96.8 (71.26-2.08)	Depositor
(in resolution range)	96.8 (91.14-2.08)	EDS
R _{merge}	0.11	Depositor
R _{sym}	(Not available)	Depositor
$< I/\sigma(I) > 1$	$1.63 (at 2.08 \text{\AA})$	Xtriage
Refinement program	PHENIX (1.20.1_4487)	Depositor
D D.	0.187 , 0.222	Depositor
R, R_{free}	0.185 , 0.219	DCC
R_{free} test set	4628 reflections $(4.89%)$	wwPDB-VP
Wilson B-factor $(Å^2)$	42.2	Xtriage
Anisotropy	0.116	Xtriage
Bulk solvent $k_{sol}(e/Å^3), B_{sol}(Å^2)$	0.31,45.2	EDS
L-test for twinning ²	$ < L >=0.52, < L^2>=0.35$	Xtriage
Estimated twinning fraction	No twinning to report.	Xtriage
F_o, F_c correlation	0.96	EDS
Total number of atoms	10388	wwPDB-VP
Average B, all atoms $(Å^2)$	52.0	wwPDB-VP

Xtriage's analysis on translational NCS is as follows: The largest off-origin peak in the Patterson function is 4.51% of the height of the origin peak. No significant pseudotranslation is detected.

²Theoretical values of $\langle |L| \rangle$, $\langle L^2 \rangle$ for acentric reflections are 0.5, 0.333 respectively for untwinned datasets, and 0.375, 0.2 for perfectly twinned datasets.



¹Intensities estimated from amplitudes.

5 Model quality (i)

5.1 Standard geometry (i)

Bond lengths and bond angles in the following residue types are not validated in this section: NAI, SO4, MTG

The Z score for a bond length (or angle) is the number of standard deviations the observed value is removed from the expected value. A bond length (or angle) with |Z| > 5 is considered an outlier worth inspection. RMSZ is the root-mean-square of all Z scores of the bond lengths (or angles).

Mol	Chain	Bond	lengths	Bond angles	
	Unam	RMSZ	# Z > 5	RMSZ	# Z > 5
1	А	0.44	0/2035	0.62	0/2761
1	В	0.41	0/2071	0.60	0/2812
1	С	0.37	0/1973	0.59	0/2685
1	D	0.38	0/1992	0.58	0/2714
1	Е	0.40	0/1969	0.60	0/2681
All	All	0.40	0/10040	0.60	0/13653

There are no bond length outliers.

There are no bond angle outliers.

There are no chirality outliers.

There are no planarity outliers.

5.2 Too-close contacts (i)

In the following table, the Non-H and H(model) columns list the number of non-hydrogen atoms and hydrogen atoms in the chain respectively. The H(added) column lists the number of hydrogen atoms added and optimized by MolProbity. The Clashes column lists the number of clashes within the asymmetric unit, whereas Symm-Clashes lists symmetry-related clashes.

Mol	Chain	Non-H	H(model)	H(added)	Clashes	Symm-Clashes
1	А	2001	0	2020	9	0
1	В	2035	0	2041	9	0
1	С	1941	0	1919	13	0
1	D	1959	0	1928	19	0
1	Е	1936	0	1913	16	0
2	А	44	0	27	1	0
2	В	44	0	26	2	0
2	С	44	0	27	0	0

Continued on next page...



Mol	Chain	Non-H	H(model)	H(added)	Clashes	Symm-Clashes
2	D	44	0	27	1	0
2	Ε	44	0	27	5	0
3	А	6	0	5	0	0
3	В	6	0	5	0	0
3	С	6	0	5	0	0
3	D	6	0	5	0	0
4	Е	5	0	0	0	0
5	А	74	0	0	0	0
5	В	61	0	0	0	0
5	С	39	0	0	0	0
5	D	40	0	0	0	0
5	Ε	53	0	0	0	0
All	All	10388	0	9975	64	0

Continued from previous page...

The all-atom clashscore is defined as the number of clashes found per 1000 atoms (including hydrogen atoms). The all-atom clashscore for this structure is 3.

The worst 5 of 64 close contacts within the same asymmetric unit are listed below, sorted by their clash magnitude.

Atom-1	Atom-2	Interatomic distance (Å)	Clash overlap (Å)
1:D:24:VAL:HG23	1:D:25:LEU:HD12	1.66	0.78
1:D:55:HIS:HB2	1:D:58:GLU:HG3	1.73	0.69
1:D:33:SER:HG	1:D:59:THR:HG1	1.42	0.67
1:E:144:GLU:OE1	1:E:144:GLU:N	2.32	0.62
1:D:118:ILE:HD13	1:D:149:MET:HG3	1.82	0.61

There are no symmetry-related clashes.

5.3 Torsion angles (i)

5.3.1 Protein backbone (i)

In the following table, the Percentiles column shows the percent Ramachandran outliers of the chain as a percentile score with respect to all X-ray entries followed by that with respect to entries of similar resolution.

The Analysed column shows the number of residues for which the backbone conformation was analysed, and the total number of residues.



Mol	Chain	Analysed	Favoured	Allowed	Outliers	Perce	ntiles
1	А	276/316~(87%)	268~(97%)	8~(3%)	0	100	100
1	В	280/316~(89%)	274 (98%)	6~(2%)	0	100	100
1	\mathbf{C}	274/316~(87%)	265~(97%)	7 (3%)	2(1%)	22	17
1	D	278/316~(88%)	268 (96%)	10 (4%)	0	100	100
1	Ε	273/316~(86%)	264 (97%)	9~(3%)	0	100	100
All	All	1381/1580~(87%)	1339~(97%)	40 (3%)	2(0%)	51	53

All (2) Ramachandran outliers are listed below:

Mol	Chain	Res	Type
1	С	37	MET
1	С	35	PRO

5.3.2 Protein sidechains (i)

In the following table, the Percentiles column shows the percent sidechain outliers of the chain as a percentile score with respect to all X-ray entries followed by that with respect to entries of similar resolution.

The Analysed column shows the number of residues for which the sidechain conformation was analysed, and the total number of residues.

Mol	Chain	Analysed	Rotameric	Outliers	Percentiles
1	А	205/251~(82%)	202~(98%)	3~(2%)	65 69
1	В	207/251~(82%)	200~(97%)	7 (3%)	37 37
1	С	192/251~(76%)	188 (98%)	4 (2%)	53 57
1	D	190/251~(76%)	184~(97%)	6 (3%)	39 40
1	Ε	191/251~(76%)	184~(96%)	7 (4%)	34 34
All	All	985/1255~(78%)	958~(97%)	27~(3%)	43 47

5 of 27 residues with a non-rotameric sidechain are listed below:

Mol	Chain	Res	Type
1	D	25	LEU
1	D	53	THR
1	Е	78	ILE
1	D	52	LEU
1	D	120	CYS



Sometimes sidechains can be flipped to improve hydrogen bonding and reduce clashes. There are no such sidechains identified.

5.3.3 RNA (i)

There are no RNA molecules in this entry.

5.4 Non-standard residues in protein, DNA, RNA chains (i)

There are no non-standard protein/DNA/RNA residues in this entry.

5.5 Carbohydrates (i)

There are no monosaccharides in this entry.

5.6 Ligand geometry (i)

10 ligands are modelled in this entry.

In the following table, the Counts columns list the number of bonds (or angles) for which Mogul statistics could be retrieved, the number of bonds (or angles) that are observed in the model and the number of bonds (or angles) that are defined in the Chemical Component Dictionary. The Link column lists molecule types, if any, to which the group is linked. The Z score for a bond length (or angle) is the number of standard deviations the observed value is removed from the expected value. A bond length (or angle) with |Z| > 2 is considered an outlier worth inspection. RMSZ is the root-mean-square of all Z scores of the bond lengths (or angles).

Mol	Type	Chain	Res	Link	Bo	ond leng	ths	B	ond ang	gles
IVIOI		nes	LIIIK	Counts	RMSZ	# Z > 2	Counts	RMSZ	# Z >2	
2	NAI	Е	401	-	42,48,48	1.45	8 (19%)	47,73,73	1.70	10 (21%)
4	SO4	Е	402	-	4,4,4	0.15	0	6,6,6	0.45	0
2	NAI	В	401	-	42,48,48	1.53	9 (21%)	47,73,73	1.74	12 (25%)
3	MTG	В	402	-	5,5,5	1.11	0	4,5,5	1.97	2 (50%)
3	MTG	D	402	-	5,5,5	0.67	0	4,5,5	1.78	2 (50%)
3	MTG	А	402	-	5,5,5	1.31	1 (20%)	4,5,5	1.95	2 (50%)
2	NAI	D	401	-	42,48,48	1.43	6 (14%)	47,73,73	1.57	10 (21%)
2	NAI	А	401	-	42,48,48	1.40	7 (16%)	47,73,73	1.71	10 (21%)
3	MTG	С	402	-	5,5,5	1.28	1 (20%)	4,5,5	1.93	1 (25%)
2	NAI	С	401	-	42,48,48	1.46	6 (14%)	47,73,73	1.72	9 (19%)

In the following table, the Chirals column lists the number of chiral outliers, the number of chiral



centers analysed, the number of these observed in the model and the number defined in the Chemical Component Dictionary. Similar counts are reported in the Torsion and Rings columns. '-' means no outliers of that kind were identified.

Mol	Type	Chain	Res	Link	Chirals	Torsions	Rings
2	NAI	Е	401	-	-	11/25/72/72	0/5/5/5
2	NAI	В	401	-	-	8/25/72/72	0/5/5/5
3	MTG	В	402	-	-	0/3/3/3	-
3	MTG	D	402	-	-	3/3/3/3	-
3	MTG	А	402	-	-	1/3/3/3	-
2	NAI	D	401	-	-	4/25/72/72	0/5/5/5
2	NAI	А	401	-	-	7/25/72/72	0/5/5/5
3	MTG	С	402	-	-	1/3/3/3	-
2	NAI	С	401	-	-	7/25/72/72	0/5/5/5

The worst 5 of 38 bond length outliers are listed below:

Mol	Chain	Res	Type	Atoms	Z	Observed(Å)	Ideal(Å)
2	В	401	NAI	PN-O5D	4.11	1.75	1.59
2	D	401	NAI	PA-O5B	3.88	1.75	1.59
2	Е	401	NAI	PN-O5D	3.64	1.74	1.59
2	Е	401	NAI	PA-O5B	3.63	1.74	1.59
2	С	401	NAI	PN-O5D	3.55	1.73	1.59

The worst 5 of 58 bond angle outliers are listed below:

Mol	Chain	Res	Type	Atoms	Z	$\mathbf{Observed}(^{o})$	$Ideal(^{o})$
2	Ε	401	NAI	PN-O3-PA	-6.19	111.60	132.83
2	В	401	NAI	PN-O3-PA	-6.06	112.04	132.83
2	С	401	NAI	PN-O3-PA	-6.04	112.09	132.83
2	А	401	NAI	PN-O3-PA	-5.25	114.79	132.83
2	D	401	NAI	PN-O3-PA	-5.03	115.57	132.83

There are no chirality outliers.

5 of 42 torsion outliers are listed below:

Mol	Chain	Res	Type	Atoms
2	А	401	NAI	C5D-O5D-PN-O3
2	А	401	NAI	C5D-O5D-PN-O2N
2	В	401	NAI	C5D-O5D-PN-O3
2	В	401	NAI	C5D-O5D-PN-O2N
2	В	401	NAI	O4D-C4D-C5D-O5D

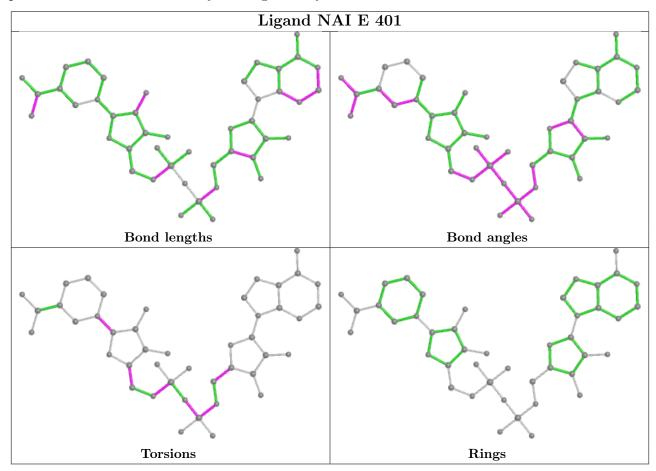


There are no ring outliers.

Mol	Chain	Res	Type	Clashes	Symm-Clashes
2	Е	401	NAI	5	0
2	В	401	NAI	2	0
2	D	401	NAI	1	0
2	А	401	NAI	1	0

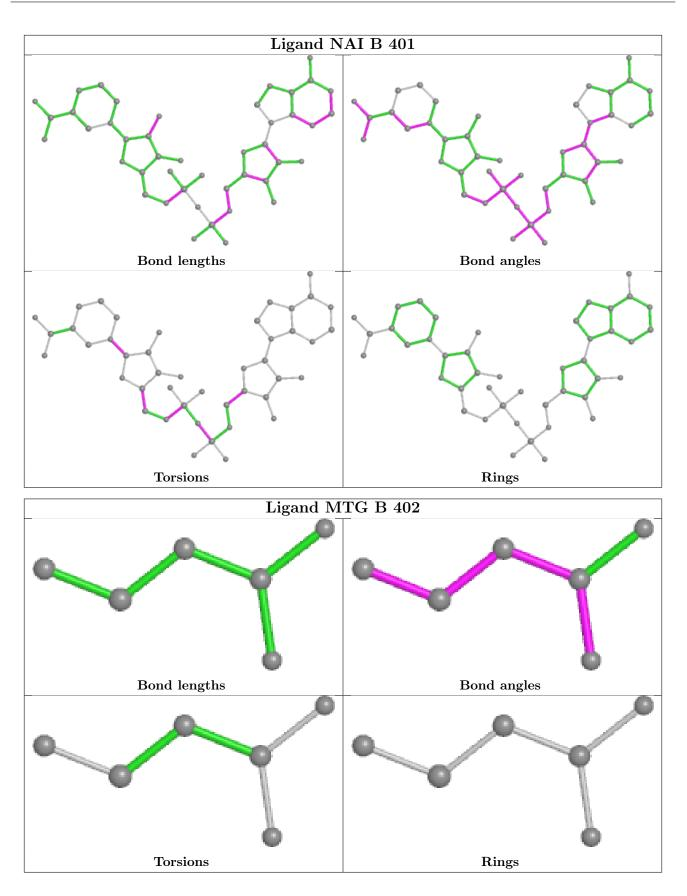
4 monomers are involved in 9 short contacts:

The following is a two-dimensional graphical depiction of Mogul quality analysis of bond lengths, bond angles, torsion angles, and ring geometry for all instances of the Ligand of Interest. In addition, ligands with molecular weight > 250 and outliers as shown on the validation Tables will also be included. For torsion angles, if less then 5% of the Mogul distribution of torsion angles is within 10 degrees of the torsion angle in question, then that torsion angle is considered an outlier. Any bond that is central to one or more torsion angles identified as an outlier by Mogul will be highlighted in the graph. For rings, the root-mean-square deviation (RMSD) between the ring in question and similar rings identified by Mogul is calculated over all ring torsion angles. If the average RMSD is greater than 60 degrees and the minimal RMSD between the ring in question and any Mogul-identified rings is also greater than 60 degrees, then that ring is considered an outlier. The outliers are highlighted in purple. The color gray indicates Mogul did not find sufficient equivalents in the CSD to analyse the geometry.

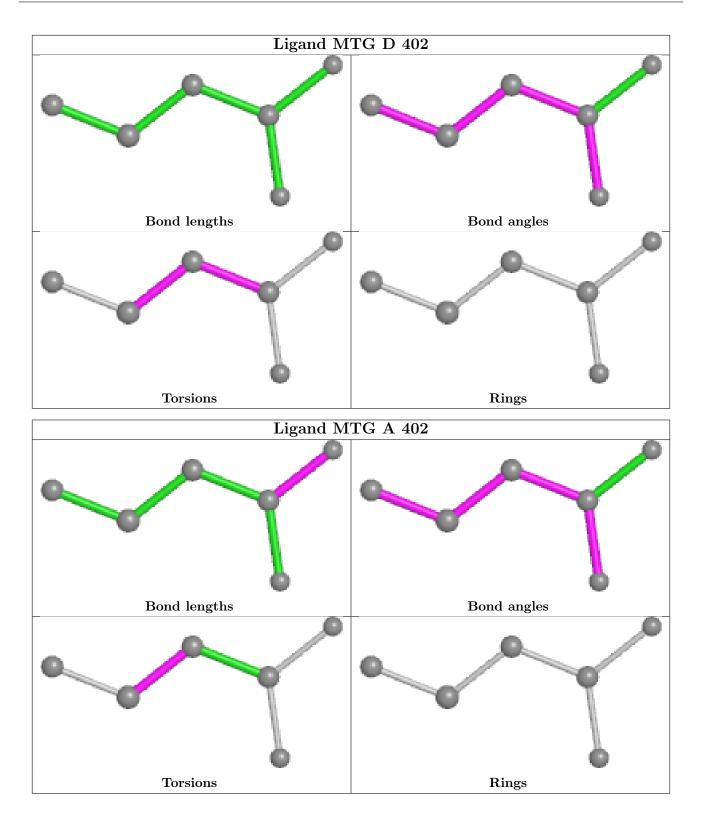




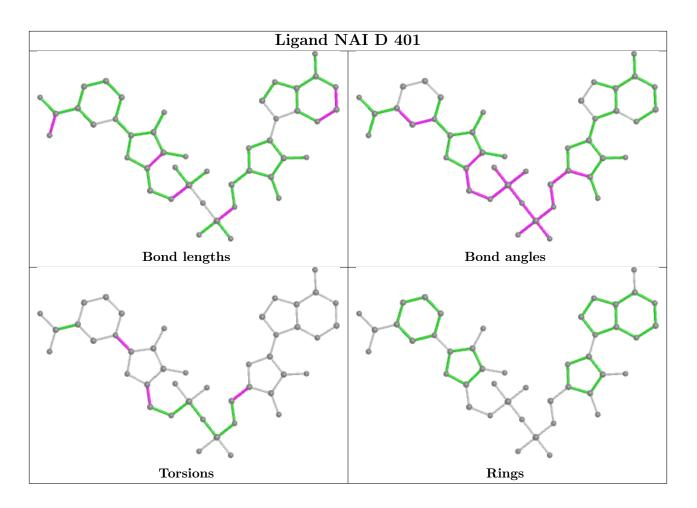




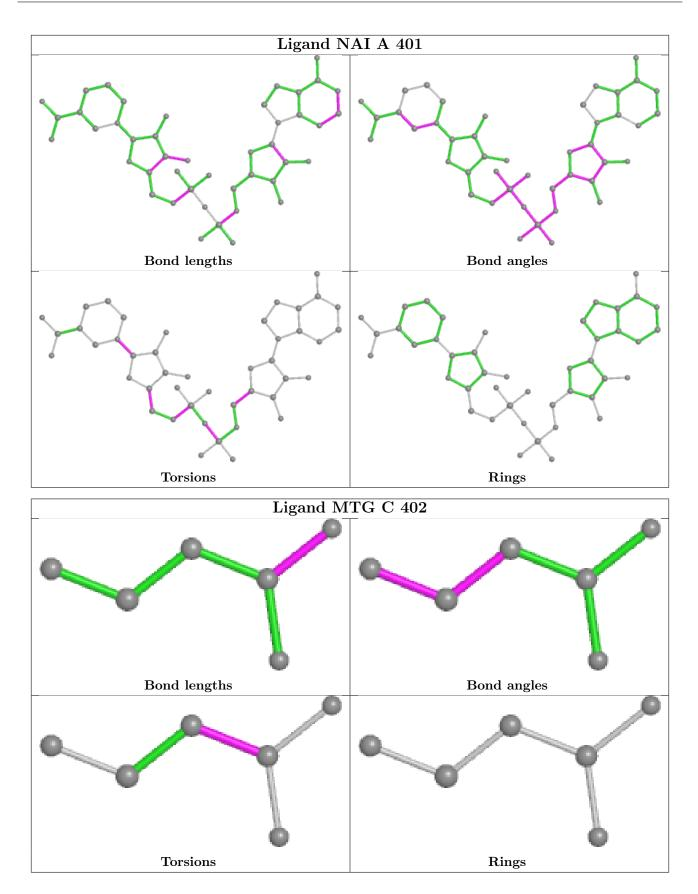






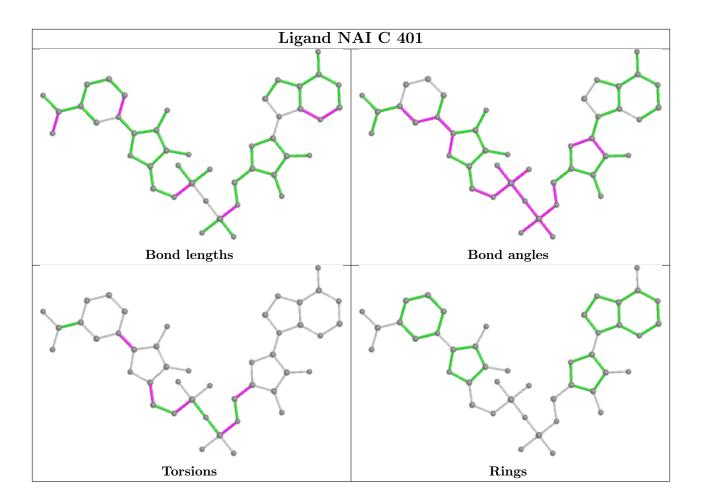












5.7 Other polymers (i)

There are no such residues in this entry.

5.8 Polymer linkage issues (i)

There are no chain breaks in this entry.



6 Fit of model and data (i)

6.1 Protein, DNA and RNA chains (i)

In the following table, the column labelled '#RSRZ> 2' contains the number (and percentage) of RSRZ outliers, followed by percent RSRZ outliers for the chain as percentile scores relative to all X-ray entries and entries of similar resolution. The OWAB column contains the minimum, median, 95^{th} percentile and maximum values of the occupancy-weighted average B-factor per residue. The column labelled 'Q< 0.9' lists the number of (and percentage) of residues with an average occupancy less than 0.9.

Mol	Chain	Analysed	$\langle RSRZ \rangle$	#RSRZ>2	$\mathbf{OWAB}(\mathbf{\AA}^2)$	$\mathbf{Q} \! < \! 0.9$
1	А	277/316~(87%)	-0.15	2 (0%) 87 89	29, 42, 64, 90	0
1	В	281/316~(88%)	-0.10	0 100 100	29, 46, 79, 99	0
1	С	275/316~(87%)	-0.12	1 (0%) 92 93	30, 57, 87, 116	0
1	D	279/316~(88%)	-0.04	1 (0%) 92 93	31, 57, 94, 122	0
1	Ε	274/316~(86%)	-0.13	0 100 100	28, 50, 83, 109	0
All	All	1386/1580~(87%)	-0.11	4 (0%) 94 94	28, 48, 87, 122	0

All (4) RSRZ outliers are listed below:

Mol	Chain	Res	Type	RSRZ
1	D	271	MET	3.0
1	А	-2	PHE	2.9
1	А	271	MET	2.5
1	С	24	VAL	2.2

6.2 Non-standard residues in protein, DNA, RNA chains (i)

There are no non-standard protein/DNA/RNA residues in this entry.

6.3 Carbohydrates (i)

There are no monosaccharides in this entry.

6.4 Ligands (i)

In the following table, the Atoms column lists the number of modelled atoms in the group and the number defined in the chemical component dictionary. The B-factors column lists the minimum,

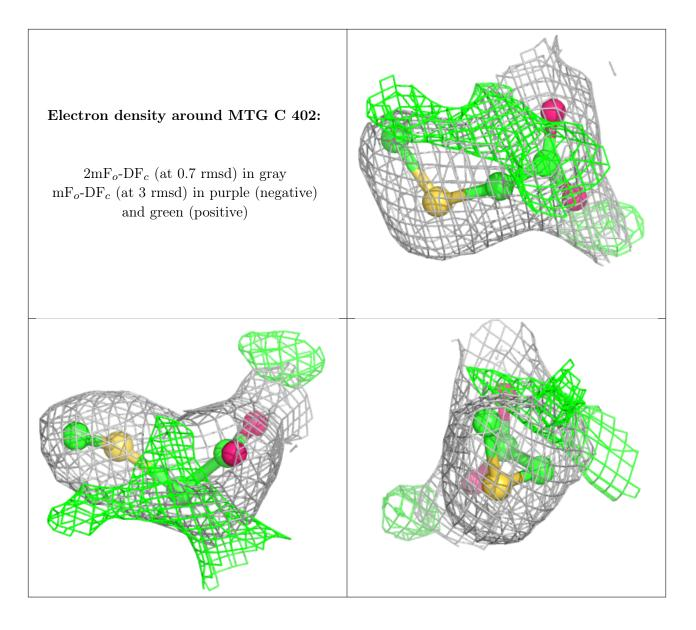


Mol	Type	Chain	Res	Atoms	RSCC	RSR	B-factors(Å ²)	Q < 0.9
3	MTG	С	402	6/6	0.89	0.14	40,45,50,56	0
2	NAI	Е	401	44/44	0.90	0.16	49,66,79,81	44
2	NAI	С	401	44/44	0.91	0.14	51,69,77,77	0
3	MTG	D	402	6/6	0.91	0.14	44,51,54,69	0
3	MTG	А	402	6/6	0.93	0.19	$36,\!41,\!51,\!57$	6
2	NAI	D	401	44/44	0.93	0.12	44,62,76,77	0
2	NAI	В	401	44/44	0.93	0.14	42,53,60,63	44
4	SO4	Е	402	5/5	0.93	0.12	38,45,50,51	5
3	MTG	В	402	6/6	0.94	0.15	40,45,52,59	0
2	NAI	А	401	44/44	0.96	0.10	39,47,51,52	0

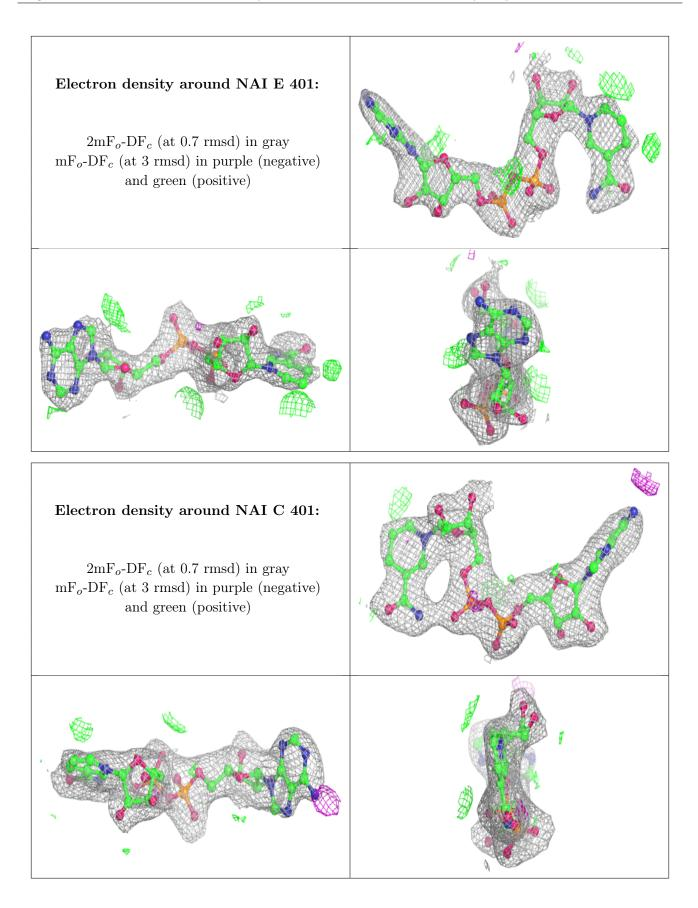
median, 95^{th} percentile and maximum values of B factors of atoms in the group. The column labelled 'Q< 0.9' lists the number of atoms with occupancy less than 0.9.

The following is a graphical depiction of the model fit to experimental electron density of all instances of the Ligand of Interest. In addition, ligands with molecular weight > 250 and outliers as shown on the geometry validation Tables will also be included. Each fit is shown from different orientation to approximate a three-dimensional view.

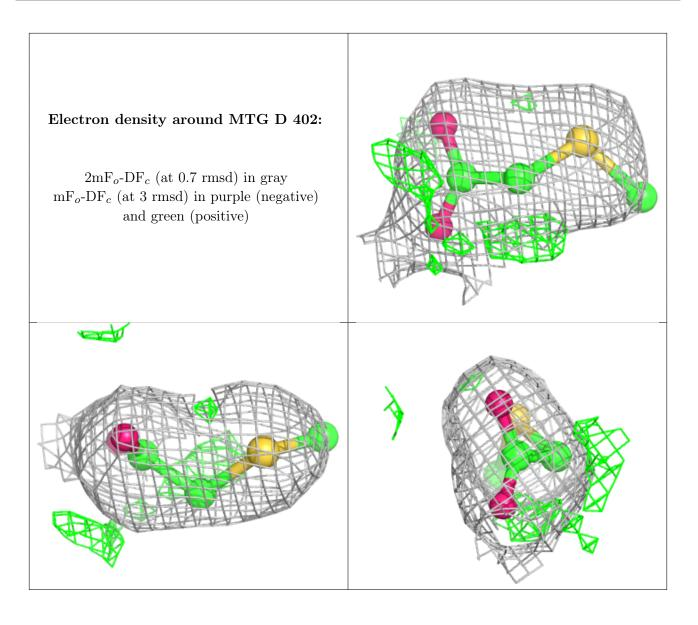




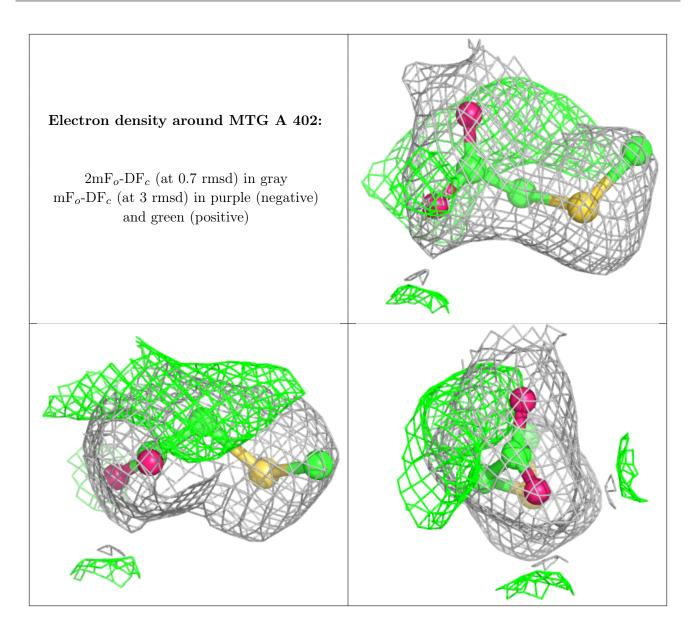




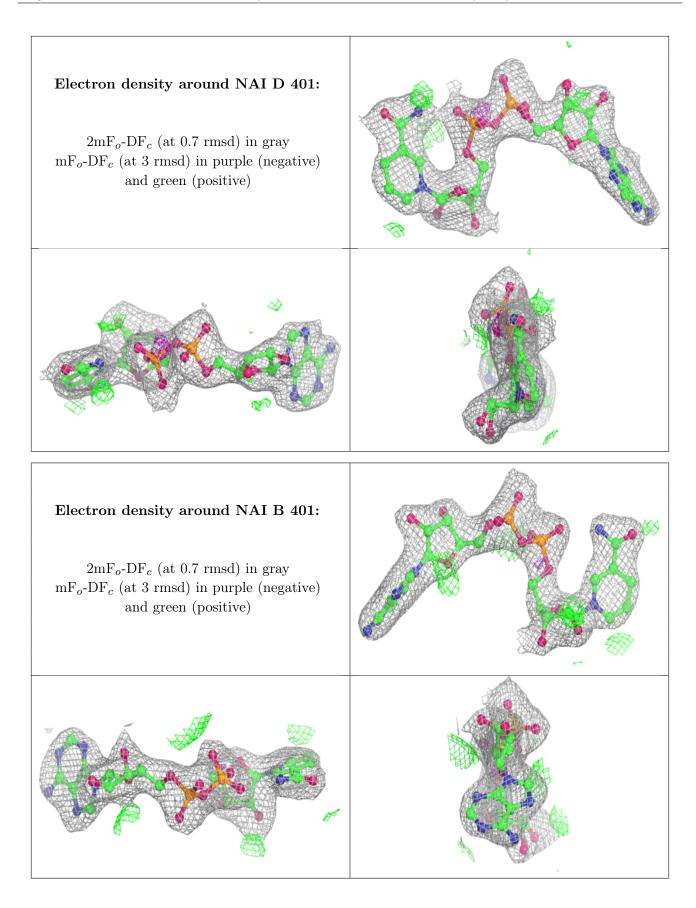




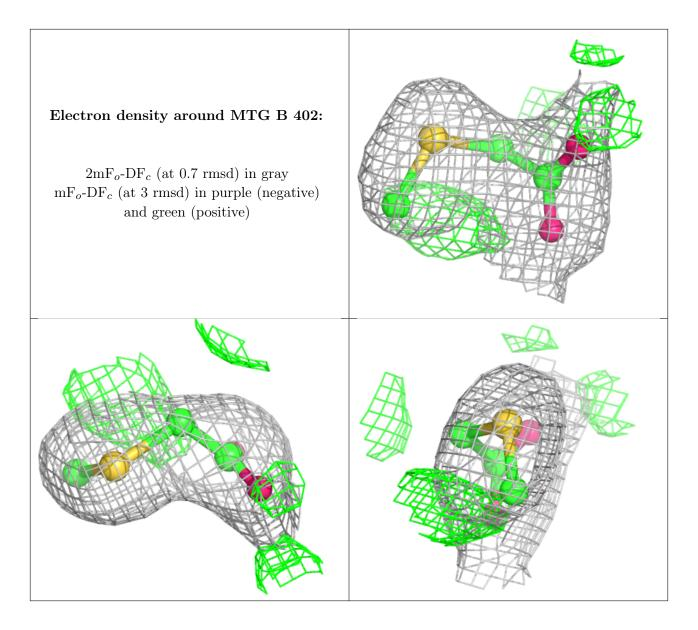




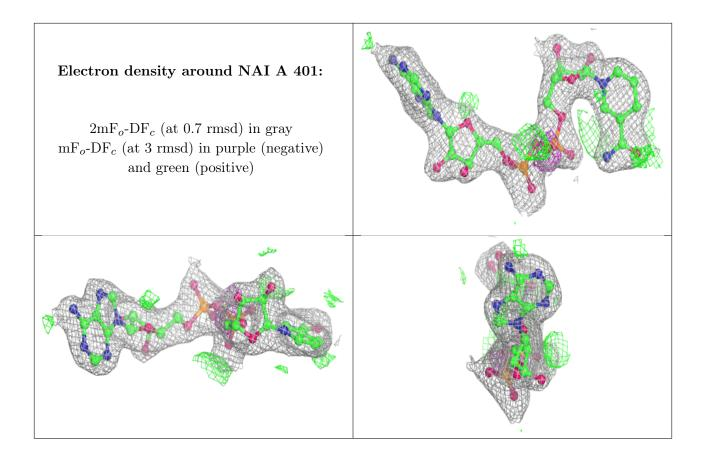












6.5 Other polymers (i)

There are no such residues in this entry.

