

wwPDB EM Validation Summary Report (i)

Nov 20, 2022 – 09:19 PM EST

PDB ID : 7TYW

EMDB ID : EMD-26196

Title : Human Amylin1 Receptor in complex with Gs and salmon calcitonin peptide

Authors: Cao, J.; Belousoff, M.J.; Johnson, R.M.; Wootten, D.L.; Sexton, P.M.

Deposited on : 2022-02-14

Resolution : 3.00 Å(reported)

This is a wwPDB EM Validation Summary Report for a publicly released PDB entry.

We welcome your comments at *validation@mail.wwpdb.org*A user guide is available at

https://www.wwpdb.org/validation/2017/EMValidationReportHelp
with specific help available everywhere you see the (i) symbol.

The types of validation reports are described at http://www.wwpdb.org/validation/2017/FAQs#types.

The following versions of software and data (see references (1)) were used in the production of this report:

EMDB validation analysis : 0.0.1.dev43

Mogul : 1.8.5 (274361), CSD as541be (2020)

MolProbity : 4.02b-467 buster-report : 1.1.7 (2018)

Percentile statistics : 20191225.v01 (using entries in the PDB archive December 25th 2019)

MapQ: 1.9.9

Ideal geometry (proteins) : Engh & Huber (2001) Ideal geometry (DNA, RNA) : Parkinson et al. (1996)

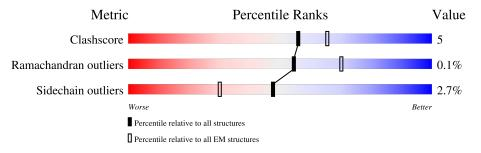
Validation Pipeline (wwPDB-VP) : 2.31.3

1 Overall quality at a glance (i)

The following experimental techniques were used to determine the structure: $ELECTRON\ MICROSCOPY$

The reported resolution of this entry is 3.00 Å.

Percentile scores (ranging between 0-100) for global validation metrics of the entry are shown in the following graphic. The table shows the number of entries on which the scores are based.



Metric	Whole archive $(\# ext{Entries})$	${ m EM~structures} \ (\#{ m Entries})$		
Clashscore	158937	4297		
Ramachandran outliers	154571	4023		
Sidechain outliers	154315	3826		

The table below summarises the geometric issues observed across the polymeric chains and their fit to the map. The red, orange, yellow and green segments of the bar indicate the fraction of residues that contain outliers for >=3, 2, 1 and 0 types of geometric quality criteria respectively. A grey segment represents the fraction of residues that are not modelled. The numeric value for each fraction is indicated below the corresponding segment, with a dot representing fractions <=5% The upper red bar (where present) indicates the fraction of residues that have poor fit to the EM map (all-atom inclusion <40%). The numeric value is given above the bar.

Mol	Chain	Length	Quality of chain						
			56%						
1	E	149	67%		5% •	28%			
	_		18%						
2	Р	33	709	%		24% • •			
	ъ	7 04	18%						
3	R	501	63%		9% •	26%			
4		20.4	5%						
4	A	394	48%	9%	42%)			
5	В	350	<u>•</u>	83%		120/			
9	Ъ	350		83%		13% • •			
6	G	71	72	%		24%			
7	N	138	7.	20/		170/			
	11	190	/-	3%	-	L7% • 8%			



2 Entry composition (i)

There are 11 unique types of molecules in this entry. The entry contains 9779 atoms, of which 0 are hydrogens and 0 are deuteriums.

In the tables below, the AltConf column contains the number of residues with at least one atom in alternate conformation and the Trace column contains the number of residues modelled with at most 2 atoms.

• Molecule 1 is a protein called Receptor activity-modifying protein 1.

Mol	Chain	Residues	Atoms					AltConf	Trace
1	E	108	Total	С	N	О	S	0	0
1		100	650	412	115	117	6		

There are 27 discrepancies between the modelled and reference sequences:

Chain Residue Modelled Actual Comment Reference E 0 MET - expression tag UNP 060894 E 1 LYS - expression tag UNP 060894 E 2 THR - expression tag UNP 060894 E 3 ILE - expression tag UNP 060894 E 4 ILE - expression tag UNP 060894 E 5 ALA - expression tag UNP 060894 E 6 LEU - expression tag UNP 060894 E 7 SER - expression tag UNP 060894 E 9 ILE - expression tag UNP 060894 E 10 PHE - expression tag UNP 060894 E 11 CYS - expression tag UNP 060894 E 12 LEU - expression tag UNP 060894 <th></th> <th></th> <th></th> <th></th> <th></th> <th></th>						
E 1 LYS - expression tag UNP 060894 E 2 THR - expression tag UNP 060894 E 3 ILE - expression tag UNP 060894 E 4 ILE - expression tag UNP 060894 E 5 ALA - expression tag UNP 060894 E 6 LEU - expression tag UNP 060894 E 7 SER - expression tag UNP 060894 E 8 TYR - expression tag UNP 060894 E 9 ILE - expression tag UNP 060894 E 10 PHE - expression tag UNP 060894 E 11 CYS - expression tag UNP 060894 E 12 LEU - expression tag UNP 060894 E 13 VAL - expression tag UNP 060894 E 14 PHE - expression tag UNP 060894 E 15 ALA - expression tag UNP 060894 E 16 ASP - expression tag UNP 060894 E 17 TYR - expression tag UNP 060894 E 18 LYS - expression tag UNP 060894 E 19 ASP - expression tag UNP 060894 E 19 ASP - expression tag UNP 060894 E 20 ASP - expression tag UNP 060894 E 21 ASP - expression tag UNP 060894 E 22 ASP - expression tag UNP 060894 E 23 LYS - expression tag UNP 060894 E 24 HIS - expression tag UNP 060894 E 27 CASP - expression tag UNP 060894 E 28 LYS - expression tag UNP 060894 E 29 ASP - expression tag UNP 060894	Chain	Residue		Actual	Comment	
E 2 THR - expression tag UNP 060894 E 3 ILE - expression tag UNP 060894 E 4 ILE - expression tag UNP 060894 E 5 ALA - expression tag UNP 060894 E 6 LEU - expression tag UNP 060894 E 7 SER - expression tag UNP 060894 E 8 TYR - expression tag UNP 060894 E 9 ILE - expression tag UNP 060894 E 10 PHE - expression tag UNP 060894 E 11 CYS - expression tag UNP 060894 E 12 LEU - expression tag UNP 060894 E 13 VAL - expression tag UNP 060894 E 14 PHE - expression tag UNP 060894 E 15 ALA - expression tag UNP 060894 E 16 ASP - expression tag UNP 060894 E 17 TYR - expression tag UNP 060894 E 18 LYS - expression tag UNP 060894 E 19 ASP - expression tag UNP 060894 E 20 ASP - expression tag UNP 060894 E 21 ASP - expression tag UNP 060894 E 22 ASP - expression tag UNP 060894 E 23 LYS - expression tag UNP 060894 E 24 HIS - expression tag UNP 060894 E 25 GLY - expression tag UNP 060894	E	0	MET	-	expression tag	UNP O60894
E 3 ILE - expression tag UNP 060894 E 4 ILE - expression tag UNP 060894 E 5 ALA - expression tag UNP 060894 E 6 LEU - expression tag UNP 060894 E 7 SER - expression tag UNP 060894 E 8 TYR - expression tag UNP 060894 E 9 ILE - expression tag UNP 060894 E 10 PHE - expression tag UNP 060894 E 11 CYS - expression tag UNP 060894 E 12 LEU - expression tag UNP 060894 E 13 VAL - expression tag UNP 060894 E 14 PHE - expression tag UNP 060894 E 15 ALA - expression tag UNP 060894 E 16 ASP - expression tag UNP 060894 E 17 TYR - expression tag UNP 060894 E 18 LYS - expression tag UNP 060894 E 19 ASP - expression tag UNP 060894 E 20 ASP - expression tag UNP 060894 E 21 ASP - expression tag UNP 060894 E 22 ASP - expression tag UNP 060894 E 23 LYS - expression tag UNP 060894 E 24 HIS - expression tag UNP 060894 E 25 GLY - expression tag UNP 060894	Е	1	LYS	-	expression tag	UNP O60894
E 4 ILE - expression tag UNP 060894 E 5 ALA - expression tag UNP 060894 E 6 LEU - expression tag UNP 060894 E 7 SER - expression tag UNP 060894 E 8 TYR - expression tag UNP 060894 E 9 ILE - expression tag UNP 060894 E 10 PHE - expression tag UNP 060894 E 11 CYS - expression tag UNP 060894 E 12 LEU - expression tag UNP 060894 E 13 VAL - expression tag UNP 060894 E 14 PHE - expression tag UNP 060894 E 15 ALA - expression tag UNP 060894 E 16 ASP - expression tag UNP 060894 E 17 TYR - expression tag UNP 060894 E 18 LYS - expression tag UNP 060894 E 19 ASP - expression tag UNP 060894 E 20 ASP - expression tag UNP 060894 E 21 ASP - expression tag UNP 060894 E 22 ASP - expression tag UNP 060894 E 23 LYS - expression tag UNP 060894 E 24 HIS - expression tag UNP 060894 E 25 GLY - expression tag UNP 060894	Е	2	THR	-	expression tag	UNP O60894
E 5 ALA - expression tag UNP 060894 E 6 LEU - expression tag UNP 060894 E 7 SER - expression tag UNP 060894 E 8 TYR - expression tag UNP 060894 E 9 ILE - expression tag UNP 060894 E 10 PHE - expression tag UNP 060894 E 11 CYS - expression tag UNP 060894 E 12 LEU - expression tag UNP 060894 E 13 VAL - expression tag UNP 060894 E 14 PHE - expression tag UNP 060894 E 15 ALA - expression tag UNP 060894 E 16 ASP - expression tag UNP 060894 E 17 TYR - expression tag UNP 060894 E 18 LYS - expression tag UNP 060894 E 19 ASP - expression tag UNP 060894 E 20 ASP - expression tag UNP 060894 E 21 ASP - expression tag UNP 060894 E 22 ASP - expression tag UNP 060894 E 23 LYS - expression tag UNP 060894 E 24 HIS - expression tag UNP 060894 E 24 HIS - expression tag UNP 060894 E 27 Expression tag UNP 060894 E 28 UNP 060894 E 29 ASP - expression tag UNP 060894	Е	3	ILE	-	expression tag	UNP O60894
E 6 LEU - expression tag UNP O60894 E 7 SER - expression tag UNP O60894 E 8 TYR - expression tag UNP O60894 E 9 ILE - expression tag UNP O60894 E 10 PHE - expression tag UNP O60894 E 11 CYS - expression tag UNP O60894 E 12 LEU - expression tag UNP O60894 E 13 VAL - expression tag UNP O60894 E 14 PHE - expression tag UNP O60894 E 15 ALA - expression tag UNP O60894 E 16 ASP - expression tag UNP O60894 E 17 TYR - expression tag UNP O60894 E 18 LYS - expression tag UNP O60894 E 19 ASP - expression tag UNP O60894 E 20 ASP - expression tag UNP O60894 E 21 ASP - expression tag UNP O60894 E 22 ASP - expression tag UNP O60894 E 23 LYS - expression tag UNP O60894 E 24 HIS - expression tag UNP O60894 E 25 GLY - expression tag UNP O60894	Е	4	ILE	-	expression tag	UNP O60894
E 7 SER - expression tag UNP 060894 E 8 TYR - expression tag UNP 060894 E 9 ILE - expression tag UNP 060894 E 10 PHE - expression tag UNP 060894 E 11 CYS - expression tag UNP 060894 E 12 LEU - expression tag UNP 060894 E 13 VAL - expression tag UNP 060894 E 14 PHE - expression tag UNP 060894 E 15 ALA - expression tag UNP 060894 E 16 ASP - expression tag UNP 060894 E 17 TYR - expression tag UNP 060894 E 18 LYS - expression tag UNP 060894 E 19 ASP - expression tag UNP 060894 E 20 ASP - expression tag UNP 060894 E 21 ASP - expression tag UNP 060894 E 22 ASP - expression tag UNP 060894 E 23 LYS - expression tag UNP 060894 E 24 HIS - expression tag UNP 060894 E 25 GLY - expression tag UNP 060894	Е	5	ALA	-	expression tag	UNP O60894
E 8 TYR - expression tag UNP 060894 E 9 ILE - expression tag UNP 060894 E 10 PHE - expression tag UNP 060894 E 11 CYS - expression tag UNP 060894 E 12 LEU - expression tag UNP 060894 E 13 VAL - expression tag UNP 060894 E 14 PHE - expression tag UNP 060894 E 15 ALA - expression tag UNP 060894 E 16 ASP - expression tag UNP 060894 E 17 TYR - expression tag UNP 060894 E 18 LYS - expression tag UNP 060894 E 19 ASP - expression tag UNP 060894 E 20 ASP - expression tag UNP 060894 E 21 ASP - expression tag UNP 060894 E 22 ASP - expression tag UNP 060894 E 23 LYS - expression tag UNP 060894 E 24 HIS - expression tag UNP 060894 E 25 GLY - expression tag UNP 060894	Е	6	LEU	-	expression tag	UNP O60894
E 9 ILE - expression tag UNP O60894 E 10 PHE - expression tag UNP O60894 E 11 CYS - expression tag UNP O60894 E 12 LEU - expression tag UNP O60894 E 13 VAL - expression tag UNP O60894 E 14 PHE - expression tag UNP O60894 E 15 ALA - expression tag UNP O60894 E 16 ASP - expression tag UNP O60894 E 17 TYR - expression tag UNP O60894 E 18 LYS - expression tag UNP O60894 E 19 ASP - expression tag UNP O60894 E 20 ASP - expression tag UNP O60894 E 21 ASP - expression tag UNP O60894 E 22 ASP - expression tag UNP O60894 E 23 LYS - expression tag UNP O60894 E 24 ASP - expression tag UNP O60894 E 25 GLY - expression tag UNP O60894	Е	7	SER	-	expression tag	UNP O60894
E 10 PHE - expression tag UNP O60894 E 11 CYS - expression tag UNP O60894 E 12 LEU - expression tag UNP O60894 E 13 VAL - expression tag UNP O60894 E 14 PHE - expression tag UNP O60894 E 15 ALA - expression tag UNP O60894 E 16 ASP - expression tag UNP O60894 E 17 TYR - expression tag UNP O60894 E 18 LYS - expression tag UNP O60894 E 19 ASP - expression tag UNP O60894 E 20 ASP - expression tag UNP O60894 E 21 ASP - expression tag UNP O60894 E 22 ASP - expression tag UNP O60894 E 23 LYS - expression tag UNP O60894 E 24 HIS - expression tag UNP O60894 E 25 GLY - expression tag UNP O60894	Е	8	TYR	-	expression tag	UNP O60894
E 11 CYS - expression tag UNP 060894 E 12 LEU - expression tag UNP 060894 E 13 VAL - expression tag UNP 060894 E 14 PHE - expression tag UNP 060894 E 15 ALA - expression tag UNP 060894 E 16 ASP - expression tag UNP 060894 E 17 TYR - expression tag UNP 060894 E 18 LYS - expression tag UNP 060894 E 19 ASP - expression tag UNP 060894 E 20 ASP - expression tag UNP 060894 E 21 ASP - expression tag UNP 060894 E 22 ASP - expression tag UNP 060894 E 23 LYS - expression tag UNP 060894 E 24 ASP - expression tag UNP 060894 E 25 GLY - expression tag UNP 060894	Е	9	ILE	-	expression tag	UNP O60894
E 12 LEU - expression tag UNP O60894 E 13 VAL - expression tag UNP O60894 E 14 PHE - expression tag UNP O60894 E 15 ALA - expression tag UNP O60894 E 16 ASP - expression tag UNP O60894 E 17 TYR - expression tag UNP O60894 E 18 LYS - expression tag UNP O60894 E 19 ASP - expression tag UNP O60894 E 20 ASP - expression tag UNP O60894 E 21 ASP - expression tag UNP O60894 E 22 ASP - expression tag UNP O60894 E 23 LYS - expression tag UNP O60894 E 24 HIS - expression tag UNP O60894 E 25 GLY - expression tag UNP O60894	Е	10	PHE	-	expression tag	UNP O60894
E 13 VAL - expression tag UNP O60894 E 14 PHE - expression tag UNP O60894 E 15 ALA - expression tag UNP O60894 E 16 ASP - expression tag UNP O60894 E 17 TYR - expression tag UNP O60894 E 18 LYS - expression tag UNP O60894 E 19 ASP - expression tag UNP O60894 E 20 ASP - expression tag UNP O60894 E 21 ASP - expression tag UNP O60894 E 22 ASP - expression tag UNP O60894 E 23 LYS - expression tag UNP O60894 E 24 HIS - expression tag UNP O60894 E 25 GLY - expression tag UNP O60894	Е	11	CYS	-	expression tag	UNP O60894
E 14 PHE - expression tag UNP O60894 E 15 ALA - expression tag UNP O60894 E 16 ASP - expression tag UNP O60894 E 17 TYR - expression tag UNP O60894 E 18 LYS - expression tag UNP O60894 E 19 ASP - expression tag UNP O60894 E 20 ASP - expression tag UNP O60894 E 21 ASP - expression tag UNP O60894 E 22 ASP - expression tag UNP O60894 E 23 LYS - expression tag UNP O60894 E 24 HIS - expression tag UNP O60894 E 25 GLY - expression tag UNP O60894	Е	12	LEU	-	expression tag	UNP O60894
E 15 ALA - expression tag UNP O60894 E 16 ASP - expression tag UNP O60894 E 17 TYR - expression tag UNP O60894 E 18 LYS - expression tag UNP O60894 E 19 ASP - expression tag UNP O60894 E 20 ASP - expression tag UNP O60894 E 21 ASP - expression tag UNP O60894 E 22 ASP - expression tag UNP O60894 E 23 LYS - expression tag UNP O60894 E 24 HIS - expression tag UNP O60894 E 25 GLY - expression tag UNP O60894	Е	13	VAL	-	expression tag	UNP O60894
E 16 ASP - expression tag UNP O60894 E 17 TYR - expression tag UNP O60894 E 18 LYS - expression tag UNP O60894 E 19 ASP - expression tag UNP O60894 E 20 ASP - expression tag UNP O60894 E 21 ASP - expression tag UNP O60894 E 22 ASP - expression tag UNP O60894 E 23 LYS - expression tag UNP O60894 E 24 HIS - expression tag UNP O60894 E 25 GLY - expression tag UNP O60894	Е	14	PHE	-	expression tag	UNP O60894
E 17 TYR - expression tag UNP O60894 E 18 LYS - expression tag UNP O60894 E 19 ASP - expression tag UNP O60894 E 20 ASP - expression tag UNP O60894 E 21 ASP - expression tag UNP O60894 E 22 ASP - expression tag UNP O60894 E 23 LYS - expression tag UNP O60894 E 24 HIS - expression tag UNP O60894 E 25 GLY - expression tag UNP O60894	Е	15	ALA	-	expression tag	UNP O60894
E 18 LYS - expression tag UNP O60894 E 19 ASP - expression tag UNP O60894 E 20 ASP - expression tag UNP O60894 E 21 ASP - expression tag UNP O60894 E 22 ASP - expression tag UNP O60894 E 23 LYS - expression tag UNP O60894 E 24 HIS - expression tag UNP O60894 E 25 GLY - expression tag UNP O60894	Е	16	ASP	-	expression tag	UNP O60894
E 19 ASP - expression tag UNP O60894 E 20 ASP - expression tag UNP O60894 E 21 ASP - expression tag UNP O60894 E 22 ASP - expression tag UNP O60894 E 23 LYS - expression tag UNP O60894 E 24 HIS - expression tag UNP O60894 E 25 GLY - expression tag UNP O60894	Е	17	TYR	-	expression tag	UNP O60894
E 20 ASP - expression tag UNP O60894 E 21 ASP - expression tag UNP O60894 E 22 ASP - expression tag UNP O60894 E 23 LYS - expression tag UNP O60894 E 24 HIS - expression tag UNP O60894 E 25 GLY - expression tag UNP O60894	Е	18	LYS	-	expression tag	UNP O60894
E 21 ASP - expression tag UNP O60894 E 22 ASP - expression tag UNP O60894 E 23 LYS - expression tag UNP O60894 E 24 HIS - expression tag UNP O60894 E 25 GLY - expression tag UNP O60894	Е	19	ASP	-	expression tag	UNP O60894
E 22 ASP - expression tag UNP O60894 E 23 LYS - expression tag UNP O60894 E 24 HIS - expression tag UNP O60894 E 25 GLY - expression tag UNP O60894	Е	20	ASP	-	expression tag	UNP O60894
E 23 LYS - expression tag UNP O60894 E 24 HIS - expression tag UNP O60894 E 25 GLY - expression tag UNP O60894	Е	21	ASP	-	expression tag	UNP O60894
E 24 HIS - expression tag UNP O60894 E 25 GLY - expression tag UNP O60894	Е	22	ASP	-	expression tag	UNP O60894
E 25 GLY - expression tag UNP O60894	Е	23	LYS	-	expression tag	UNP O60894
1 0	Е	24	HIS	-	expression tag	UNP O60894
E 26 SER - expression tag UNP O60894	Е	25	GLY	-	expression tag	UNP O60894
	E	26	SER	-	expression tag	UNP O60894



• Molecule 2 is a protein called Calcitonin-1.

Mol	Chain	Residues	Atoms				AltConf	Trace	
9	D	99	Total	С	N	О	S	0	1
	Г	33	239	145	44	48	2	0	1

There is a discrepancy between the modelled and reference sequences:

Chain	Residue	Modelled	Actual	Comment	Reference
Р	33	NH2	-	amidation	UNP B5XGR7

• Molecule 3 is a protein called Calcitonin receptor.

Mo	l Chain	Residues		Atoms				AltConf	Trace
3	R	370	Total 2898	C 1920	N 475	O 477	S 26	0	0

There are 52 discrepancies between the modelled and reference sequences:

Chain	Residue	Modelled	Actual	Comment	Reference
R	-7	MET	-	expression tag	UNP P30988
R	-6	LYS	-	expression tag	UNP P30988
R	-5	THR	-	expression tag	UNP P30988
R	-4	ILE	-	expression tag	UNP P30988
R	-3	ILE	-	expression tag	UNP P30988
R	-2	ALA	-	expression tag	UNP P30988
R	-1	LEU	-	expression tag	UNP P30988
R	0	SER	-	expression tag	UNP P30988
R	1	TYR	-	expression tag	UNP P30988
R	2	ILE	ı	expression tag	UNP P30988
R	3	PHE	I	expression tag	UNP P30988
R	4	CYS	-	expression tag	UNP P30988
R	5	LEU	-	expression tag	UNP P30988
R	6	VAL	ı	expression tag	UNP P30988
R	7	PHE	-	expression tag	UNP P30988
R	8	ALA	-	expression tag	UNP P30988
R	9	ASP	ı	expression tag	UNP P30988
R	10	TYR	ı	expression tag	UNP P30988
R	11	LYS	-	expression tag	UNP P30988
R	12	ASP	ı	expression tag	UNP P30988
R	13	ASP	-	expression tag	UNP P30988
R	14	ASP	-	expression tag	UNP P30988
R	15	ASP		expression tag	UNP P30988
R	16	LEU	-	expression tag	UNP P30988

Continued on next page...



Continued from previous page...

Chain	Residue	Modelled	Actual	Comment	Reference
R	17	GLU	_	expression tag	UNP P30988
R	18	VAL	_	expression tag	UNP P30988
R	19	LEU	_	expression tag	UNP P30988
R	20	PHE	-	expression tag	UNP P30988
R	21	GLN	-	expression tag	UNP P30988
R	22	GLY	-	expression tag	UNP P30988
R	23	PRO	-	expression tag	UNP P30988
R	24	ALA	-	expression tag	UNP P30988
R	447	LEU	PRO	conflict	UNP P30988
R	475	PRO	-	expression tag	UNP P30988
R	476	ALA	-	expression tag	UNP P30988
R	477	GLY	-	expression tag	UNP P30988
R	478	LEU	-	expression tag	UNP P30988
R	479	GLU	-	expression tag	UNP P30988
R	480	VAL	-	expression tag	UNP P30988
R	481	LEU	-	expression tag	UNP P30988
R	482	PHE	-	expression tag	UNP P30988
R	483	GLN	-	expression tag	UNP P30988
R	484	GLY	-	expression tag	UNP P30988
R	485	PRO	-	expression tag	UNP P30988
R	486	HIS	-	expression tag	UNP P30988
R	487	HIS	-	expression tag	UNP P30988
R	488	HIS	-	expression tag	UNP P30988
R	489	HIS	-	expression tag	UNP P30988
R	490	HIS	-	expression tag	UNP P30988
R	491	HIS	-	expression tag	UNP P30988
R	492	HIS	-	expression tag	UNP P30988
R	493	HIS	-	expression tag	UNP P30988

• Molecule 4 is a protein called Guanine nucleotide-binding protein G(s) subunit alpha isoforms short.

Mol	Chain	Residues	Atoms				AltConf	Trace	
4	A	227	Total 1879	C 1186	N 341	O 346	S 6	0	0

There are 9 discrepancies between the modelled and reference sequences:

Chain	Residue	Modelled	Actual	Comment	Reference
A	54	ASN	SER	conflict	UNP P63092
A	226	ALA	GLY	conflict	UNP P63092
A	268	ALA	GLU	conflict	UNP P63092

Continued on next page...



Continued from previous page...

Chain	Residue	Modelled	Actual	Comment	Reference
A	271	LYS	ASN	$\operatorname{conflict}$	UNP P63092
A	274	ASP	LYS	$\operatorname{conflict}$	UNP P63092
A	280	LYS	ARG	$\operatorname{conflict}$	UNP P63092
A	284	ASP	THR	conflict	UNP P63092
A	285	THR	ILE	conflict	UNP P63092
A	366	SER	ALA	engineered mutation	UNP P63092

 \bullet Molecule 5 is a protein called Guanine nucleotide-binding protein G(I)/G(S)/G(T) subunit beta-1.

Mol	Chain	Residues	Atoms					AltConf	Trace
5	В	338	Total 2598	C 1603	N 466	O 508	S 21	0	0

There are 11 discrepancies between the modelled and reference sequences:

Chain	Residue	Modelled	Actual	Comment	Reference
В	-9	MET	-	expression tag	UNP P62873
В	-8	HIS	-	expression tag	UNP P62873
В	-7	HIS	-	expression tag	UNP P62873
В	-6	HIS	-	expression tag	UNP P62873
В	-5	HIS	-	expression tag	UNP P62873
В	-4	HIS	_	expression tag	UNP P62873
В	-3	HIS	-	expression tag	UNP P62873
В	-2	GLY	-	expression tag	UNP P62873
В	-1	SER	-	expression tag	UNP P62873
В	0	SER	-	expression tag	UNP P62873
В	1	GLY	-	expression tag	UNP P62873

• Molecule 6 is a protein called Guanine nucleotide-binding protein G(I)/G(S)/G(O) subunit gamma-2.

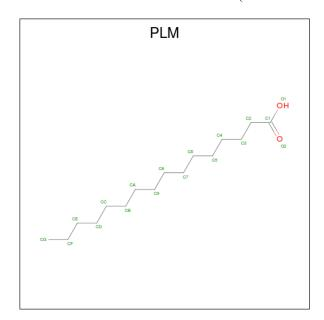
Mol	Chain	Residues	Atoms				AltConf	Trace	
6	C	5.4	Total	С	N	О	S	0	0
0	G	54	413	260	71	79	3	0	U

• Molecule 7 is a protein called nanobody 35.

Mo	ol	Chain	Residues	Atoms				AltConf	Trace	
7		N	127	Total 967	C 602	N 169	O 190	S 6	0	0

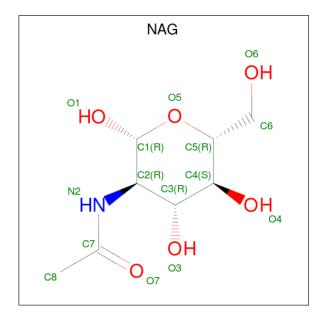


 \bullet Molecule 8 is PALMITIC ACID (three-letter code: PLM) (formula: $\mathrm{C}_{16}\mathrm{H}_{32}\mathrm{O}_2).$



Mol	Chain	Residues	Atoms	AltConf	
Q	F	1	Total C O	0	
8	12	1	18 16 2		
0	D	1	Total C O	0	
8	n	1	18 16 2	U	

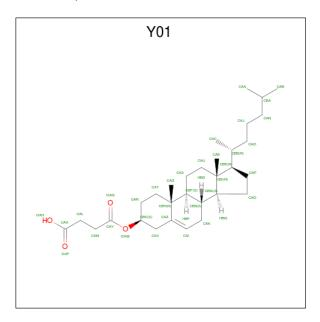
 \bullet Molecule 9 is 2-acetamido-2-deoxy-beta-D-glucopyranose (three-letter code: NAG) (formula: $\rm C_8H_{15}NO_6).$





	Mol	Chain	Residues	A	Atoms			AltConf
ſ	0	D	1	Total	С	N	О	0
	9	11	1	28	16	2	10	U
ſ	0	D	1	Total	С	N	О	0
	9	π	1	28	16	2	10	U

 \bullet Molecule 10 is CHOLESTEROL HEMISUCCINATE (three-letter code: Y01) (formula: $\rm C_{31}H_{50}O_4).$



Mol	Chain	Residues	Atoms	AltConf
10	D	1	Total C O	0
10	16	1	70 62 8	0
10	D	1	Total C O	0
10	n	1	70 62 8	

• Molecule 11 is water.

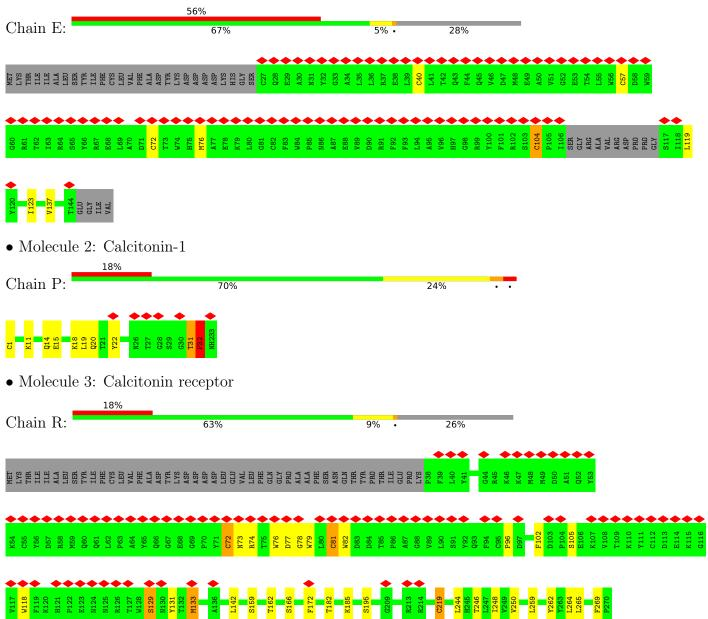
Mol	Chain	Residues	Atoms	AltConf
11	Р	1	Total O 1 1	0



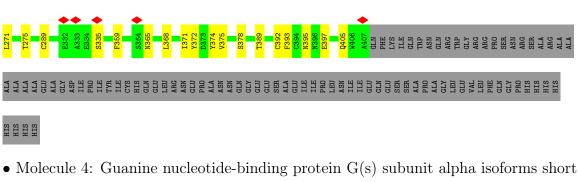
3 Residue-property plots (i)

These plots are drawn for all protein, RNA, DNA and oligosaccharide chains in the entry. The first graphic for a chain summarises the proportions of the various outlier classes displayed in the second graphic. The second graphic shows the sequence view annotated by issues in geometry and atom inclusion in map density. Residues are color-coded according to the number of geometric quality criteria for which they contain at least one outlier: green = 0, yellow = 1, orange = 2 and red = 3 or more. A red diamond above a residue indicates a poor fit to the EM map for this residue (all-atom inclusion < 40%). Stretches of 2 or more consecutive residues without any outlier are shown as a green connector. Residues present in the sample, but not in the model, are shown in grey.

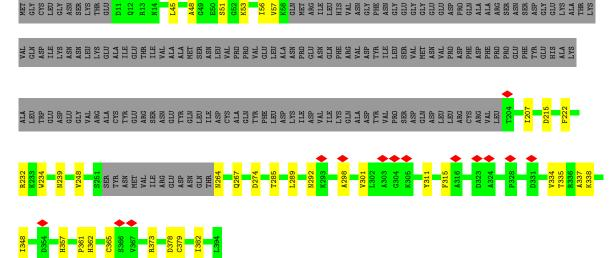
• Molecule 1: Receptor activity-modifying protein 1



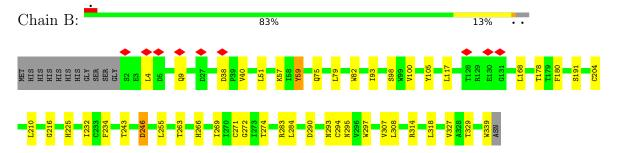








 \bullet Molecule 5: Guanine nucleotide-binding protein G(I)/G(S)/G(T) subunit beta-1



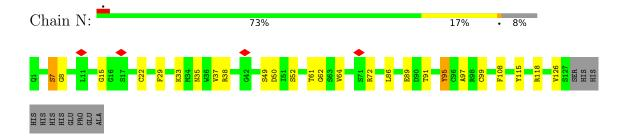
• Molecule 6: Guanine nucleotide-binding protein G(I)/G(S)/G(O) subunit gamma-2





• Molecule 7: nanobody 35







4 Experimental information (i)

Property	Value	Source
EM reconstruction method	SINGLE PARTICLE	Depositor
Imposed symmetry	POINT, C1	Depositor
Number of particles used	227251	Depositor
Resolution determination method	FSC 0.143 CUT-OFF	Depositor
CTF correction method	PHASE FLIPPING AND AMPLITUDE	Depositor
	CORRECTION	
Microscope	TFS GLACIOS	Depositor
Voltage (kV)	200	Depositor
Electron dose $(e^-/\text{Å}^2)$	50	Depositor
Minimum defocus (nm)	500	Depositor
Maximum defocus (nm)	1500	Depositor
Magnification	Not provided	
Image detector	FEI FALCON IV (4k x 4k)	Depositor
Maximum map value	0.207	Depositor
Minimum map value	-0.144	Depositor
Average map value	0.000	Depositor
Map value standard deviation	0.005	Depositor
Recommended contour level	0.019	Depositor
Map size (Å)	256.8, 256.8, 256.8	wwPDB
Map dimensions	300, 300, 300	wwPDB
Map angles (°)	90.0, 90.0, 90.0	wwPDB
Pixel spacing (Å)	0.85599995, 0.85599995, 0.85599995	Depositor



5 Model quality (i)

5.1 Standard geometry (i)

Bond lengths and bond angles in the following residue types are not validated in this section: PLM, NH2, Y01, NAG

The Z score for a bond length (or angle) is the number of standard deviations the observed value is removed from the expected value. A bond length (or angle) with |Z| > 5 is considered an outlier worth inspection. RMSZ is the root-mean-square of all Z scores of the bond lengths (or angles).

Mol	Chain	Bond	lengths	Во	ond angles
MIOI	Chain	RMSZ	# Z > 5	RMSZ	# Z > 5
1	Е	0.23	0/660	0.44	0/914
2	Р	0.54	0/241	1.15	2/326~(0.6%)
3	R	0.24	0/2993	0.38	0/4093
4	A	0.24	0/1914	0.38	0/2573
5	В	0.23	0/2645	0.43	0/3586
6	G	0.24	0/419	0.36	0/566
7	N	0.45	0/987	0.60	0/1337
All	All	0.28	0/9859	0.46	2/13395~(0.0%)

There are no bond length outliers.

All (2) bond angle outliers are listed below:

Mol	Chain	Res	Type	Atoms	\mathbf{Z}	$Observed(^o)$	$Ideal(^{o})$
2	Р	32	PRO	CA-N-CD	-15.13	90.32	111.50
2	Р	31	THR	C-N-CD	9.52	148.40	128.40

There are no chirality outliers.

There are no planarity outliers.

5.2 Too-close contacts (i)

In the following table, the Non-H and H(model) columns list the number of non-hydrogen atoms and hydrogen atoms in the chain respectively. The H(added) column lists the number of hydrogen atoms added and optimized by MolProbity. The Clashes column lists the number of clashes within the asymmetric unit, whereas Symm-Clashes lists symmetry-related clashes.

Mol	Chain	Non-H	H(model)	H(added)	Clashes	Symm-Clashes
1	Ε	650	0	478	4	0
2	Р	239	0	241	9	0

Continued on next page...



~ · · 1	c		
Continued	trom	nremous	naae
Conduttation	110110	production	paycon

Mol	Chain	Non-H	H(model)	H(added)	Clashes	Symm-Clashes
3	R	2898	0	2741	31	0
4	A	1879	0	1863	20	0
5	В	2598	0	2504	26	0
6	G	413	0	423	2	0
7	N	967	0	933	16	0
8	Е	18	0	31	0	0
8	R	18	0	31	0	0
9	R	28	0	26	0	0
10	R	70	0	98	2	0
11	Р	1	0	0	0	0
All	All	9779	0	9369	100	0

The all-atom clashscore is defined as the number of clashes found per 1000 atoms (including hydrogen atoms). The all-atom clashscore for this structure is 5.

The worst 5 of 100 close contacts within the same asymmetric unit are listed below, sorted by their clash magnitude.

Atom-1	Atom-2	$\begin{array}{c} {\rm Interatomic} \\ {\rm distance} \ ({\rm \AA}) \end{array}$	$egin{aligned} ext{Clash} \ ext{overlap } (ext{Å}) \end{aligned}$
7:N:38:ARG:NH2	7:N:89:GLU:O	2.26	0.67
5:B:294:CYS:HB3	5:B:308:LEU:HB2	1.77	0.65
7:N:29:PHE:O	7:N:72:ARG:NH2	2.30	0.64
7:N:52:SER:O	7:N:72:ARG:NH1	2.31	0.64
3:R:365:ASN:HB3	3:R:368:LEU:HB2	1.78	0.64

There are no symmetry-related clashes.

5.3 Torsion angles (i)

5.3.1 Protein backbone (i)

In the following table, the Percentiles column shows the percent Ramachandran outliers of the chain as a percentile score with respect to all PDB entries followed by that with respect to all EM entries.

The Analysed column shows the number of residues for which the backbone conformation was analysed, and the total number of residues.

Mol	Chain	Analysed	Favoured	Allowed	Outliers	Percentiles
1	E	104/149~(70%)	97 (93%)	7 (7%)	0	100 100
2	Р	31/33~(94%)	30 (97%)	0	1 (3%)	4 22

Continued on next page...



Continued from previous page...

Mol	Chain	Analysed	Favoured	Allowed	Outliers	Perce	ntiles
3	R	368/501 (74%)	358 (97%)	10 (3%)	0	100	100
4	A	221/394 (56%)	220 (100%)	1 (0%)	0	100	100
5	В	336/350 (96%)	331 (98%)	5 (2%)	0	100	100
6	G	52/71 (73%)	52 (100%)	0	0	100	100
7	N	125/138 (91%)	124 (99%)	1 (1%)	0	100	100
All	All	1237/1636 (76%)	1212 (98%)	24 (2%)	1 (0%)	54	85

All (1) Ramachandran outliers are listed below:

Mol	Chain	Res	Type
2	P	32	PRO

5.3.2 Protein sidechains (i)

In the following table, the Percentiles column shows the percent sidechain outliers of the chain as a percentile score with respect to all PDB entries followed by that with respect to all EM entries.

The Analysed column shows the number of residues for which the sidechain conformation was analysed, and the total number of residues.

Mol	Chain	Analysed	Rotameric	Outliers	Perce	ntiles
1	E	38/129 (30%)	36 (95%)	2 (5%)	22	58
2	Р	29/29 (100%)	28 (97%)	1 (3%)	37	72
3	R	292/445 (66%)	281 (96%)	11 (4%)	33	69
4	A	203/350 (58%)	201 (99%)	2 (1%)	76	91
5	В	281/291 (97%)	274 (98%)	7 (2%)	47	79
6	G	44/58 (76%)	44 (100%)	0	100	100
7	N	105/115 (91%)	101 (96%)	4 (4%)	33	69
All	All	992/1417 (70%)	965 (97%)	27 (3%)	48	77

5 of 27 residues with a non-rotameric sidechain are listed below:

Mol	Chain	Res	Type
4	A	357	HIS
5	В	59	TYR
7	N	22	CYS

 $Continued\ on\ next\ page...$



Continued from previous page...

Mol	Chain	Res	Type
5	В	9	GLN
5	В	98	SER

Sometimes sidechains can be flipped to improve hydrogen bonding and reduce clashes. 5 of 11 such sidechains are listed below:

Mol	Chain	Res	Type
7	N	3	GLN
7	N	5	GLN
7	N	120	GLN
7	N	77	ASN
4	A	14	ASN

5.3.3 RNA (i)

There are no RNA molecules in this entry.

5.4 Non-standard residues in protein, DNA, RNA chains (i)

There are no non-standard protein/DNA/RNA residues in this entry.

5.5 Carbohydrates (i)

There are no monosaccharides in this entry.

5.6 Ligand geometry (i)

6 ligands are modelled in this entry.

In the following table, the Counts columns list the number of bonds (or angles) for which Mogul statistics could be retrieved, the number of bonds (or angles) that are observed in the model and the number of bonds (or angles) that are defined in the Chemical Component Dictionary. The Link column lists molecule types, if any, to which the group is linked. The Z score for a bond length (or angle) is the number of standard deviations the observed value is removed from the expected value. A bond length (or angle) with |Z| > 2 is considered an outlier worth inspection. RMSZ is the root-mean-square of all Z scores of the bond lengths (or angles).

Mol	Type	Chain	Res	Link	Bo	ond leng	ths	В	ond ang	les
IVIOI	туре	Chain	nes	LIIIK	Counts	RMSZ	# Z > 2	Counts	RMSZ	# Z > 2
8	PLM	R	505	-	17,17,17	0.52	0	17,17,17	0.48	0
9	NAG	R	501	3	14,14,15	0.19	0	17,19,21	0.46	0



Mol Type Chain I		Res	Res Link Bond le		nd leng	ths	Bond angles			
MIOI	Type	Cham	nes	Lilik	Counts	RMSZ	# Z > 2	Counts	RMSZ	# Z > 2
8	PLM	Е	201	-	17,17,17	0.52	0	17,17,17	0.49	0
10	Y01	R	503	-	38,38,38	0.46	0	57,57,57	0.56	0
10	Y01	R	504	-	38,38,38	0.45	0	57,57,57	0.80	0
9	NAG	R	502	3	14,14,15	0.27	0	17,19,21	0.37	0

In the following table, the Chirals column lists the number of chiral outliers, the number of chiral centers analysed, the number of these observed in the model and the number defined in the Chemical Component Dictionary. Similar counts are reported in the Torsion and Rings columns. '-' means no outliers of that kind were identified.

Mol	Type	Chain	Res	Link	Chirals	Torsions	Rings
8	PLM	R	505	-	-	2/15/15/15	-
9	NAG	R	501	3	-	3/6/23/26	0/1/1/1
8	PLM	Е	201	-	-	2/15/15/15	-
10	Y01	R	503	-	-	4/19/77/77	0/4/4/4
10	Y01	R	504	-	-	8/19/77/77	0/4/4/4
9	NAG	R	502	3	-	0/6/23/26	0/1/1/1

There are no bond length outliers.

There are no bond angle outliers.

There are no chirality outliers.

5 of 19 torsion outliers are listed below:

\mathbf{Mol}	Chain	Res	Type	Atoms
10	R	504	Y01	OAG-CAY-OAW-CBC
10	R	504	Y01	CAM-CAY-OAW-CBC
10	R	504	Y01	CAO-CBB-CBE-CBI
9	R	501	NAG	C8-C7-N2-C2
9	R	501	NAG	O7-C7-N2-C2

There are no ring outliers.

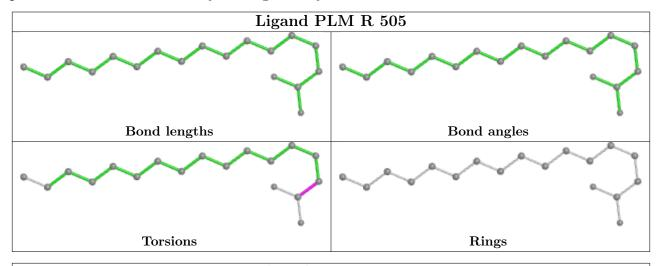
1 monomer is involved in 2 short contacts:

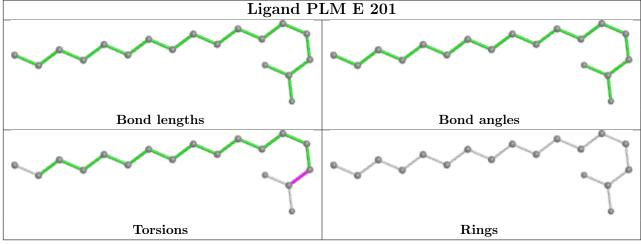
Mol	Chain	Res	Type	Clashes	Symm-Clashes
10	R	504	Y01	2	0

The following is a two-dimensional graphical depiction of Mogul quality analysis of bond lengths, bond angles, torsion angles, and ring geometry for all instances of the Ligand of Interest. In addition, ligands with molecular weight > 250 and outliers as shown on the validation Tables will also be included. For torsion angles, if less then 5% of the Mogul distribution of torsion angles is

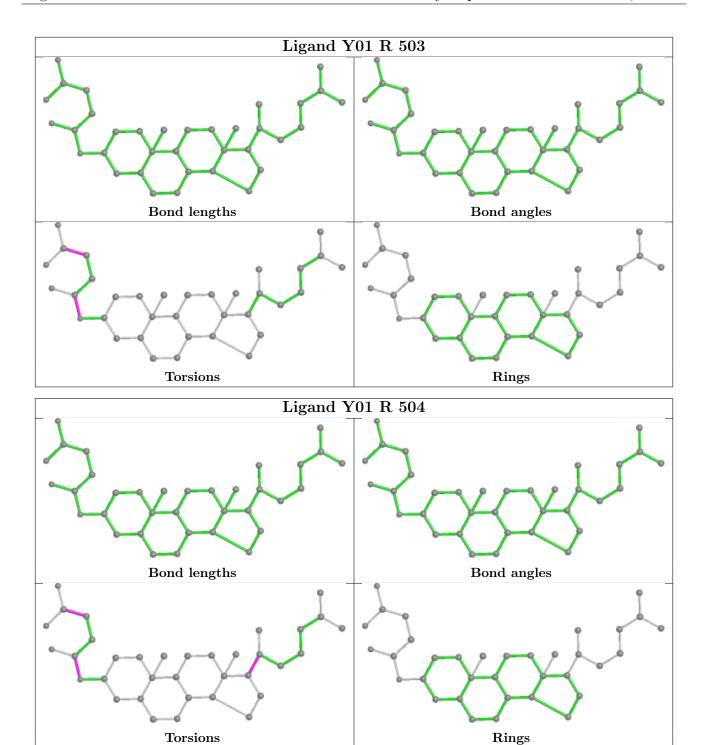


within 10 degrees of the torsion angle in question, then that torsion angle is considered an outlier. Any bond that is central to one or more torsion angles identified as an outlier by Mogul will be highlighted in the graph. For rings, the root-mean-square deviation (RMSD) between the ring in question and similar rings identified by Mogul is calculated over all ring torsion angles. If the average RMSD is greater than 60 degrees and the minimal RMSD between the ring in question and any Mogul-identified rings is also greater than 60 degrees, then that ring is considered an outlier. The outliers are highlighted in purple. The color gray indicates Mogul did not find sufficient equivalents in the CSD to analyse the geometry.









5.7 Other polymers (i)

There are no such residues in this entry.

5.8 Polymer linkage issues (i)

There are no chain breaks in this entry.




6 Map visualisation (i)

This section contains visualisations of the EMDB entry EMD-26196. These allow visual inspection of the internal detail of the map and identification of artifacts.


Images derived from a raw map, generated by summing the deposited half-maps, are presented below the corresponding image components of the primary map to allow further visual inspection and comparison with those of the primary map.

6.1 Orthogonal projections (i)

6.1.1 Primary map



6.1.2 Raw map

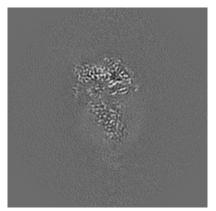


The images above show the map projected in three orthogonal directions.

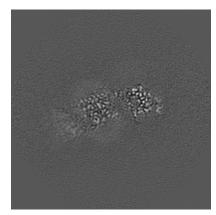


6.2 Central slices (i)


6.2.1 Primary map





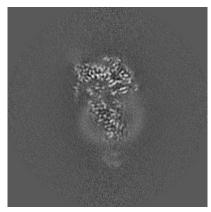


Y Index: 150

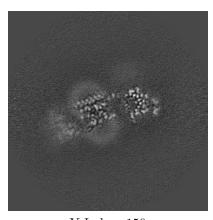


Z Index: 150

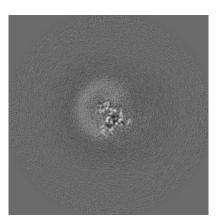
6.2.2 Raw map



X Index: 150



Y Index: 150



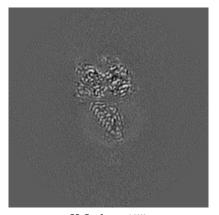
Z Index: 150

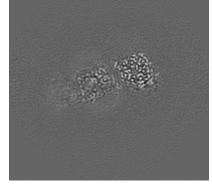
The images above show central slices of the map in three orthogonal directions.

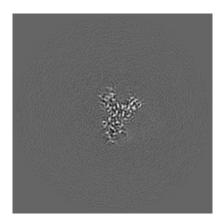


6.3 Largest variance slices (i)

6.3.1 Primary map





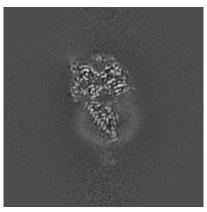


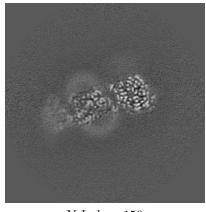
X Index: 155

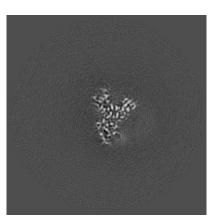
Y Index: 159

Z Index: 196

6.3.2 Raw map







X Index: 155

Y Index: 159


Z Index: 196

The images above show the largest variance slices of the map in three orthogonal directions.




6.4 Orthogonal surface views (i)

6.4.1 Primary map



The images above show the 3D surface view of the map at the recommended contour level 0.019. These images, in conjunction with the slice images, may facilitate assessment of whether an appropriate contour level has been provided.

6.4.2 Raw map



These images show the 3D surface of the raw map. The raw map's contour level was selected so that its surface encloses the same volume as the primary map does at its recommended contour level.

6.5 Mask visualisation (i)

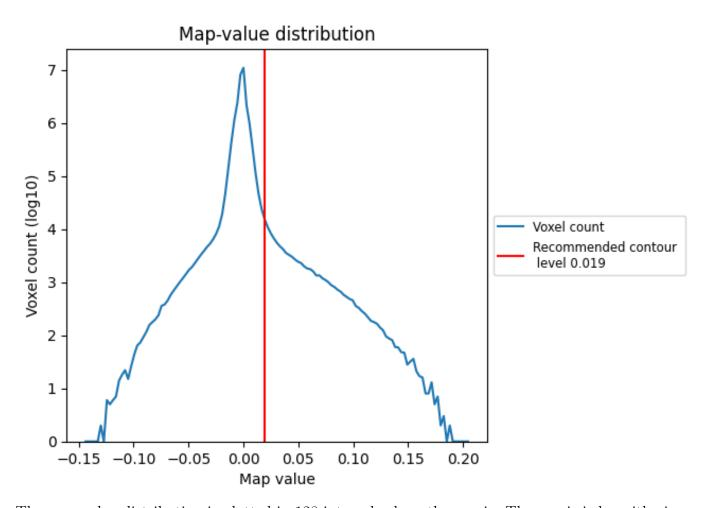
This section was not generated. No masks/segmentation were deposited.



7 Map analysis (i)

This section contains the results of statistical analysis of the map.

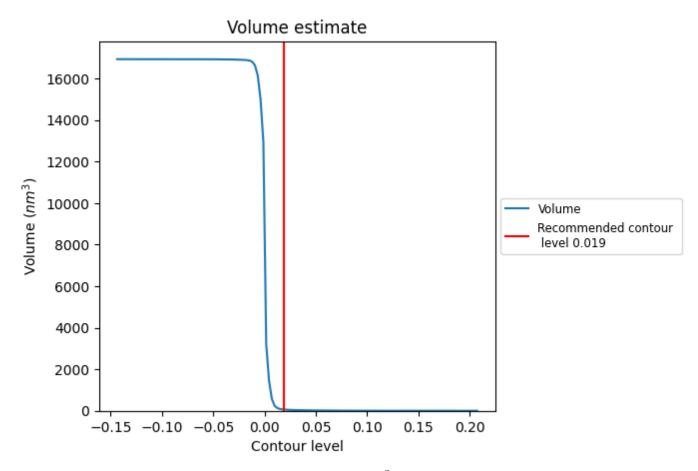
7.1 Map-value distribution (i)



The map-value distribution is plotted in 128 intervals along the x-axis. The y-axis is logarithmic. A spike in this graph at zero usually indicates that the volume has been masked.



7.2 Volume estimate (i)

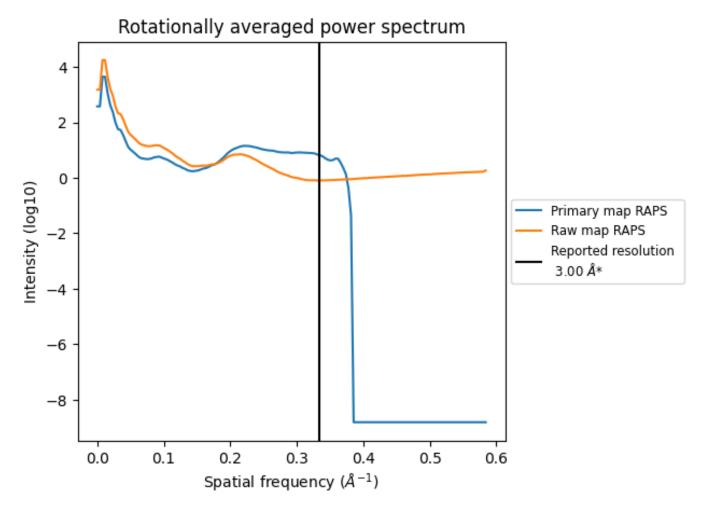


The volume at the recommended contour level is $61~\mathrm{nm^3}$; this corresponds to an approximate mass of $55~\mathrm{kDa}$.

The volume estimate graph shows how the enclosed volume varies with the contour level. The recommended contour level is shown as a vertical line and the intersection between the line and the curve gives the volume of the enclosed surface at the given level.



7.3 Rotationally averaged power spectrum (i)



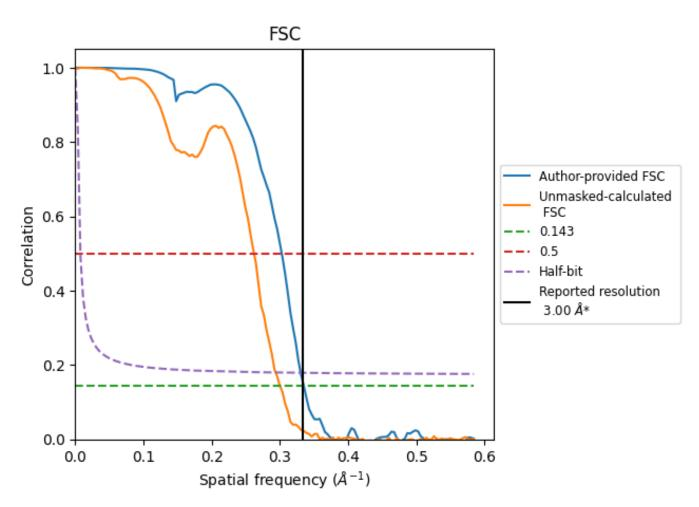
^{*}Reported resolution corresponds to spatial frequency of 0.333 $\rm \mathring{A}^{-1}$



8 Fourier-Shell correlation (i)

Fourier-Shell Correlation (FSC) is the most commonly used method to estimate the resolution of single-particle and subtomogram-averaged maps. The shape of the curve depends on the imposed symmetry, mask and whether or not the two 3D reconstructions used were processed from a common reference. The reported resolution is shown as a black line. A curve is displayed for the half-bit criterion in addition to lines showing the 0.143 gold standard cut-off and 0.5 cut-off.

8.1 FSC (i)



*Reported resolution corresponds to spatial frequency of 0.333 $\rm \mathring{A}^{-1}$



8.2 Resolution estimates (i)

Resolution estimate (Å)	Estimation criterion (FSC cut-off)			
rtesolution estimate (A)	0.143	0.5	Half-bit	
Reported by author	3.00	-	-	
Author-provided FSC curve	2.98	3.30	3.03	
Unmasked-calculated*	3.33	3.82	3.40	


^{*}Resolution estimate based on FSC curve calculated by comparison of deposited half-maps. The value from deposited half-maps intersecting FSC 0.143 CUT-OFF 3.33 differs from the reported value 3.0 by more than 10 %



9 Map-model fit (i)

This section contains information regarding the fit between EMDB map EMD-26196 and PDB model 7TYW. Per-residue inclusion information can be found in section 3 on page 9.


9.1 Map-model overlay (i)



The images above show the 3D surface view of the map at the recommended contour level 0.019 at 50% transparency in yellow overlaid with a ribbon representation of the model coloured in blue. These images allow for the visual assessment of the quality of fit between the atomic model and the map.

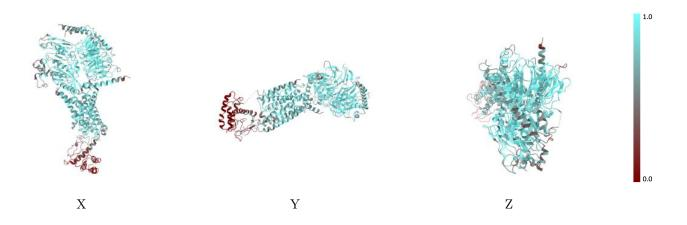


9.2 Q-score mapped to coordinate model (i)



The images above show the model with each residue coloured according its Q-score. This shows their resolvability in the map with higher Q-score values reflecting better resolvability. Please note: Q-score is calculating the resolvability of atoms, and thus high values are only expected at resolutions at which atoms can be resolved. Low Q-score values may therefore be expected for many entries.

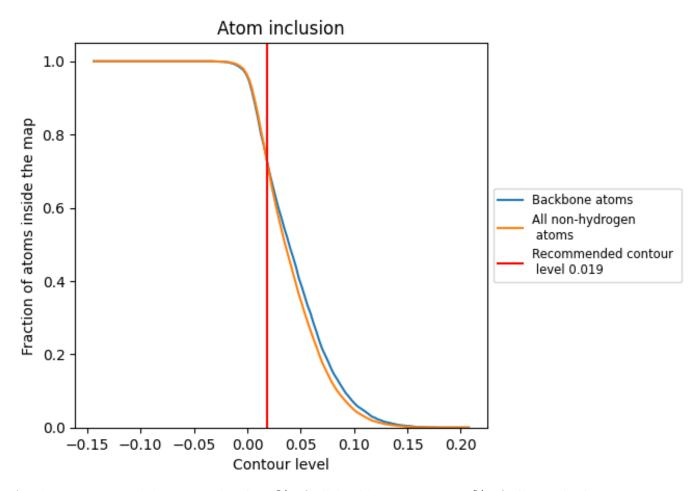
9.3 Atom inclusion mapped to coordinate model (i)



The images above show the model with each residue coloured according to its atom inclusion. This shows to what extent they are inside the map at the recommended contour level (0.019).



9.4 Atom inclusion (i)



At the recommended contour level, 72% of all backbone atoms, 72% of all non-hydrogen atoms, are inside the map.



9.5 Map-model fit summary (i)

The table lists the average atom inclusion at the recommended contour level (0.019) and Q-score for the entire model and for each chain.

Chain	Atom inclusion	Q-score
All	0.7184	0.4770
A	0.7633	0.4910
В	0.8586	0.5530
Е	0.2628	0.2680
G	0.7059	0.4760
N	0.8284	0.5190
Р	0.6610	0.4350
R	0.6561	0.4390



