

Full wwPDB X-ray Structure Validation Report (i)

Oct 3, 2023 – 02:39 AM EDT

PDB ID : 6UFF

Title : Structure of Ene-reductase 1 NostocER1 from cyanobacteria

Authors: Sandoval, B.; Jeffrey, P.D.; Hyster, T.

Deposited on : 2019-09-24

Resolution : 2.01 Å(reported)

This is a Full wwPDB X-ray Structure Validation Report for a publicly released PDB entry.

We welcome your comments at validation@mail.wwpdb.org
A user guide is available at
https://www.wwpdb.org/validation/2017/XrayValidationReportHelp
with specific help available everywhere you see the (i) symbol.

The types of validation reports are described at http://www.wwpdb.org/validation/2017/FAQs#types.

The following versions of software and data (see references (1)) were used in the production of this report:

MolProbity : FAILED

Mogul: 1.8.5 (274361), CSD as541be (2020)

Xtriage (Phenix) : 1.13

EDS : FAILED

buster-report : 1.1.7 (2018)

Percentile statistics : 20191225.v01 (using entries in the PDB archive December 25th 2019)

Ideal geometry (proteins) : Engh & Huber (2001) Ideal geometry (DNA, RNA) : Parkinson et al. (1996)

Validation Pipeline (wwPDB-VP) : 2.35.1

1 Overall quality at a glance (i)

The following experimental techniques were used to determine the structure: X-RAY DIFFRACTION

The reported resolution of this entry is 2.01 Å.

There are no overall percentile quality scores available for this entry.

MolProbity and EDS failed to run properly - the sequence quality summary graphics cannot be shown.



2 Entry composition (i)

There are 4 unique types of molecules in this entry. The entry contains 24102 atoms, of which 0 are hydrogens and 0 are deuteriums.

In the tables below, the ZeroOcc column contains the number of atoms modelled with zero occupancy, the AltConf column contains the number of residues with at least one atom in alternate conformation and the Trace column contains the number of residues modelled with at most 2 atoms.

• Molecule 1 is a protein called Ene-reductase 1.

Mol	Chain	Residues		Ato	oms			ZeroOcc	AltConf	Trace
1	A	362	Total	С	N	О	S	0	0	0
1	A	302	2790	1762	493	533	2	0	0	
1	В	358	Total	С	N	О	S	0	0	0
1	Б	390	2758	1743	488	526	1	0	0	U
1	С	362	Total	С	N	О	S	0	1	0
1		302	2791	1763	494	533	1	U	1	
1	D	362	Total	С	N	О	S	0	0	0
1	D	302	2787	1760	493	533	1		0	
1	Е	360	Total	С	N	О	S	0	0	0
1	12	300	2774	1751	491	531	1			
1	F	360	Total	С	N	О	S	0	0	0
1	I.	300	2770	1751	490	528	1		0	
1	G	358	Total	С	N	O	S	0	0	0
1	G	390	2758	1743	488	526	1	0	0	
1	Н	Н 358	Total	С	N	О	S	0	0	0
1	11	350	2758	1743	488	526	1		U	

There are 64 discrepancies between the modelled and reference sequences:

Chain	Residue	Modelled	Actual	Comment	Reference
A	403	LEU	-	expression tag	UNP Q8YVV8
A	404	GLU	-	expression tag	UNP Q8YVV8
A	405	HIS	-	expression tag	UNP Q8YVV8
A	406	HIS	-	expression tag	UNP Q8YVV8
A	407	HIS	-	expression tag	UNP Q8YVV8
A	408	HIS	-	expression tag	UNP Q8YVV8
A	409	HIS	-	expression tag	UNP Q8YVV8
A	410	HIS	-	expression tag	UNP Q8YVV8
В	403	LEU	-	expression tag	UNP Q8YVV8
В	404	GLU	-	expression tag	UNP Q8YVV8
В	405	HIS	-	expression tag	UNP Q8YVV8
В	406	HIS	-	expression tag	UNP Q8YVV8
В	407	HIS	-	expression tag	UNP Q8YVV8



 $Continued\ from\ previous\ page...$

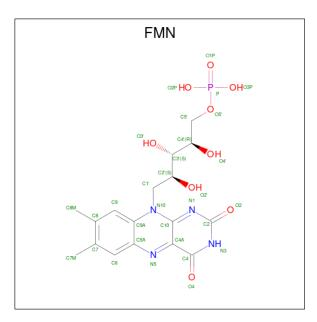
Chain	Residue	Modelled	Actual	Comment	Reference
В	408	HIS	-	expression tag	UNP Q8YVV8
В	409	HIS	-	expression tag	UNP Q8YVV8
В	410	HIS	-	expression tag	UNP Q8YVV8
С	403	LEU	-	expression tag	UNP Q8YVV8
С	404	GLU	-	expression tag	UNP Q8YVV8
С	405	HIS	-	expression tag	UNP Q8YVV8
С	406	HIS	-	expression tag	UNP Q8YVV8
С	407	HIS	-	expression tag	UNP Q8YVV8
С	408	HIS	-	expression tag	UNP Q8YVV8
С	409	HIS	-	expression tag	UNP Q8YVV8
С	410	HIS	-	expression tag	UNP Q8YVV8
D	403	LEU	-	expression tag	UNP Q8YVV8
D	404	GLU	-	expression tag	UNP Q8YVV8
D	405	HIS	-	expression tag	UNP Q8YVV8
D	406	HIS	-	expression tag	UNP Q8YVV8
D	407	HIS	-	expression tag	UNP Q8YVV8
D	408	HIS	-	expression tag	UNP Q8YVV8
D	409	HIS	-	expression tag	UNP Q8YVV8
D	410	HIS	-	expression tag	UNP Q8YVV8
Е	403	LEU	-	expression tag	UNP Q8YVV8
E	404	GLU	-	expression tag	UNP Q8YVV8
E	405	HIS	-	expression tag	UNP Q8YVV8
E	406	HIS	-	expression tag	UNP Q8YVV8
E	407	HIS	-	expression tag	UNP Q8YVV8
E	408	HIS	-	expression tag	UNP Q8YVV8
Е	409	HIS	-	expression tag	UNP Q8YVV8
Е	410	HIS	-	expression tag	UNP Q8YVV8
F	403	LEU	-	expression tag	UNP Q8YVV8
F	404	GLU	-	expression tag	UNP Q8YVV8
F	405	HIS	-	expression tag	-
F	406	HIS	-	expression tag	UNP Q8YVV8
F	407	HIS	-	expression tag	UNP Q8YVV8
F	408	HIS	-	expression tag	UNP Q8YVV8
F	409	HIS	-	expression tag	UNP Q8YVV8
F	410	HIS	-	expression tag	UNP Q8YVV8
G	403	LEU	-	expression tag	UNP Q8YVV8
G	404	GLU	-	expression tag	UNP Q8YVV8
G	405	HIS	-	expression tag	UNP Q8YVV8
G	406	HIS	-	expression tag	UNP Q8YVV8
G	407	HIS	-	expression tag	UNP Q8YVV8
G	408	HIS	-	expression tag	UNP Q8YVV8
G	409	HIS	-	expression tag	UNP Q8YVV8



 $Continued\ from\ previous\ page...$

Chain	Residue	Modelled	Actual	Comment	Reference
G	410	HIS	-	expression tag	UNP Q8YVV8
Н	403	LEU	-	expression tag	UNP Q8YVV8
Н	404	GLU	-	expression tag	UNP Q8YVV8
Н	405	HIS	-	expression tag	UNP Q8YVV8
Н	406	HIS	-	expression tag	UNP Q8YVV8
Н	407	HIS	-	expression tag	UNP Q8YVV8
Н	408	HIS	-	expression tag	UNP Q8YVV8
Н	409	HIS	-	expression tag	UNP Q8YVV8
Н	410	HIS	-	expression tag	UNP Q8YVV8

 $\bullet \ \ Molecule\ 2\ is\ FLAVIN\ MONONUCLEOTIDE\ (three-letter\ code:\ FMN)\ (formula:\ C_{17}H_{21}N_4O_9P).$



Mol	Chain	Residues		Ato	oms			ZeroOcc	AltConf	
2	Λ	1	Total	С	N	О	Р	0	0	
2	A	1	31	17	4	9	1	U	0	
2	В	1	Total	С	N	О	Р	0	0	
2	Б	1	31	17	4	9	1	U	0	
2	С	1	Total	С	N	О	Р	0	0	
		1	31	17	4	9	1	U	0	
2	D	1	Total	С	N	О	Р	0	0	
2	D		31	17	4	9	1	O	U	
2	Е	1	Total	С	N	О	Р	0	0	
2	<u> 1</u> 2	1	31	17	4	9	1	U	0	
2	F	1	Total	С	N	О	Р	0	0	
	I'	1	31	17	4	9	1	U		
2	2 G	1	Total	С	N	О	Р	0	0	
	G	1	31	17	4	9	1	U	U	



 $Continued\ from\ previous\ page...$

N	Λ ol	Chain	Residues		Ato	oms		ZeroOcc	AltConf	
	9	П	1	Total	С	N	О	Р	0	0
	2	11	1	31	17	4	9	1	U	

• Molecule 3 is CALCIUM ION (three-letter code: CA) (formula: Ca).

Mol	Chain	Residues	Atoms	ZeroOcc	AltConf
3	A	2	Total Ca 2 2	0	0
3	В	1	Total Ca 1 1	0	0
3	С	2	Total Ca 2 2	0	0
3	D	2	Total Ca 2 2	0	0
3	E	2	Total Ca 2 2	0	0
3	F	1	Total Ca 1 1	0	0
3	G	1	Total Ca 1 1	0	0
3	Н	1	Total Ca 1 1	0	0

• Molecule 4 is water.

Mol	Chain	Residues	Atoms	ZeroOcc	AltConf
4	A	208	Total O 208 208	0	0
4	В	209	Total O 209 209	0	0
4	С	239	Total O 239 239	0	0
4	D	214	Total O 214 214	0	0
4	Е	194	Total O 194 194	0	0
4	F	202	Total O 202 202	0	0
4	G	192	Total O 192 192	0	0
4	Н	198	Total O 198 198	0	0



MolProbity and EDS failed to run properly - this section is therefore empty.



3 Data and refinement statistics (i)

EDS failed to run properly - this section is therefore incomplete.

Property	Value	Source
Space group	P 1	Depositor
Cell constants	81.56Å 95.59Å 99.90Å	Depositor
a, b, c, α , β , γ	66.79° 89.91° 82.58°	Depositor
Resolution (Å)	29.52 - 2.01	Depositor
% Data completeness	97.4 (29.52-2.01)	Depositor
(in resolution range)	,	_
R_{merge}	0.10	Depositor
R_{sym}	(Not available)	Depositor
$< I/\sigma(I) > 1$	1.42 (at 2.01Å)	Xtriage
Refinement program	PHENIX	Depositor
R, R_{free}	0.173 , 0.223	Depositor
Wilson B-factor (\mathring{A}^2)	28.7	Xtriage
Anisotropy	0.075	Xtriage
L-test for twinning ²	$ < L >=0.51, < L^2>=0.35$	Xtriage
Estimated twinning fraction	No twinning to report.	Xtriage
Total number of atoms	24102	wwPDB-VP
Average B, all atoms (Å ²)	29.0	wwPDB-VP

Xtriage's analysis on translational NCS is as follows: The largest off-origin peak in the Patterson function is 13.07% of the height of the origin peak. No significant pseudotranslation is detected.

²Theoretical values of <|L|>, $<L^2>$ for acentric reflections are 0.5, 0.333 respectively for untwinned datasets, and 0.375, 0.2 for perfectly twinned datasets.



¹Intensities estimated from amplitudes.

4 Model quality (i)

4.1 Standard geometry (i)

MolProbity failed to run properly - this section is therefore empty.

4.2 Too-close contacts (i)

MolProbity failed to run properly - this section is therefore empty.

4.3 Torsion angles (i)

4.3.1 Protein backbone (i)

MolProbity failed to run properly - this section is therefore empty.

4.3.2 Protein sidechains (i)

MolProbity failed to run properly - this section is therefore empty.

4.3.3 RNA (i)

MolProbity failed to run properly - this section is therefore empty.

4.4 Non-standard residues in protein, DNA, RNA chains (i)

There are no non-standard protein/DNA/RNA residues in this entry.

4.5 Carbohydrates (i)

There are no monosaccharides in this entry.

4.6 Ligand geometry (i)

Of 20 ligands modelled in this entry, 12 are monoatomic - leaving 8 for Mogul analysis.

In the following table, the Counts columns list the number of bonds (or angles) for which Mogul statistics could be retrieved, the number of bonds (or angles) that are observed in the model and the number of bonds (or angles) that are defined in the Chemical Component Dictionary. The Link column lists molecule types, if any, to which the group is linked. The Z score for a bond



length (or angle) is the number of standard deviations the observed value is removed from the expected value. A bond length (or angle) with |Z| > 2 is considered an outlier worth inspection. RMSZ is the root-mean-square of all Z scores of the bond lengths (or angles).

Mol	Tuno	Chain	Res	Link	Во	ond leng	ths	Bond angles		
WIOI	Type	Chain	nes	Lilik	Counts	RMSZ	# Z > 2	Counts	RMSZ	# Z > 2
2	FMN	G	501	-	33,33,33	1.09	2 (6%)	48,50,50	1.36	8 (16%)
2	FMN	A	501	-	33,33,33	1.04	2 (6%)	48,50,50	1.28	9 (18%)
2	FMN	В	501	-	33,33,33	1.13	2 (6%)	48,50,50	1.19	6 (12%)
2	FMN	Е	501	-	33,33,33	1.07	2 (6%)	48,50,50	1.21	8 (16%)
2	FMN	D	501	-	33,33,33	1.08	2 (6%)	48,50,50	1.21	8 (16%)
2	FMN	С	501	-	33,33,33	1.13	2 (6%)	48,50,50	1.30	8 (16%)
2	FMN	Н	501	-	33,33,33	1.07	2 (6%)	48,50,50	1.26	9 (18%)
2	FMN	F	501	-	33,33,33	1.09	2 (6%)	48,50,50	1.26	8 (16%)

In the following table, the Chirals column lists the number of chiral outliers, the number of chiral centers analysed, the number of these observed in the model and the number defined in the Chemical Component Dictionary. Similar counts are reported in the Torsion and Rings columns. '-' means no outliers of that kind were identified.

Mol	Type	Chain	Res	Link	Chirals	Torsions	Rings
2	FMN	G	501	-	-	1/18/18/18	0/3/3/3
2	FMN	A	501	_	-	1/18/18/18	0/3/3/3
2	FMN	В	501	-	-	1/18/18/18	0/3/3/3
2	FMN	E	501	_	-	1/18/18/18	0/3/3/3
2	FMN	D	501	_	-	1/18/18/18	0/3/3/3
2	FMN	С	501	-	-	1/18/18/18	0/3/3/3
2	FMN	Н	501	-	-	1/18/18/18	0/3/3/3
2	FMN	F	501	-	-	1/18/18/18	0/3/3/3

All (16) bond length outliers are listed below:

Mol	Chain	Res	Type	Atoms	\mathbf{Z}	$\operatorname{Observed}(\operatorname{\AA})$	$Ideal(\AA)$
2	С	501	FMN	C4A-N5	4.13	1.38	1.30
2	В	501	FMN	C4A-N5	4.07	1.38	1.30
2	F	501	FMN	C4A-N5	3.98	1.38	1.30
2	D	501	FMN	C4A-N5	3.71	1.38	1.30
2	Е	501	FMN	C4A-N5	3.70	1.37	1.30
2	Н	501	FMN	C4A-N5	3.66	1.37	1.30
2	G	501	FMN	C4A-N5	3.60	1.37	1.30
2	A	501	FMN	C4A-N5	3.48	1.37	1.30
2	В	501	FMN	C10-N1	2.90	1.39	1.33
2	D	501	FMN	C10-N1	2.57	1.38	1.33



 $Continued\ from\ previous\ page...$

Mol	Chain	Res	Type	Atoms	Z	$\operatorname{Observed}(\text{\AA})$	$Ideal(\AA)$
2	G	501	FMN	C10-N1	2.53	1.38	1.33
2	A	501	FMN	C10-N1	2.40	1.38	1.33
2	Е	501	FMN	C10-N1	2.39	1.38	1.33
2	F	501	FMN	C10-N1	2.37	1.38	1.33
2	С	501	FMN	C10-N1	2.35	1.38	1.33
2	Н	501	FMN	C10-N1	2.31	1.37	1.33

All (64) bond angle outliers are listed below:

2 G 501 FMN C4-N3-C2 -3.43 119.30 125.64 2 A 501 FMN C4-N3-C2 -3.00 120.10 125.64 2 F 501 FMN C4-N3-C2 -2.99 120.12 125.64 2 H 501 FMN C4-N3-C2 -2.93 120.23 125.64 2 D 501 FMN C4-N3-C2 -2.93 120.23 125.64 2 D 501 FMN C4-N3-C2 -2.85 120.38 125.64 2 C 501 FMN C4-N3-C2 -2.85 120.38 125.64 2 C 501 FMN C4-C5A-N5 -2.83 119.35 122.43 2 G 501 FMN C4A-C4-N3 2.78 120.25 113.19 2 D 501 FMN C4A-C4-N3 2.73 120.50 116.48 2 E 501 FMN	Mol	Chain	Res	Type	Atoms	Z	$Observed(^o)$	$\operatorname{Ideal}({}^{o})$
2 F 501 FMN C4-N3-C2 -2.99 120.12 125.64 2 H 501 FMN C4-N3-C2 -2.94 120.21 125.64 2 D 501 FMN C4-N3-C2 -2.93 120.23 125.64 2 C 501 FMN C4-N3-C2 -2.85 120.38 125.64 2 C 501 FMN C4-N3-C2 -2.85 120.38 125.64 2 C 501 FMN C4-N3-C2 -2.85 120.38 125.64 2 C 501 FMN C4A-C3-N5 -2.83 119.35 122.43 2 G 501 FMN C4A-C4-N3 2.78 120.25 113.19 2 D 501 FMN O4-C4-C4A -2.78 119.23 126.60 2 E 501 FMN C4A-C3-C2-7.73 120.50 116.48 2 B 501 FMN <t< td=""><td>2</td><td>G</td><td>501</td><td></td><td>C4-N3-C2</td><td>-3.43</td><td>119.30</td><td>125.64</td></t<>	2	G	501		C4-N3-C2	-3.43	119.30	125.64
2 H 501 FMN C4-N3-C2 -2.94 120.21 125.64 2 D 501 FMN C4-N3-C2 -2.93 120.23 125.64 2 C 501 FMN C4-N3-C2 -2.85 120.38 125.64 2 C 501 FMN C4A-C3-N5 -2.83 119.35 122.43 2 G 501 FMN C4A-C4-N3 2.78 120.25 113.19 2 D 501 FMN C4A-C4-A -2.78 119.23 126.60 2 E 501 FMN C4A-C10-N10 2.75 120.50 116.48 2 E 501 FMN C4-N3-C2 -2.73 120.59 125.64 2 E 501 FMN C4-N3-C2 -2.73 120.59 125.64 2 B 501 FMN C4-N3-C2 -2.73 120.59 125.64 2 B 501 F	2	A	501	FMN	C4-N3-C2	-3.00	120.10	125.64
2 D 501 FMN C4-N3-C2 -2.93 120.23 125.64 2 C 501 FMN C4-N3-C2 -2.85 120.38 125.64 2 C 501 FMN C4A-C5A-N5 -2.83 119.35 122.43 2 G 501 FMN C4A-C4-N3 2.78 120.25 113.19 2 D 501 FMN O4-C4-C4A -2.78 119.23 126.60 2 E 501 FMN C4A-C10-N10 2.75 120.50 116.48 2 E 501 FMN C4-N3-C2 -2.73 120.50 125.64 2 E 501 FMN C4-N3-C2 -2.73 120.60 125.64 2 B 501 FMN C4-N3-C2 -2.73 120.60 125.64 2 B 501 FMN C10-C4A-N5 -2.70 119.12 124.86 2 H 501 <	2	F	501	FMN	C4-N3-C2	-2.99	120.12	125.64
2 C 501 FMN C4-N3-C2 -2.85 120.38 125.64 2 C 501 FMN C9A-C5A-N5 -2.83 119.35 122.43 2 G 501 FMN C4A-C4-N3 2.78 120.25 113.19 2 D 501 FMN O4-C4-C4A -2.78 119.23 126.60 2 E 501 FMN C4A-C10-N10 2.75 120.50 116.48 2 E 501 FMN C4A-C10-N10 2.75 120.50 125.64 2 E 501 FMN C4A-S3-C2 -2.73 120.60 125.64 2 B 501 FMN C4-N3-C2 -2.73 120.60 125.64 2 B 501 FMN C10-C4A-N5 -2.70 119.12 124.86 2 H 501 FMN C4A-C10-N10 2.64 120.34 116.48 2 G 501	2	Н	501	FMN	C4-N3-C2	-2.94	120.21	125.64
2 C 501 FMN C9A-C5A-N5 -2.83 119.35 122.43 2 G 501 FMN C4A-C4-N3 2.78 120.25 113.19 2 D 501 FMN O4-C4-C4A -2.78 119.23 126.60 2 E 501 FMN C4A-C10-N10 2.75 120.50 116.48 2 E 501 FMN C4A-C10-N10 2.75 120.50 116.48 2 E 501 FMN C4A-C2-C2 -2.73 120.60 125.64 2 B 501 FMN C4-N3-C2 -2.73 120.60 125.64 2 G 501 FMN C10-C4A-N5 -2.70 119.12 124.86 2 H 501 FMN C4A-C10-N10 2.64 120.34 116.48 2 G 501 FMN C10-C4A-N5 -2.64 119.26 124.86 2 H 501	2	D	501	FMN	C4-N3-C2	-2.93	120.23	125.64
2 G 501 FMN C4A-C4-N3 2.78 120.25 113.19 2 D 501 FMN O4-C4-C4A -2.78 119.23 126.60 2 E 501 FMN C4A-C10-N10 2.75 120.50 116.48 2 E 501 FMN C4-N3-C2 -2.73 120.59 125.64 2 B 501 FMN C4-N3-C2 -2.73 120.60 125.64 2 G 501 FMN C4-N3-C2 -2.73 120.60 125.64 2 G 501 FMN C10-C4A-N5 -2.70 119.12 124.86 2 H 501 FMN C4A-C4A -2.67 119.51 126.60 2 A 501 FMN C4A-C10-N10 2.64 120.34 116.48 2 G 501 FMN C10-C4A-N5 -2.64 119.26 124.86 2 H 501	2	С	501	FMN	C4-N3-C2	-2.85	120.38	125.64
2 D 501 FMN O4-C4-C4A -2.78 119.23 126.60 2 E 501 FMN C4A-C10-N10 2.75 120.50 116.48 2 E 501 FMN C4-N3-C2 -2.73 120.59 125.64 2 B 501 FMN C4-N3-C2 -2.73 120.60 125.64 2 B 501 FMN C4-N3-C2 -2.73 120.60 125.64 2 G 501 FMN C10-C4A-N5 -2.70 119.12 124.86 2 H 501 FMN C4A-C10-N10 2.64 120.34 116.48 2 G 501 FMN C4A-C10-N10 2.64 120.34 116.48 2 E 501 FMN C10-C4A-N5 -2.64 119.26 124.86 2 H 501 FMN C10-C4A-N5 -2.62 119.29 124.86 2 F 501	2	С	501	FMN	C9A-C5A-N5	-2.83	119.35	122.43
2 E 501 FMN C4A-C10-N10 2.75 120.50 116.48 2 E 501 FMN C4-N3-C2 -2.73 120.59 125.64 2 B 501 FMN C4-N3-C2 -2.73 120.60 125.64 2 G 501 FMN C10-C4A-N5 -2.70 119.12 124.86 2 H 501 FMN C4C4-C4A -2.67 119.51 126.60 2 A 501 FMN C4A-C10-N10 2.64 120.34 116.48 2 G 501 FMN C4A-C10-N10 2.64 120.34 116.48 2 E 501 FMN C10-C4A-N5 -2.64 119.26 124.86 2 H 501 FMN C4A-C10-N10 2.64 120.33 116.48 2 F 501 FMN C10-C4A-N5 -2.62 119.29 124.86 2 B 501	2	G	501	FMN	C4A-C4-N3	2.78	120.25	113.19
2 E 501 FMN C4-N3-C2 -2.73 120.59 125.64 2 B 501 FMN C4-N3-C2 -2.73 120.60 125.64 2 G 501 FMN C10-C4A-N5 -2.70 119.12 124.86 2 H 501 FMN C4C4-C4A -2.67 119.51 126.60 2 A 501 FMN C4A-C10-N10 2.64 120.34 116.48 2 G 501 FMN C4A-C10-N10 2.64 120.34 116.48 2 E 501 FMN C10-C4A-N5 -2.64 119.26 124.86 2 H 501 FMN C10-C4A-N5 -2.62 119.29 124.86 2 F 501 FMN C10-C4A-N5 -2.62 119.83 113.19 2 B 501 FMN C4A-C4-N3 2.62 119.83 113.19 2 B 501	2	D	501	FMN	O4-C4-C4A	-2.78	119.23	126.60
2 B 501 FMN C4-N3-C2 -2.73 120.60 125.64 2 G 501 FMN C10-C4A-N5 -2.70 119.12 124.86 2 H 501 FMN O4-C4-C4A -2.67 119.51 126.60 2 A 501 FMN C4A-C10-N10 2.64 120.34 116.48 2 G 501 FMN C4A-C10-N10 2.64 120.34 116.48 2 E 501 FMN C10-C4A-N5 -2.64 119.26 124.86 2 H 501 FMN C10-C4A-N5 -2.64 119.26 124.86 2 H 501 FMN C10-C4A-N5 -2.62 119.29 124.86 2 F 501 FMN C10-C4A-N5 -2.62 119.83 113.19 2 B 501 FMN C9A-C5A-N5 -2.60 119.61 122.43 2 G 501	2	Е	501	FMN	C4A-C10-N10	2.75	120.50	116.48
2 G 501 FMN C10-C4A-N5 -2.70 119.12 124.86 2 H 501 FMN O4-C4-C4A -2.67 119.51 126.60 2 A 501 FMN C4A-C10-N10 2.64 120.34 116.48 2 G 501 FMN C4A-C10-N10 2.64 120.34 116.48 2 E 501 FMN C10-C4A-N5 -2.64 119.26 124.86 2 H 501 FMN C4A-C10-N10 2.64 120.33 116.48 2 F 501 FMN C4A-C10-N10 2.64 120.33 116.48 2 F 501 FMN C10-C4A-N5 -2.62 119.29 124.86 2 B 501 FMN C4A-C4-N3 2.62 119.83 113.19 2 B 501 FMN C9A-C5A-N5 -2.60 119.61 122.43 2 G 501	2	Е	501	FMN	C4-N3-C2	-2.73	120.59	125.64
2 H 501 FMN O4-C4-C4A -2.67 119.51 126.60 2 A 501 FMN C4A-C10-N10 2.64 120.34 116.48 2 G 501 FMN C4A-C10-N10 2.64 120.34 116.48 2 E 501 FMN C10-C4A-N5 -2.64 119.26 124.86 2 H 501 FMN C4A-C10-N10 2.64 120.33 116.48 2 F 501 FMN C10-C4A-N5 -2.62 119.29 124.86 2 F 501 FMN C10-C4A-N5 -2.62 119.29 124.86 2 B 501 FMN C4A-C4-N3 2.62 119.83 113.19 2 B 501 FMN C9A-C5A-N5 -2.60 119.61 122.43 2 G 501 FMN C4A-C4-A -2.59 119.72 126.60 2 D 501	2	В	501	FMN	C4-N3-C2	-2.73	120.60	125.64
2 A 501 FMN C4A-C10-N10 2.64 120.34 116.48 2 G 501 FMN C4A-C10-N10 2.64 120.34 116.48 2 E 501 FMN C10-C4A-N5 -2.64 119.26 124.86 2 H 501 FMN C4A-C10-N10 2.64 120.33 116.48 2 F 501 FMN C10-C4A-N5 -2.62 119.29 124.86 2 B 501 FMN C10-C4A-N5 -2.62 119.29 124.86 2 B 501 FMN C4A-C4-N3 2.62 119.83 113.19 2 B 501 FMN C4A-C4-N3 2.62 119.83 113.19 2 B 501 FMN C9A-C5A-N5 -2.60 119.61 122.43 2 G 501 FMN C4A-C4-N3 2.58 119.72 126.60 2 D 501	2	G	501	FMN	C10-C4A-N5	-2.70	119.12	124.86
2 G 501 FMN C4A-C10-N10 2.64 120.34 116.48 2 E 501 FMN C10-C4A-N5 -2.64 119.26 124.86 2 H 501 FMN C4A-C10-N10 2.64 120.33 116.48 2 F 501 FMN C10-C4A-N5 -2.62 119.29 124.86 2 B 501 FMN C4A-C4-N3 2.62 119.83 113.19 2 B 501 FMN C4A-C4-N3 2.62 119.83 113.19 2 B 501 FMN C4A-C4-N3 2.62 119.83 113.19 2 B 501 FMN C9A-C5A-N5 -2.60 119.61 122.43 2 G 501 FMN O4-C4-C4A -2.59 119.72 126.60 2 D 501 FMN C4A-C4-N3 2.58 119.75 113.19 2 C 501	2	Н	501	FMN	O4-C4-C4A	-2.67	119.51	126.60
2 E 501 FMN C10-C4A-N5 -2.64 119.26 124.86 2 H 501 FMN C4A-C10-N10 2.64 120.33 116.48 2 F 501 FMN C10-C4A-N5 -2.62 119.29 124.86 2 B 501 FMN C4A-C4-N3 2.62 119.83 113.19 2 B 501 FMN C9A-C5A-N5 -2.60 119.61 122.43 2 G 501 FMN O4-C4-C4A -2.59 119.72 126.60 2 D 501 FMN C4A-C4-N3 2.58 119.75 113.19 2 C 501 FMN C4A-C4-N3 2.57 119.72 113.19 2 A 501 FMN C10-C4A-N5 -2.57 119.41 124.86 2 F 501 FMN C4A-C10-N10 2.56 120.23 116.48 2 F 501	2	A	501	FMN	C4A-C10-N10	2.64	120.34	116.48
2 H 501 FMN C4A-C10-N10 2.64 120.33 116.48 2 F 501 FMN C10-C4A-N5 -2.62 119.29 124.86 2 B 501 FMN C4A-C4-N3 2.62 119.83 113.19 2 B 501 FMN C9A-C5A-N5 -2.60 119.61 122.43 2 G 501 FMN C9A-C5A-N5 -2.60 119.61 122.43 2 G 501 FMN O4-C4-C4A -2.59 119.72 126.60 2 D 501 FMN C4A-C4-N3 2.58 119.75 113.19 2 C 501 FMN C4A-C4-N3 2.57 119.72 113.19 2 A 501 FMN C10-C4A-N5 -2.57 119.41 124.86 2 F 501 FMN C4A-C10-N10 2.56 120.23 116.48 2 F 501	2	G	501	FMN	C4A-C10-N10	2.64	120.34	116.48
2 F 501 FMN C10-C4A-N5 -2.62 119.29 124.86 2 B 501 FMN C4A-C4-N3 2.62 119.83 113.19 2 B 501 FMN C9A-C5A-N5 -2.60 119.61 122.43 2 G 501 FMN O4-C4-C4A -2.59 119.72 126.60 2 D 501 FMN C4A-C4-N3 2.58 119.75 113.19 2 C 501 FMN C4A-C4-N3 2.57 119.72 113.19 2 A 501 FMN C10-C4A-N5 -2.57 119.41 124.86 2 F 501 FMN C4A-C10-N10 2.56 120.23 116.48 2 B 501 FMN C10-C4A-N5 -2.55 119.44 124.86 2 F 501 FMN C4A-C10-N10 2.51 120.14 116.48 2 C 501	2	Е	501	FMN	C10-C4A-N5	-2.64	119.26	124.86
2 B 501 FMN C4A-C4-N3 2.62 119.83 113.19 2 B 501 FMN C9A-C5A-N5 -2.60 119.61 122.43 2 G 501 FMN O4-C4-C4A -2.59 119.72 126.60 2 D 501 FMN C4A-C4-N3 2.58 119.75 113.19 2 C 501 FMN C4A-C4-N3 2.57 119.72 113.19 2 A 501 FMN C10-C4A-N5 -2.57 119.41 124.86 2 F 501 FMN C4A-C10-N10 2.56 120.23 116.48 2 B 501 FMN C10-C4A-N5 -2.55 119.44 124.86 2 F 501 FMN O4-C4-C4A -2.55 119.85 126.60 2 C 501 FMN C4A-C10-N10 2.51 120.14 116.48 2 C 501 FMN C10-C4A-N5 -2.50 119.55 124.86 2 F <td>2</td> <td>Н</td> <td>501</td> <td>FMN</td> <td>C4A-C10-N10</td> <td>2.64</td> <td>120.33</td> <td>116.48</td>	2	Н	501	FMN	C4A-C10-N10	2.64	120.33	116.48
2 B 501 FMN C9A-C5A-N5 -2.60 119.61 122.43 2 G 501 FMN O4-C4-C4A -2.59 119.72 126.60 2 D 501 FMN C4A-C4-N3 2.58 119.75 113.19 2 C 501 FMN C4A-C4-N3 2.57 119.72 113.19 2 A 501 FMN C10-C4A-N5 -2.57 119.41 124.86 2 F 501 FMN C4A-C10-N10 2.56 120.23 116.48 2 B 501 FMN C10-C4A-N5 -2.55 119.44 124.86 2 F 501 FMN O4-C4-C4A -2.55 119.85 126.60 2 C 501 FMN C4A-C10-N10 2.51 120.14 116.48 2 C 501 FMN C10-C4A-N5 -2.50 119.55 124.86 2 F 501 FMN C4A-C4-N3 2.49 119.51 113.19	2	F	501	FMN	C10-C4A-N5	-2.62	119.29	124.86
2 G 501 FMN O4-C4-C4A -2.59 119.72 126.60 2 D 501 FMN C4A-C4-N3 2.58 119.75 113.19 2 C 501 FMN C4A-C4-N3 2.57 119.72 113.19 2 A 501 FMN C10-C4A-N5 -2.57 119.41 124.86 2 F 501 FMN C4A-C10-N10 2.56 120.23 116.48 2 B 501 FMN C10-C4A-N5 -2.55 119.44 124.86 2 F 501 FMN O4-C4-C4A -2.55 119.85 126.60 2 C 501 FMN C4A-C10-N10 2.51 120.14 116.48 2 C 501 FMN C10-C4A-N5 -2.50 119.55 124.86 2 F 501 FMN C4A-C4-N3 2.49 119.51 113.19	2	В	501	FMN	C4A-C4-N3	2.62	119.83	113.19
2 D 501 FMN C4A-C4-N3 2.58 119.75 113.19 2 C 501 FMN C4A-C4-N3 2.57 119.72 113.19 2 A 501 FMN C10-C4A-N5 -2.57 119.41 124.86 2 F 501 FMN C4A-C10-N10 2.56 120.23 116.48 2 B 501 FMN C10-C4A-N5 -2.55 119.44 124.86 2 F 501 FMN O4-C4-C4A -2.55 119.85 126.60 2 C 501 FMN C4A-C10-N10 2.51 120.14 116.48 2 C 501 FMN C10-C4A-N5 -2.50 119.55 124.86 2 F 501 FMN C4A-C4-N3 2.49 119.51 113.19	2	В	501	FMN	C9A-C5A-N5	-2.60	119.61	122.43
2 C 501 FMN C4A-C4-N3 2.57 119.72 113.19 2 A 501 FMN C10-C4A-N5 -2.57 119.41 124.86 2 F 501 FMN C4A-C10-N10 2.56 120.23 116.48 2 B 501 FMN C10-C4A-N5 -2.55 119.44 124.86 2 F 501 FMN O4-C4-C4A -2.55 119.85 126.60 2 C 501 FMN C4A-C10-N10 2.51 120.14 116.48 2 C 501 FMN C10-C4A-N5 -2.50 119.55 124.86 2 F 501 FMN C4A-C4-N3 2.49 119.51 113.19	2	G	501	FMN	O4-C4-C4A	-2.59	119.72	126.60
2 A 501 FMN C10-C4A-N5 -2.57 119.41 124.86 2 F 501 FMN C4A-C10-N10 2.56 120.23 116.48 2 B 501 FMN C10-C4A-N5 -2.55 119.44 124.86 2 F 501 FMN O4-C4-C4A -2.55 119.85 126.60 2 C 501 FMN C4A-C10-N10 2.51 120.14 116.48 2 C 501 FMN C10-C4A-N5 -2.50 119.55 124.86 2 F 501 FMN C4A-C4-N3 2.49 119.51 113.19	2	D	501	FMN	C4A-C4-N3	2.58	119.75	113.19
2 F 501 FMN C4A-C10-N10 2.56 120.23 116.48 2 B 501 FMN C10-C4A-N5 -2.55 119.44 124.86 2 F 501 FMN O4-C4-C4A -2.55 119.85 126.60 2 C 501 FMN C4A-C10-N10 2.51 120.14 116.48 2 C 501 FMN C10-C4A-N5 -2.50 119.55 124.86 2 F 501 FMN C4A-C4-N3 2.49 119.51 113.19	2	С	501	FMN	C4A-C4-N3	2.57	119.72	113.19
2 B 501 FMN C10-C4A-N5 -2.55 119.44 124.86 2 F 501 FMN O4-C4-C4A -2.55 119.85 126.60 2 C 501 FMN C4A-C10-N10 2.51 120.14 116.48 2 C 501 FMN C10-C4A-N5 -2.50 119.55 124.86 2 F 501 FMN C4A-C4-N3 2.49 119.51 113.19	2	A	501	FMN	C10-C4A-N5	-2.57	119.41	124.86
2 F 501 FMN O4-C4-C4A -2.55 119.85 126.60 2 C 501 FMN C4A-C10-N10 2.51 120.14 116.48 2 C 501 FMN C10-C4A-N5 -2.50 119.55 124.86 2 F 501 FMN C4A-C4-N3 2.49 119.51 113.19		F	501	FMN	C4A-C10-N10	2.56	120.23	116.48
2 C 501 FMN C4A-C10-N10 2.51 120.14 116.48 2 C 501 FMN C10-C4A-N5 -2.50 119.55 124.86 2 F 501 FMN C4A-C4-N3 2.49 119.51 113.19	2	В	501	FMN	C10-C4A-N5	-2.55	119.44	124.86
2 C 501 FMN C10-C4A-N5 -2.50 119.55 124.86 2 F 501 FMN C4A-C4-N3 2.49 119.51 113.19	2	F	501	FMN	O4-C4-C4A	-2.55	119.85	126.60
2 F 501 FMN C4A-C4-N3 2.49 119.51 113.19	2	С	501	FMN	C4A-C10-N10	2.51	120.14	116.48
	2	С	501	FMN	C10-C4A-N5	-2.50	119.55	124.86
2 H 501 FMN C4A-C4-N3 2.46 119.44 113.19		F	501			2.49	119.51	113.19
	2	Н	501	FMN	C4A-C4-N3	2.46	119.44	113.19



 $Continued\ from\ previous\ page...$

Mol	Chain	Res	Type	Atoms	\mathbf{Z}	$Observed(^o)$	$\operatorname{Ideal}({}^{o})$
2	С	501	FMN	O4-C4-C4A	-2.46	120.09	126.60
2	G	501	FMN	C9A-C5A-N5	-2.44	119.78	122.43
2	A	501	FMN	C4A-C4-N3	2.44	119.38	113.19
2	A	501	FMN	O4-C4-C4A	-2.42	120.17	126.60
2	G	501	FMN	C4A-C10-N1	-2.40	119.17	124.73
2	Е	501	FMN	C4A-C10-N1	-2.36	119.26	124.73
2	D	501	FMN	C4A-C10-N10	2.34	119.90	116.48
2	Е	501	FMN	C4A-C4-N3	2.33	119.11	113.19
2	A	501	FMN	C4A-C10-N1	-2.32	119.36	124.73
2	D	501	FMN	C4A-C10-N1	-2.31	119.36	124.73
2	Н	501	FMN	C10-C4A-N5	-2.30	119.97	124.86
2	D	501	FMN	C10-C4A-N5	-2.29	120.00	124.86
2	В	501	FMN	C4A-C10-N10	2.27	119.79	116.48
2	F	501	FMN	C9A-C5A-N5	-2.25	119.99	122.43
2	Е	501	FMN	C4-C4A-C10	2.24	120.55	116.79
2	F	501	FMN	C4A-C10-N1	-2.24	119.54	124.73
2	A	501	FMN	C9A-C5A-N5	-2.23	120.00	122.43
2	С	501	FMN	C5A-C9A-N10	2.23	120.25	117.95
2	A	501	FMN	C4-C4A-C10	2.21	120.50	116.79
2	Е	501	FMN	C9A-C5A-N5	-2.20	120.04	122.43
2	Н	501	FMN	C9A-C5A-N5	-2.20	120.04	122.43
2	Е	501	FMN	O4-C4-C4A	-2.18	120.81	126.60
2	В	501	FMN	C4A-C10-N1	-2.13	119.79	124.73
2	F	501	FMN	C4-C4A-C10	2.12	120.35	116.79
2	D	501	FMN	C9A-C5A-N5	-2.11	120.14	122.43
2	Н	501	FMN	C1'-C2'-C3'	2.10	115.65	109.79
2	Н	501	FMN	C4-C4A-C10	2.08	120.29	116.79
2	Н	501	FMN	C4A-C10-N1	-2.07	119.93	124.73
2	D	501	FMN	C4-C4A-C10	2.06	120.25	116.79
2	G	501	FMN	C4-C4A-C10	2.05	120.23	116.79
2	С	501	FMN	C4A-C10-N1	-2.04	119.99	124.73
2	A	501	FMN	C1'-C2'-C3'	2.00	115.39	109.79

There are no chirality outliers.

All (8) torsion outliers are listed below:

Mol	Chain	Res	Type	Atoms
2	С	501	FMN	C4'-C5'-O5'-P
2	Е	501	FMN	C4'-C5'-O5'-P
2	G	501	FMN	C4'-C5'-O5'-P
2	A	501	FMN	C4'-C5'-O5'-P
2	В	501	FMN	C4'-C5'-O5'-P



Continued from previous page...

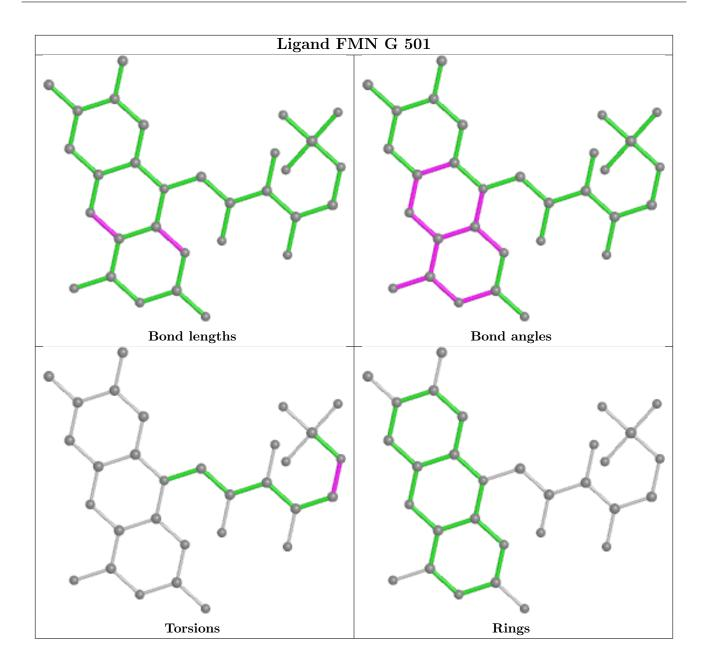
Mol	Chain	Res	Type	Atoms
2	D	501	FMN	C4'-C5'-O5'-P
2	F	501	FMN	C4'-C5'-O5'-P
2	Н	501	FMN	C4'-C5'-O5'-P

There are no ring outliers.

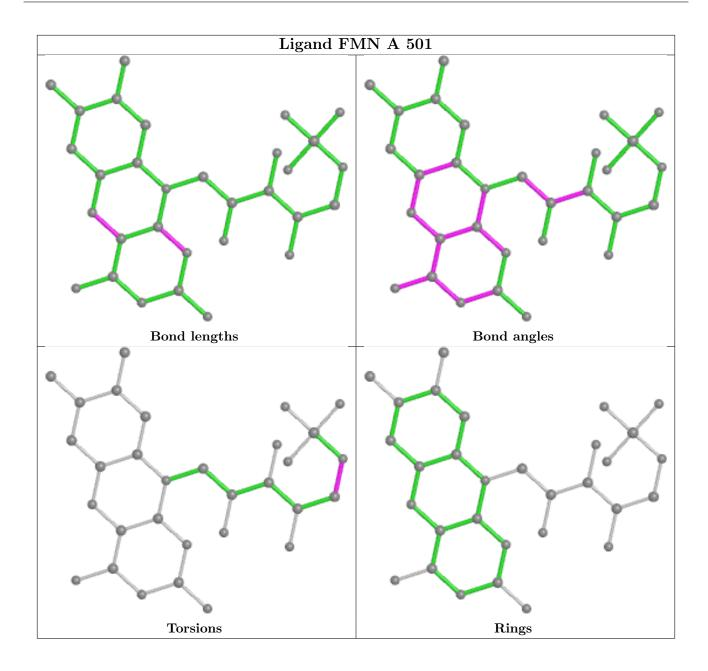
No monomer is involved in short contacts.

The following is a two-dimensional graphical depiction of Mogul quality analysis of bond lengths, bond angles, torsion angles, and ring geometry for all instances of the Ligand of Interest. In addition, ligands with molecular weight > 250 and outliers as shown on the validation Tables will also be included. For torsion angles, if less then 5% of the Mogul distribution of torsion angles is within 10 degrees of the torsion angle in question, then that torsion angle is considered an outlier. Any bond that is central to one or more torsion angles identified as an outlier by Mogul will be highlighted in the graph. For rings, the root-mean-square deviation (RMSD) between the ring in question and similar rings identified by Mogul is calculated over all ring torsion angles. If the average RMSD is greater than 60 degrees and the minimal RMSD between the ring in question and any Mogul-identified rings is also greater than 60 degrees, then that ring is considered an outlier. The outliers are highlighted in purple. The color gray indicates Mogul did not find sufficient equivalents in the CSD to analyse the geometry.

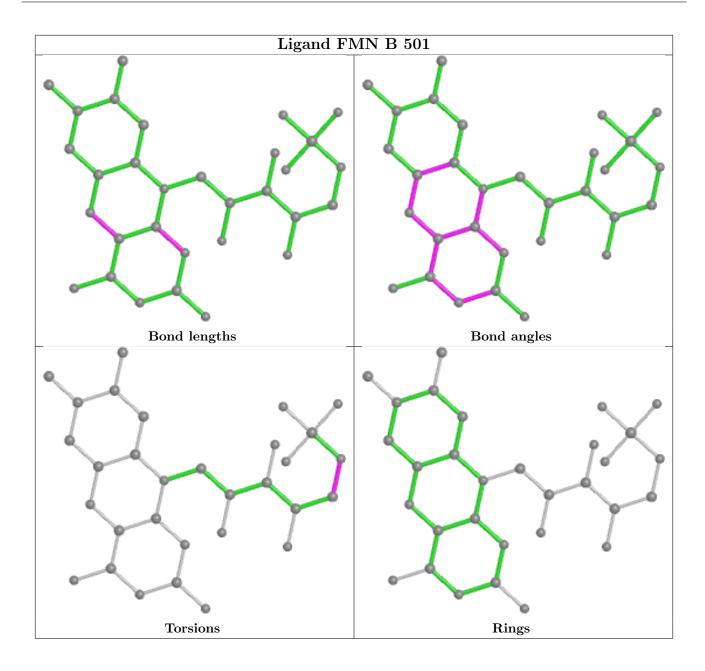




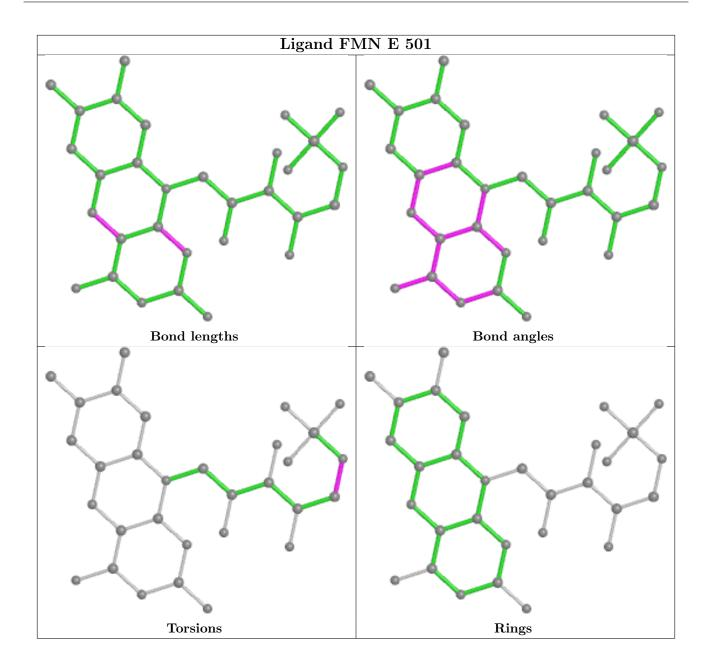




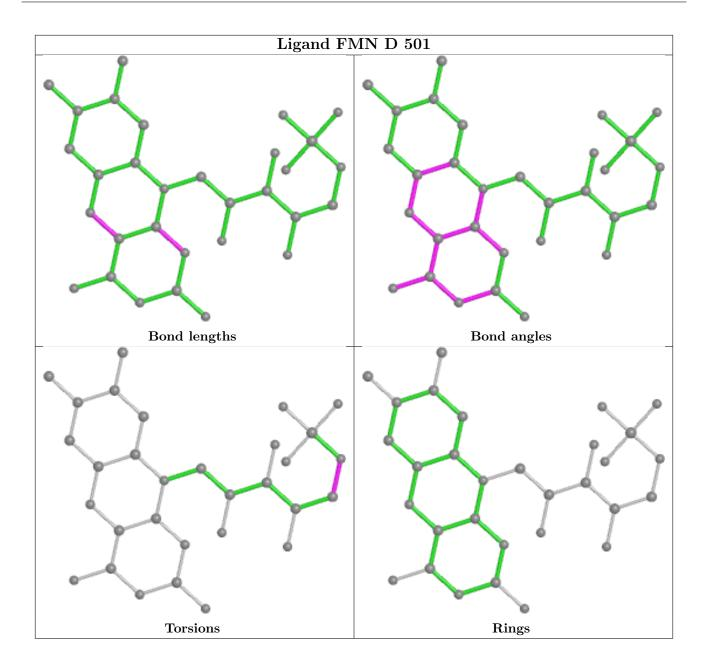




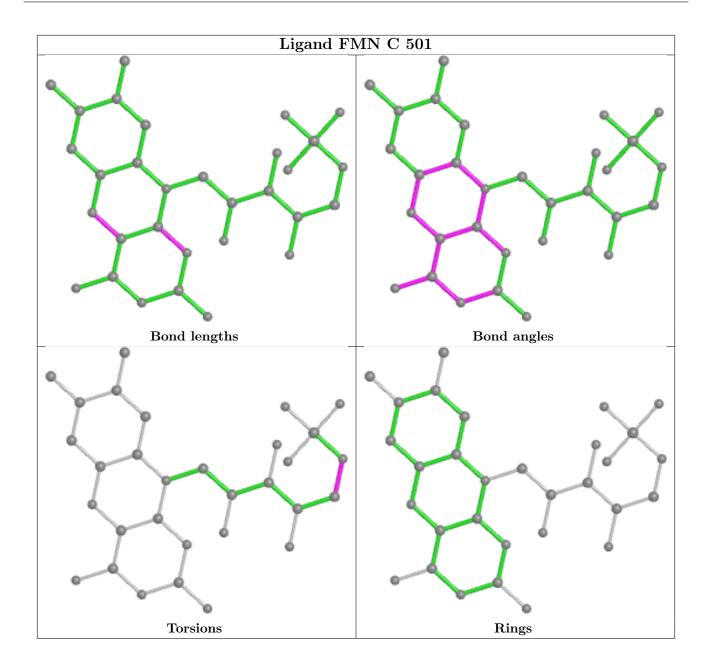




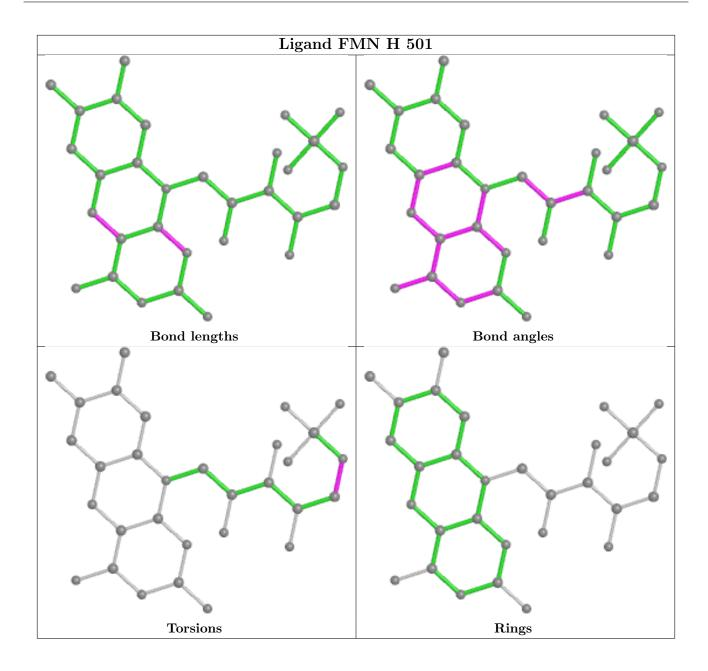




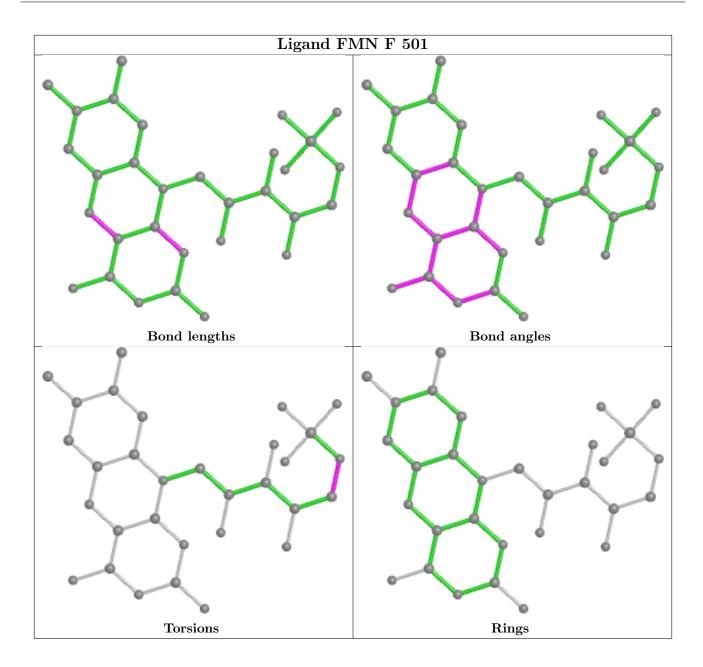












4.7 Other polymers (i)

There are no such residues in this entry.

4.8 Polymer linkage issues (i)

There are no chain breaks in this entry.



5 Fit of model and data (i)

5.1 Protein, DNA and RNA chains (i)

EDS failed to run properly - this section is therefore empty.

5.2 Non-standard residues in protein, DNA, RNA chains (i)

EDS failed to run properly - this section is therefore empty.

5.3 Carbohydrates (i)

EDS failed to run properly - this section is therefore empty.

5.4 Ligands (i)

EDS failed to run properly - this section is therefore empty.

5.5 Other polymers (i)

EDS failed to run properly - this section is therefore empty.

