

Full wwPDB X-ray Structure Validation Report (i)

Mar 2, 2024 - 10:30 PM EST

PDB ID : 5VM5

Title: Engineered tryptophan synthase b-subunit from Pyrococcus furiosus,

PfTrpB2B9, with Ser bound

Authors: Buller, A.R.; van Roye, P.

Deposited on : 2017-04-26

Resolution : 1.67 Å(reported)

This is a Full wwPDB X-ray Structure Validation Report for a publicly released PDB entry.

We welcome your comments at validation@mail.wwpdb.orgA user guide is available at

https://www.wwpdb.org/validation/2017/XrayValidationReportHelp with specific help available everywhere you see the (i) symbol.

The types of validation reports are described at http://www.wwpdb.org/validation/2017/FAQs#types.

The following versions of software and data (see references (1)) were used in the production of this report:

MolProbity: 4.02b-467

Mogul : 1.8.5 (274361), CSD as541be (2020)

Xtriage (Phenix) : 1.13

EDS : 2.36

buster-report : 1.1.7 (2018)

Percentile statistics : 20191225.v01 (using entries in the PDB archive December 25th 2019)

 $Refmac \quad : \quad 5.8.0158$

CCP4 : 7.0.044 (Gargrove)

Ideal geometry (proteins) : Engh & Huber (2001) Ideal geometry (DNA, RNA) : Parkinson et al. (1996)

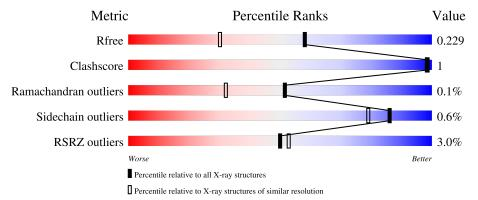
Validation Pipeline (wwPDB-VP) : 2.36

1 Overall quality at a glance (i)

The following experimental techniques were used to determine the structure: X- $RAY\ DIFFRACTION$

The reported resolution of this entry is 1.67 Å.

Percentile scores (ranging between 0-100) for global validation metrics of the entry are shown in the following graphic. The table shows the number of entries on which the scores are based.



Metric	Whole archive	Similar resolution
Metric	$(\# ext{Entries})$	$(\# ext{Entries}, ext{ resolution range}(ext{Å}))$
R_{free}	130704	6780 (1.70-1.66)
Clashscore	141614	7310 (1.70-1.66)
Ramachandran outliers	138981	7173 (1.70-1.66)
Sidechain outliers	138945	7172 (1.70-1.66)
RSRZ outliers	127900	6661 (1.70-1.66)

The table below summarises the geometric issues observed across the polymeric chains and their fit to the electron density. The red, orange, yellow and green segments of the lower bar indicate the fraction of residues that contain outliers for >=3, 2, 1 and 0 types of geometric quality criteria respectively. A grey segment represents the fraction of residues that are not modelled. The numeric value for each fraction is indicated below the corresponding segment, with a dot representing fractions <=5% The upper red bar (where present) indicates the fraction of residues that have poor fit to the electron density. The numeric value is given above the bar.

Mol	Chain	Length	Quality of chain	
1	A	396	95%	
1	В	396	96%	
1	С	396	94%	
1	D	396	96%	



2 Entry composition (i)

There are 5 unique types of molecules in this entry. The entry contains 12315 atoms, of which 0 are hydrogens and 0 are deuteriums.

In the tables below, the ZeroOcc column contains the number of atoms modelled with zero occupancy, the AltConf column contains the number of residues with at least one atom in alternate conformation and the Trace column contains the number of residues modelled with at most 2 atoms.

• Molecule 1 is a protein called Tryptophan synthase beta chain 1.

Mol	Chain	Residues		At	oms			ZeroOcc	AltConf	Trace
1	Λ	384	Total	С	N	О	S	0	8	0
1	A	304	2926	1866	510	537	13		8	
1	В	382	Total	С	N	О	S	0	4	0
1	Б	362	2890	1842	498	537	13	U	4	
1	C	383	Total	С	N	О	S	0	2	0
1		303	2875	1834	498	531	12	0	2	0
1	D	202	Total	С	N	О	S	0	7	0
1		383	2946	1879	511	544	12	0	1	0

There are 64 discrepancies between the modelled and reference sequences:

Chain	Residue	Modelled	Actual	Comment	Reference
A	16	VAL	ILE	engineered mutation	UNP Q8U093
A	17	GLY	GLU	engineered mutation	UNP Q8U093
A	68	VAL	ILE	engineered mutation	UNP Q8U093
A	95	LEU	PHE	engineered mutation	UNP Q8U093
A	274	SER	PHE	engineered mutation	UNP Q8U093
A	292	SER	THR	engineered mutation	UNP Q8U093
A	321	ALA	THR	engineered mutation	UNP Q8U093
A	384	ALA	VAL	engineered mutation	UNP Q8U093
A	389	LEU	-	expression tag	UNP Q8U093
A	390	GLU	-	expression tag	UNP Q8U093
A	391	HIS	-	expression tag	UNP Q8U093
A	392	HIS	-	expression tag	UNP Q8U093
A	393	HIS	-	expression tag	UNP Q8U093
A	394	HIS	-	expression tag	UNP Q8U093
A	395	HIS	-	expression tag	UNP Q8U093
A	396	HIS	-	expression tag	UNP Q8U093
В	16	VAL	ILE	engineered mutation	UNP Q8U093
В	17	GLY	GLU	engineered mutation	UNP Q8U093
В	68	VAL	ILE	engineered mutation	UNP Q8U093
В	95	LEU	PHE	engineered mutation	UNP Q8U093
В	274	SER	PHE	engineered mutation	UNP Q8U093



 $Continued\ from\ previous\ page...$

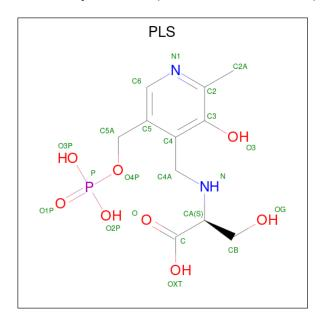
B 292 SER THR engineered mutation UNP Q8U093 B 321 ALA THR engineered mutation UNP Q8U093 B 384 ALA VAL engineered mutation UNP Q8U093 B 389 LEU - expression tag UNP Q8U093 B 390 GLU - expression tag UNP Q8U093 B 391 HIS - expression tag UNP Q8U093 B 392 HIS - expression tag UNP Q8U093 B 393 HIS - expression tag UNP Q8U093 B 395 HIS - expression tag UNP Q8U093 C 16 VAL ILE engineered mutation UNP Q8U093 C 16 VAL ILE engineered mutation UNP Q8U093 C 274 SER PHE engineered mutation UNP Q8U093 C 292 SER THR	Chain	Residue	Modelled Modelled	Actual	Comment	Reference
B 384 ALA VAL engineered mutation UNP Q8U093 B 389 LEU - expression tag UNP Q8U093 B 390 GLU - expression tag UNP Q8U093 B 391 HIS - expression tag UNP Q8U093 B 392 HIS - expression tag UNP Q8U093 B 393 HIS - expression tag UNP Q8U093 B 394 HIS - expression tag UNP Q8U093 B 395 HIS - expression tag UNP Q8U093 C 16 VAL ILE engineered mutation UNP Q8U093 C 17 GLY GLU engineered mutation UNP Q8U093 C 25 LEU PHE engineered mutation UNP Q8U093 C 274 SER PHE engineered mutation UNP Q8U093 C 292 SER THR e	В	292	SER	THR	engineered mutation	UNP Q8U093
B 389	В	321	ALA	THR	engineered mutation	UNP Q8U093
B 390 GLU -	В	384	ALA	VAL	engineered mutation	UNP Q8U093
B 391 HIS - expression tag UNP Q8U093 B 392 HIS - expression tag UNP Q8U093 B 393 HIS - expression tag UNP Q8U093 B 394 HIS - expression tag UNP Q8U093 B 395 HIS - expression tag UNP Q8U093 C 16 VAL ILE engineered mutation UNP Q8U093 C 16 VAL ILE engineered mutation UNP Q8U093 C 17 GLY GLU engineered mutation UNP Q8U093 C 95 LEU PHE engineered mutation UNP Q8U093 C 292 SER THR engineered mutation UNP Q8U093 C 321 ALA THR engineered mutation UNP Q8U093 C 384 ALA VAL engineered mutation UNP Q8U093 C 389 LEU -	В	389	LEU	-	expression tag	UNP Q8U093
B 392	В	390	GLU	-	expression tag	UNP Q8U093
B 393 HIS - expression tag UNP Q8U093 B 394 HIS - expression tag UNP Q8U093 B 395 HIS - expression tag UNP Q8U093 B 396 HIS - expression tag UNP Q8U093 C 16 VAL ILE engineered mutation UNP Q8U093 C 17 GLY GLU engineered mutation UNP Q8U093 C 68 VAL ILE engineered mutation UNP Q8U093 C 95 LEU PHE engineered mutation UNP Q8U093 C 274 SER PHE engineered mutation UNP Q8U093 C 321 ALA THR engineered mutation UNP Q8U093 C 384 ALA VAL engineered mutation UNP Q8U093 C 390 GLU - expression tag UNP Q8U093 C 391 HIS -	В	391	HIS	-	expression tag	UNP Q8U093
B 394 HIS - expression tag UNP Q8U093 B 395 HIS - expression tag UNP Q8U093 B 396 HIS - expression tag UNP Q8U093 C 16 VAL ILE engineered mutation UNP Q8U093 C 17 GLY GLU engineered mutation UNP Q8U093 C 68 VAL ILE engineered mutation UNP Q8U093 C 95 LEU PHE engineered mutation UNP Q8U093 C 274 SER PHE engineered mutation UNP Q8U093 C 292 SER THR engineered mutation UNP Q8U093 C 321 ALA THR engineered mutation UNP Q8U093 C 339 LEU - expression tag UNP Q8U093 C 390 GLU - expression tag UNP Q8U093 C 393 HIS -	В	392	HIS	-	expression tag	UNP Q8U093
B 395	В	393	HIS	-	expression tag	UNP Q8U093
B 396	В	394	HIS	-	expression tag	UNP Q8U093
C 16 VAL ILE engineered mutation UNP Q8U093 C 17 GLY GLU engineered mutation UNP Q8U093 C 68 VAL ILE engineered mutation UNP Q8U093 C 95 LEU PHE engineered mutation UNP Q8U093 C 274 SER PHE engineered mutation UNP Q8U093 C 292 SER THR engineered mutation UNP Q8U093 C 321 ALA THR engineered mutation UNP Q8U093 C 321 ALA THR engineered mutation UNP Q8U093 C 384 ALA VAL engineered mutation UNP Q8U093 C 390 GLU - expression tag UNP Q8U093 C 391 HIS - expression tag UNP Q8U093 C 393 HIS - expression tag UNP Q8U093 C 394 HIS	В	395	HIS	-	expression tag	UNP Q8U093
C 17 GLY GLU engineered mutation UNP Q8U093 C 68 VAL ILE engineered mutation UNP Q8U093 C 95 LEU PHE engineered mutation UNP Q8U093 C 274 SER PHE engineered mutation UNP Q8U093 C 292 SER THR engineered mutation UNP Q8U093 C 321 ALA THR engineered mutation UNP Q8U093 C 384 ALA VAL engineered mutation UNP Q8U093 C 389 LEU - expression tag UNP Q8U093 C 390 GLU - expression tag UNP Q8U093 C 391 HIS - expression tag UNP Q8U093 C 393 HIS - expression tag UNP Q8U093 C 393 HIS - expression tag UNP Q8U093 C 394 HIS -	В	396	HIS	-	expression tag	UNP Q8U093
C 68 VAL ILE engineered mutation UNP Q8U093 C 95 LEU PHE engineered mutation UNP Q8U093 C 274 SER PHE engineered mutation UNP Q8U093 C 292 SER THR engineered mutation UNP Q8U093 C 321 ALA THR engineered mutation UNP Q8U093 C 384 ALA VAL engineered mutation UNP Q8U093 C 389 LEU - expression tag UNP Q8U093 C 390 GLU - expression tag UNP Q8U093 C 391 HIS - expression tag UNP Q8U093 C 392 HIS - expression tag UNP Q8U093 C 394 HIS - expression tag UNP Q8U093 C 395 HIS - expression tag UNP Q8U093 D 16 VAL ILE	С	16	VAL	ILE	engineered mutation	UNP Q8U093
C 95 LEU PHE engineered mutation UNP Q8U093 C 274 SER PHE engineered mutation UNP Q8U093 C 292 SER THR engineered mutation UNP Q8U093 C 321 ALA THR engineered mutation UNP Q8U093 C 384 ALA VAL engineered mutation UNP Q8U093 C 389 LEU - expression tag UNP Q8U093 C 390 GLU - expression tag UNP Q8U093 C 391 HIS - expression tag UNP Q8U093 C 392 HIS - expression tag UNP Q8U093 C 393 HIS - expression tag UNP Q8U093 C 394 HIS - expression tag UNP Q8U093 C 395 HIS - expression tag UNP Q8U093 D 16 VAL ILE		17	GLY	GLU	engineered mutation	UNP Q8U093
C 274 SER PHE engineered mutation UNP Q8U093 C 292 SER THR engineered mutation UNP Q8U093 C 321 ALA THR engineered mutation UNP Q8U093 C 384 ALA VAL engineered mutation UNP Q8U093 C 389 LEU - expression tag UNP Q8U093 C 390 GLU - expression tag UNP Q8U093 C 391 HIS - expression tag UNP Q8U093 C 392 HIS - expression tag UNP Q8U093 C 393 HIS - expression tag UNP Q8U093 C 394 HIS - expression tag UNP Q8U093 C 395 HIS - expression tag UNP Q8U093 D 16 VAL ILE engineered mutation UNP Q8U093 D 17 GLY GLU	С	68	VAL	ILE	engineered mutation	UNP Q8U093
C 292 SER THR engineered mutation UNP Q8U093 C 321 ALA THR engineered mutation UNP Q8U093 C 384 ALA VAL engineered mutation UNP Q8U093 C 389 LEU - expression tag UNP Q8U093 C 390 GLU - expression tag UNP Q8U093 C 391 HIS - expression tag UNP Q8U093 C 392 HIS - expression tag UNP Q8U093 C 393 HIS - expression tag UNP Q8U093 C 394 HIS - expression tag UNP Q8U093 C 395 HIS - expression tag UNP Q8U093 D 16 VAL ILE engineered mutation UNP Q8U093 D 17 GLY GLU engineered mutation UNP Q8U093 D 274 SER PHE	С	95	LEU	PHE	engineered mutation	UNP Q8U093
C 321 ALA THR engineered mutation UNP Q8U093 C 384 ALA VAL engineered mutation UNP Q8U093 C 389 LEU - expression tag UNP Q8U093 C 390 GLU - expression tag UNP Q8U093 C 391 HIS - expression tag UNP Q8U093 C 392 HIS - expression tag UNP Q8U093 C 393 HIS - expression tag UNP Q8U093 C 394 HIS - expression tag UNP Q8U093 C 395 HIS - expression tag UNP Q8U093 C 396 HIS - expression tag UNP Q8U093 D 16 VAL ILE engineered mutation UNP Q8U093 D 68 VAL ILE engineered mutation UNP Q8U093 D 274 SER PHE enginee	С	274	SER	PHE	engineered mutation	UNP Q8U093
C 384 ALA VAL engineered mutation UNP Q8U093 C 389 LEU - expression tag UNP Q8U093 C 390 GLU - expression tag UNP Q8U093 C 391 HIS - expression tag UNP Q8U093 C 392 HIS - expression tag UNP Q8U093 C 393 HIS - expression tag UNP Q8U093 C 394 HIS - expression tag UNP Q8U093 C 395 HIS - expression tag UNP Q8U093 C 396 HIS - expression tag UNP Q8U093 D 16 VAL ILE engineered mutation UNP Q8U093 D 17 GLY GLU engineered mutation UNP Q8U093 D 95 LEU PHE engineered mutation UNP Q8U093 D 292 SER THR engineer		292	SER	THR	engineered mutation	UNP Q8U093
C 389 LEU - expression tag UNP Q8U093 C 390 GLU - expression tag UNP Q8U093 C 391 HIS - expression tag UNP Q8U093 C 392 HIS - expression tag UNP Q8U093 C 393 HIS - expression tag UNP Q8U093 C 394 HIS - expression tag UNP Q8U093 C 395 HIS - expression tag UNP Q8U093 C 396 HIS - expression tag UNP Q8U093 D 16 VAL ILE engineered mutation UNP Q8U093 D 17 GLY GLU engineered mutation UNP Q8U093 D 95 LEU PHE engineered mutation UNP Q8U093 D 274 SER PHE engineered mutation UNP Q8U093 D 321 ALA THR engineer	С	321	ALA	THR	engineered mutation	UNP Q8U093
C 390 GLU - expression tag UNP Q8U093 C 391 HIS - expression tag UNP Q8U093 C 392 HIS - expression tag UNP Q8U093 C 393 HIS - expression tag UNP Q8U093 C 394 HIS - expression tag UNP Q8U093 C 395 HIS - expression tag UNP Q8U093 C 396 HIS - expression tag UNP Q8U093 D 16 VAL ILE engineered mutation UNP Q8U093 D 17 GLY GLU engineered mutation UNP Q8U093 D 95 LEU PHE engineered mutation UNP Q8U093 D 274 SER PHE engineered mutation UNP Q8U093 D 321 ALA THR engineered mutation UNP Q8U093 D 384 ALA VAL e	С	384	ALA	VAL	engineered mutation	UNP Q8U093
C 391 HIS - expression tag UNP Q8U093 C 392 HIS - expression tag UNP Q8U093 C 393 HIS - expression tag UNP Q8U093 C 394 HIS - expression tag UNP Q8U093 C 395 HIS - expression tag UNP Q8U093 C 396 HIS - expression tag UNP Q8U093 D 16 VAL ILE engineered mutation UNP Q8U093 D 17 GLY GLU engineered mutation UNP Q8U093 D 95 LEU PHE engineered mutation UNP Q8U093 D 274 SER PHE engineered mutation UNP Q8U093 D 321 ALA THR engineered mutation UNP Q8U093 D 384 ALA VAL engineered mutation UNP Q8U093 D 390 GLU -	С	389	LEU	-	expression tag	UNP Q8U093
C 392 HIS - expression tag UNP Q8U093 C 393 HIS - expression tag UNP Q8U093 C 394 HIS - expression tag UNP Q8U093 C 395 HIS - expression tag UNP Q8U093 C 396 HIS - expression tag UNP Q8U093 D 16 VAL ILE engineered mutation UNP Q8U093 D 17 GLY GLU engineered mutation UNP Q8U093 D 95 LEU PHE engineered mutation UNP Q8U093 D 274 SER PHE engineered mutation UNP Q8U093 D 321 ALA THR engineered mutation UNP Q8U093 D 384 ALA VAL engineered mutation UNP Q8U093 D 389 LEU - expression tag UNP Q8U093 D 390 GLU -	С	390	GLU	-	expression tag	UNP Q8U093
C 393 HIS - expression tag UNP Q8U093 C 394 HIS - expression tag UNP Q8U093 C 395 HIS - expression tag UNP Q8U093 C 396 HIS - expression tag UNP Q8U093 D 16 VAL ILE engineered mutation UNP Q8U093 D 17 GLY GLU engineered mutation UNP Q8U093 D 68 VAL ILE engineered mutation UNP Q8U093 D 95 LEU PHE engineered mutation UNP Q8U093 D 274 SER PHE engineered mutation UNP Q8U093 D 321 ALA THR engineered mutation UNP Q8U093 D 384 ALA VAL engineered mutation UNP Q8U093 D 389 LEU - expression tag UNP Q8U093 D 390 GLU -	С	391	HIS	-	expression tag	UNP Q8U093
C 394 HIS - expression tag UNP Q8U093 C 395 HIS - expression tag UNP Q8U093 C 396 HIS - expression tag UNP Q8U093 D 16 VAL ILE engineered mutation UNP Q8U093 D 17 GLY GLU engineered mutation UNP Q8U093 D 95 LEU PHE engineered mutation UNP Q8U093 D 274 SER PHE engineered mutation UNP Q8U093 D 292 SER THR engineered mutation UNP Q8U093 D 321 ALA THR engineered mutation UNP Q8U093 D 384 ALA VAL engineered mutation UNP Q8U093 D 389 LEU - expression tag UNP Q8U093 D 390 GLU - expression tag UNP Q8U093 D 391 HIS -		392	HIS	-	expression tag	UNP Q8U093
C 395 HIS - expression tag UNP Q8U093 C 396 HIS - expression tag UNP Q8U093 D 16 VAL ILE engineered mutation UNP Q8U093 D 17 GLY GLU engineered mutation UNP Q8U093 D 68 VAL ILE engineered mutation UNP Q8U093 D 95 LEU PHE engineered mutation UNP Q8U093 D 274 SER PHE engineered mutation UNP Q8U093 D 292 SER THR engineered mutation UNP Q8U093 D 321 ALA THR engineered mutation UNP Q8U093 D 384 ALA VAL engineered mutation UNP Q8U093 D 389 LEU - expression tag UNP Q8U093 D 390 GLU - expression tag UNP Q8U093 D 391 HIS -<		393	HIS	-	expression tag	UNP Q8U093
C 396 HIS - expression tag UNP Q8U093 D 16 VAL ILE engineered mutation UNP Q8U093 D 17 GLY GLU engineered mutation UNP Q8U093 D 68 VAL ILE engineered mutation UNP Q8U093 D 95 LEU PHE engineered mutation UNP Q8U093 D 274 SER PHE engineered mutation UNP Q8U093 D 292 SER THR engineered mutation UNP Q8U093 D 321 ALA THR engineered mutation UNP Q8U093 D 384 ALA VAL engineered mutation UNP Q8U093 D 389 LEU - expression tag UNP Q8U093 D 390 GLU - expression tag UNP Q8U093 D 391 HIS - expression tag UNP Q8U093 D 393 HIS -<		394	HIS	-	expression tag	UNP Q8U093
D 16 VAL ILE engineered mutation UNP Q8U093 D 17 GLY GLU engineered mutation UNP Q8U093 D 68 VAL ILE engineered mutation UNP Q8U093 D 95 LEU PHE engineered mutation UNP Q8U093 D 274 SER PHE engineered mutation UNP Q8U093 D 292 SER THR engineered mutation UNP Q8U093 D 321 ALA THR engineered mutation UNP Q8U093 D 384 ALA VAL engineered mutation UNP Q8U093 D 389 LEU - expression tag UNP Q8U093 D 390 GLU - expression tag UNP Q8U093 D 391 HIS - expression tag UNP Q8U093 D 393 HIS - expression tag UNP Q8U093 D 394 HIS -<		395	HIS	-	expression tag	UNP Q8U093
D 17 GLY GLU engineered mutation UNP Q8U093 D 68 VAL ILE engineered mutation UNP Q8U093 D 95 LEU PHE engineered mutation UNP Q8U093 D 274 SER PHE engineered mutation UNP Q8U093 D 292 SER THR engineered mutation UNP Q8U093 D 321 ALA THR engineered mutation UNP Q8U093 D 384 ALA VAL engineered mutation UNP Q8U093 D 389 LEU - expression tag UNP Q8U093 D 390 GLU - expression tag UNP Q8U093 D 391 HIS - expression tag UNP Q8U093 D 392 HIS - expression tag UNP Q8U093 D 393 HIS - expression tag UNP Q8U093 D 394 HIS -	С	396	HIS	-	expression tag	UNP Q8U093
D 68 VAL ILE engineered mutation UNP Q8U093 D 95 LEU PHE engineered mutation UNP Q8U093 D 274 SER PHE engineered mutation UNP Q8U093 D 292 SER THR engineered mutation UNP Q8U093 D 321 ALA THR engineered mutation UNP Q8U093 D 384 ALA VAL engineered mutation UNP Q8U093 D 389 LEU - expression tag UNP Q8U093 D 390 GLU - expression tag UNP Q8U093 D 391 HIS - expression tag UNP Q8U093 D 392 HIS - expression tag UNP Q8U093 D 393 HIS - expression tag UNP Q8U093 D 394 HIS - expression tag UNP Q8U093	D	16		ILE	engineered mutation	UNP Q8U093
D 95 LEU PHE engineered mutation UNP Q8U093 D 274 SER PHE engineered mutation UNP Q8U093 D 292 SER THR engineered mutation UNP Q8U093 D 321 ALA THR engineered mutation UNP Q8U093 D 384 ALA VAL engineered mutation UNP Q8U093 D 389 LEU - expression tag UNP Q8U093 D 390 GLU - expression tag UNP Q8U093 D 391 HIS - expression tag UNP Q8U093 D 392 HIS - expression tag UNP Q8U093 D 393 HIS - expression tag UNP Q8U093 D 394 HIS - expression tag UNP Q8U093	D	17	GLY	GLU	engineered mutation	UNP Q8U093
D 274 SER PHE engineered mutation UNP Q8U093 D 292 SER THR engineered mutation UNP Q8U093 D 321 ALA THR engineered mutation UNP Q8U093 D 384 ALA VAL engineered mutation UNP Q8U093 D 389 LEU - expression tag UNP Q8U093 D 390 GLU - expression tag UNP Q8U093 D 391 HIS - expression tag UNP Q8U093 D 392 HIS - expression tag UNP Q8U093 D 393 HIS - expression tag UNP Q8U093 D 394 HIS - expression tag UNP Q8U093	D	68	VAL	ILE	engineered mutation	UNP Q8U093
D 292 SER THR engineered mutation UNP Q8U093 D 321 ALA THR engineered mutation UNP Q8U093 D 384 ALA VAL engineered mutation UNP Q8U093 D 389 LEU - expression tag UNP Q8U093 D 390 GLU - expression tag UNP Q8U093 D 391 HIS - expression tag UNP Q8U093 D 392 HIS - expression tag UNP Q8U093 D 393 HIS - expression tag UNP Q8U093 D 394 HIS - expression tag UNP Q8U093	D	95	LEU	PHE	engineered mutation	UNP Q8U093
D 321 ALA THR engineered mutation UNP Q8U093 D 384 ALA VAL engineered mutation UNP Q8U093 D 389 LEU - expression tag UNP Q8U093 D 390 GLU - expression tag UNP Q8U093 D 391 HIS - expression tag UNP Q8U093 D 392 HIS - expression tag UNP Q8U093 D 393 HIS - expression tag UNP Q8U093 D 394 HIS - expression tag UNP Q8U093	D	274	SER	PHE	_	UNP Q8U093
D 384 ALA VAL engineered mutation UNP Q8U093 D 389 LEU - expression tag UNP Q8U093 D 390 GLU - expression tag UNP Q8U093 D 391 HIS - expression tag UNP Q8U093 D 392 HIS - expression tag UNP Q8U093 D 393 HIS - expression tag UNP Q8U093 D 394 HIS - expression tag UNP Q8U093	D	292	SER	THR	engineered mutation	UNP Q8U093
D 389 LEU - expression tag UNP Q8U093 D 390 GLU - expression tag UNP Q8U093 D 391 HIS - expression tag UNP Q8U093 D 392 HIS - expression tag UNP Q8U093 D 393 HIS - expression tag UNP Q8U093 D 394 HIS - expression tag UNP Q8U093	D	321	ALA	THR	engineered mutation	UNP Q8U093
D 390 GLU - expression tag UNP Q8U093 D 391 HIS - expression tag UNP Q8U093 D 392 HIS - expression tag UNP Q8U093 D 393 HIS - expression tag UNP Q8U093 D 394 HIS - expression tag UNP Q8U093	D	384	ALA	VAL	engineered mutation	UNP Q8U093
D 391 HIS - expression tag UNP Q8U093 D 392 HIS - expression tag UNP Q8U093 D 393 HIS - expression tag UNP Q8U093 D 394 HIS - expression tag UNP Q8U093	D	389	LEU	-	expression tag	UNP Q8U093
D 392 HIS - expression tag UNP Q8U093 D 393 HIS - expression tag UNP Q8U093 D 394 HIS - expression tag UNP Q8U093	D	390	GLU	-	expression tag	UNP Q8U093
D 393 HIS - expression tag UNP Q8U093 D 394 HIS - expression tag UNP Q8U093	D	391	HIS	-	expression tag	
D 394 HIS - expression tag UNP Q8U093	D	392	HIS	-	expression tag	UNP Q8U093
	D	393	HIS	-	expression tag	UNP Q8U093
	D	394	HIS	-	expression tag	UNP Q8U093
D 395 HIS - expression tag UNP Q8U093	D	395	HIS	-	expression tag	UNP Q8U093



Continued from previous page...

Chain	Residue	Modelled	Actual	Comment	Reference
D	396	HIS	-	expression tag	UNP Q8U093

• Molecule 2 is [3-HYDROXY-2-METHYL-5-PHOSPHONOOXYMETHYL-PYRIDIN-4-YL METHYL]-SERINE (three-letter code: PLS) (formula: $C_{11}H_{17}N_2O_8P$).



Mol	Chain	Residues	Atoms				ZeroOcc	AltConf		
2	Λ	1	Total	С	N	О	Р	0	0	
2	A	1	22	11	2	8	1	U	0	
2	D	1	Total	С	N	О	Р	0	0	
	Б	ь	1	22	11	2	8	1	U	0
9	С	1	Total	С	N	О	Р	0	0	
	1	22	11	2	8	1	U	0		

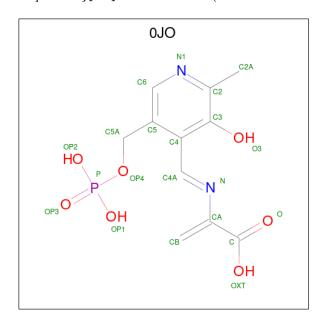
• Molecule 3 is SODIUM ION (three-letter code: NA) (formula: Na).

Mol	Chain	Residues	Atoms	ZeroOcc	AltConf
3	A	2	Total Na 2 2	0	0
3	В	1	Total Na 1 1	0	0
3	С	3	Total Na 3 3	0	0
3	D	1	Total Na 1 1	0	0

 $\bullet \ \ Molecule\ 4\ is\ 2-\{[(E)-\{3-hydroxy-2-methyl-5-[(phosphonooxy)methyl]pyridin-4-yl\}methylid$



ene]amino}prop-2-enoic acid (three-letter code: 0JO) (formula: $C_{11}H_{13}N_2O_7P$).



Mol	Chain	Residues	Atoms			ZeroOcc	AltConf		
4	D	1	Total	C 11	N 2	O 7	P 1	0	0

• Molecule 5 is water.

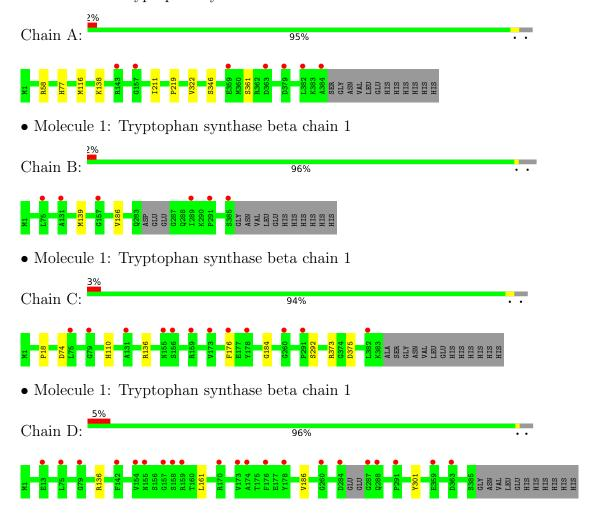
Mol	Chain	Residues	Atoms	ZeroOcc	AltConf
5	A	148	Total O 148 148	0	0
5	В	139	Total O 139 139	0	0
5	С	145	Total O 145 145	0	0
5	D	152	Total O 152 152	0	1



3 Residue-property plots (i)

These plots are drawn for all protein, RNA, DNA and oligosaccharide chains in the entry. The first graphic for a chain summarises the proportions of the various outlier classes displayed in the second graphic. The second graphic shows the sequence view annotated by issues in geometry and electron density. Residues are color-coded according to the number of geometric quality criteria for which they contain at least one outlier: green = 0, yellow = 1, orange = 2 and red = 3 or more. A red dot above a residue indicates a poor fit to the electron density (RSRZ > 2). Stretches of 2 or more consecutive residues without any outlier are shown as a green connector. Residues present in the sample, but not in the model, are shown in grey.

• Molecule 1: Tryptophan synthase beta chain 1





4 Data and refinement statistics (i)

Property	Value	Source
Space group	P 21 21 21	Depositor
Cell constants	83.12Å 108.73Å 160.51Å	Donositon
a, b, c, α , β , γ	90.00° 90.00° 90.00°	Depositor
Resolution (Å)	40.00 - 1.67	Depositor
Resolution (A)	38.82 - 1.67	EDS
% Data completeness	99.5 (40.00-1.67)	Depositor
(in resolution range)	99.5 (38.82-1.67)	EDS
R_{merge}	(Not available)	Depositor
R_{sym}	(Not available)	Depositor
$< I/\sigma(I) > 1$	1.68 (at 1.67Å)	Xtriage
Refinement program	REFMAC 5.8.0135	Depositor
D D.	0.196 , 0.224	Depositor
R, R_{free}	0.205 , 0.229	DCC
R_{free} test set	8361 reflections (4.98%)	wwPDB-VP
Wilson B-factor (Å ²)	23.0	Xtriage
Anisotropy	0.467	Xtriage
Bulk solvent $k_{sol}(e/Å^3)$, $B_{sol}(Å^2)$	0.32, 33.1	EDS
L-test for twinning ²	$ < L > = 0.48, < L^2> = 0.31$	Xtriage
Estimated twinning fraction	No twinning to report.	Xtriage
F_o, F_c correlation	0.96	EDS
Total number of atoms	12315	wwPDB-VP
Average B, all atoms (Å ²)	30.0	wwPDB-VP

Xtriage's analysis on translational NCS is as follows: The largest off-origin peak in the Patterson function is 4.94% of the height of the origin peak. No significant pseudotranslation is detected.

²Theoretical values of <|L|>, $<L^2>$ for acentric reflections are 0.5, 0.333 respectively for untwinned datasets, and 0.375, 0.2 for perfectly twinned datasets.



¹Intensities estimated from amplitudes.

5 Model quality (i)

5.1 Standard geometry (i)

Bond lengths and bond angles in the following residue types are not validated in this section: 0JO, PLS, NA

The Z score for a bond length (or angle) is the number of standard deviations the observed value is removed from the expected value. A bond length (or angle) with |Z| > 5 is considered an outlier worth inspection. RMSZ is the root-mean-square of all Z scores of the bond lengths (or angles).

Mol	Chain	Bond	lengths	Bond angles		
IVIOI	Chain	RMSZ	# Z > 5	RMSZ	# Z > 5	
1	A	0.40	0/3009	0.65	0/4073	
1	В	0.41	0/2954	0.63	0/4000	
1	С	0.41	0/2937	0.64	0/3981	
1	D	0.41	0/3017	0.65	0/4078	
All	All	0.41	0/11917	0.64	0/16132	

There are no bond length outliers.

There are no bond angle outliers.

There are no chirality outliers.

There are no planarity outliers.

5.2 Too-close contacts (i)

In the following table, the Non-H and H(model) columns list the number of non-hydrogen atoms and hydrogen atoms in the chain respectively. The H(added) column lists the number of hydrogen atoms added and optimized by MolProbity. The Clashes column lists the number of clashes within the asymmetric unit, whereas Symm-Clashes lists symmetry-related clashes.

Mol	Chain	Non-H	H(model)	H(added)	Clashes	Symm-Clashes
1	A	2926	0	2907	4	0
1	В	2890	0	2844	1	0
1	С	2875	0	2824	5	0
1	D	2946	0	2933	1	0
2	A	22	0	13	0	0
2	В	22	0	13	0	0
2	С	22	0	13	0	0
3	A	2	0	0	0	0
3	В	1	0	0	0	0



Continued	trom	mmoninonic	maaa
COHABABACA		DIEUIUU	DUIUE
0 0 1000100000			

Mol	Chain	Non-H	H(model)	H(added)	Clashes	Symm-Clashes
3	С	3	0	0	0	0
3	D	1	0	0	0	0
4	D	21	0	9	1	0
5	A	148	0	0	0	0
5	В	139	0	0	0	0
5	С	145	0	0	0	0
5	D	152	0	0	0	0
All	All	12315	0	11556	12	0

The all-atom clashscore is defined as the number of clashes found per 1000 atoms (including hydrogen atoms). The all-atom clashscore for this structure is 1.

All (12) close contacts within the same asymmetric unit are listed below, sorted by their clash magnitude.

Atom-1	Atom-2	$\begin{array}{c} {\rm Interatomic} \\ {\rm distance} \ ({\rm \AA}) \end{array}$	Clash overlap (Å)
1:C:136[B]:ARG:CG	1:C:136[B]:ARG:HH11	2.18	0.56
1:A:58[B]:ARG:HB2	1:A:58[B]:ARG:NH1	2.29	0.47
1:A:211:ILE:HG21	1:A:219:PRO:HD3	1.97	0.47
1:B:139[B]:MET:CE	1:B:139[B]:MET:HA	2.44	0.47
1:C:110:HIS:CE1	1:C:184:GLY:HA2	2.50	0.46
1:A:77:HIS:CD2	1:A:116:MET:HE3	2.50	0.46
1:A:77:HIS:CD2	1:A:116:MET:CE	2.99	0.45
1:D:161:LEU:HD23	1:D:301:TYR:HB2	2.00	0.43
1:C:74:ASP:HB2	1:C:373:ARG:HB3	2.02	0.42
4:D:402:0JO:O3	4:D:402:0JO:N	2.54	0.41
1:C:136[B]:ARG:CG	1:C:136[B]:ARG:NH1	2.81	0.40
1:C:18:PRO:HG3	1:C:176:PHE:CD1	2.57	0.40

There are no symmetry-related clashes.

5.3 Torsion angles (i)

5.3.1 Protein backbone (i)

In the following table, the Percentiles column shows the percent Ramachandran outliers of the chain as a percentile score with respect to all X-ray entries followed by that with respect to entries of similar resolution.

The Analysed column shows the number of residues for which the backbone conformation was analysed, and the total number of residues.



Mol	Chain	Analysed	Favoured	Allowed	Outliers	Perce	$_{ m ntiles}$
1	A	390/396~(98%)	385 (99%)	5 (1%)	0	100	100
1	В	382/396~(96%)	375 (98%)	6 (2%)	1 (0%)	41	23
1	С	383/396 (97%)	377 (98%)	6 (2%)	0	100	100
1	D	386/396~(98%)	380 (98%)	5 (1%)	1 (0%)	41	23
All	All	1541/1584 (97%)	1517 (98%)	22 (1%)	2 (0%)	51	32

All (2) Ramachandran outliers are listed below:

Mol	Chain	Res	Type
1	D	186	VAL
1	В	186	VAL

5.3.2 Protein sidechains (i)

In the following table, the Percentiles column shows the percent sidechain outliers of the chain as a percentile score with respect to all X-ray entries followed by that with respect to entries of similar resolution.

The Analysed column shows the number of residues for which the sidechain conformation was analysed, and the total number of residues.

Mol	Chain	Analysed	Rotameric	Outliers	Perce	entiles
1	A	$292/313\ (93\%)$	288 (99%)	4 (1%)	67	51
1	В	287/313 (92%)	287 (100%)	0	100	100
1	С	283/313 (90%)	281 (99%)	2 (1%)	84	76
1	D	297/313 (95%)	296 (100%)	1 (0%)	92	89
All	All	1159/1252 (93%)	1152 (99%)	7 (1%)	86	79

All (7) residues with a non-rotameric sidechain are listed below:

Mol	Chain	Res	Type
1	A	138	LYS
1	A	322	VAL
1	A	346	SER
1	A	361	SER
1	С	292	SER
1	С	375	ASP
1	D	136	ARG

Sometimes sidechains can be flipped to improve hydrogen bonding and reduce clashes. All (2) such



sidechains are listed below:

Mol	Chain	Res	Type
1	A	150	ASN
1	D	38	GLN

5.3.3 RNA (i)

There are no RNA molecules in this entry.

5.4 Non-standard residues in protein, DNA, RNA chains (i)

There are no non-standard protein/DNA/RNA residues in this entry.

5.5 Carbohydrates (i)

There are no monosaccharides in this entry.

5.6 Ligand geometry (i)

Of 11 ligands modelled in this entry, 7 are monoatomic - leaving 4 for Mogul analysis.

In the following table, the Counts columns list the number of bonds (or angles) for which Mogul statistics could be retrieved, the number of bonds (or angles) that are observed in the model and the number of bonds (or angles) that are defined in the Chemical Component Dictionary. The Link column lists molecule types, if any, to which the group is linked. The Z score for a bond length (or angle) is the number of standard deviations the observed value is removed from the expected value. A bond length (or angle) with |Z| > 2 is considered an outlier worth inspection. RMSZ is the root-mean-square of all Z scores of the bond lengths (or angles).

Mol	l Type Chain Res Link		Link	Во	nd leng	ths	Bond angles			
MIOI	Type	Chain	nes	Lilik	Counts	RMSZ	# Z > 2	Counts	RMSZ	# Z > 2
4	0JO	D	402	-	20,21,21	2.05	5 (25%)	23,30,30	1.71	6 (26%)
2	PLS	A	401	-	22,22,22	2.44	3 (13%)	27,31,31	1.46	3 (11%)
2	PLS	С	401	-	22,22,22	2.52	3 (13%)	27,31,31	1.50	6 (22%)
2	PLS	В	401	-	22,22,22	2.53	3 (13%)	27,31,31	1.55	7 (25%)

In the following table, the Chirals column lists the number of chiral outliers, the number of chiral centers analysed, the number of these observed in the model and the number defined in the Chemical Component Dictionary. Similar counts are reported in the Torsion and Rings columns. '-' means no outliers of that kind were identified.



Mol	Type	Chain	Res	Link	Chirals	Torsions	Rings
4	0JO	D	402	-	-	0/10/15/15	0/1/1/1
2	PLS	A	401	_	-	4/17/17/17	0/1/1/1
2	PLS	С	401	-	-	3/17/17/17	0/1/1/1
2	PLS	В	401	-	-	3/17/17/17	0/1/1/1

All (14) bond length outliers are listed below:

Mol	Chain	Res	Type	Atoms	\mathbf{Z}	Observed(A)	Ideal(Å)
2	В	401	PLS	C3-C2	8.02	1.48	1.40
2	С	401	PLS	C3-C2	7.83	1.48	1.40
2	A	401	PLS	C3-C2	7.32	1.48	1.40
2	С	401	PLS	C5-C4	5.99	1.48	1.40
2	В	401	PLS	C5-C4	5.91	1.48	1.40
2	A	401	PLS	C5-C4	5.78	1.48	1.40
2	A	401	PLS	C3-C4	5.61	1.48	1.40
2	С	401	PLS	C3-C4	5.60	1.48	1.40
2	В	401	PLS	C3-C4	5.54	1.48	1.40
4	D	402	0JO	C2A-C2	-4.77	1.42	1.50
4	D	402	0JO	C4A-N	4.11	1.33	1.28
4	D	402	0JO	C6-N1	3.32	1.41	1.34
4	D	402	0JO	C4-C4A	-3.20	1.40	1.46
4	D	402	0JO	P-OP1	-2.06	1.46	1.54

All (22) bond angle outliers are listed below:

Mol	Chain	Res	Type	Atoms	Z	$Observed(^o)$	$\mathbf{Ideal}(^{o})$
4	D	402	0JO	C4-C3-C2	4.33	122.87	120.19
2	В	401	PLS	C4A-C4-C3	3.53	123.82	120.04
2	A	401	PLS	C4A-C4-C3	3.36	123.64	120.04
2	С	401	PLS	C4A-C4-C3	3.35	123.63	120.04
4	D	402	0JO	OP2-P-OP4	-3.13	98.41	106.73
2	В	401	PLS	C6-C5-C4	2.68	120.01	118.12
4	D	402	0JO	OP4-P-OP3	-2.67	98.97	106.47
2	A	401	PLS	C4-C4A-N	2.66	119.11	111.78
2	В	401	PLS	C4-C4A-N	2.65	119.07	111.78
2	В	401	PLS	O3-C3-C2	2.61	123.18	117.49
2	С	401	PLS	C4-C4A-N	2.59	118.92	111.78
2	С	401	PLS	O3-C3-C2	2.58	123.11	117.49
2	С	401	PLS	C4-C3-C2	-2.51	116.21	120.06
2	С	401	PLS	C6-N1-C2	2.48	123.77	119.17
2	A	401	PLS	C6-N1-C2	2.37	123.56	119.17
4	D	402	0JO	OP2-P-OP1	2.34	116.59	107.64



Continued from previous page...

Mol	Chain	Res	Type	Atoms	\mathbf{Z}	$\mathbf{Observed}(^o)$	$\operatorname{Ideal}({}^{o})$
2	В	401	PLS	C6-N1-C2	2.20	123.24	119.17
4	D	402	0JO	C2A-C2-C3	2.18	123.58	120.89
2	В	401	PLS	C4A-N-CA	2.13	117.95	113.92
2	В	401	PLS	C4-C3-C2	-2.13	116.80	120.06
2	С	401	PLS	O3P-P-O2P	2.05	115.48	107.64
4	D	402	0JO	OP2-P-OP3	2.02	118.57	110.68

There are no chirality outliers.

All (10) torsion outliers are listed below:

Mol	Chain	Res	Type	Atoms
2	A	401	PLS	C-CA-N-C4A
2	A	401	PLS	C5-C4-C4A-N
2	В	401	PLS	C-CA-N-C4A
2	В	401	PLS	C5-C4-C4A-N
2	С	401	PLS	C-CA-N-C4A
2	С	401	PLS	C5-C4-C4A-N
2	A	401	PLS	C3-C4-C4A-N
2	В	401	PLS	C3-C4-C4A-N
2	С	401	PLS	C3-C4-C4A-N
2	A	401	PLS	O-C-CA-CB

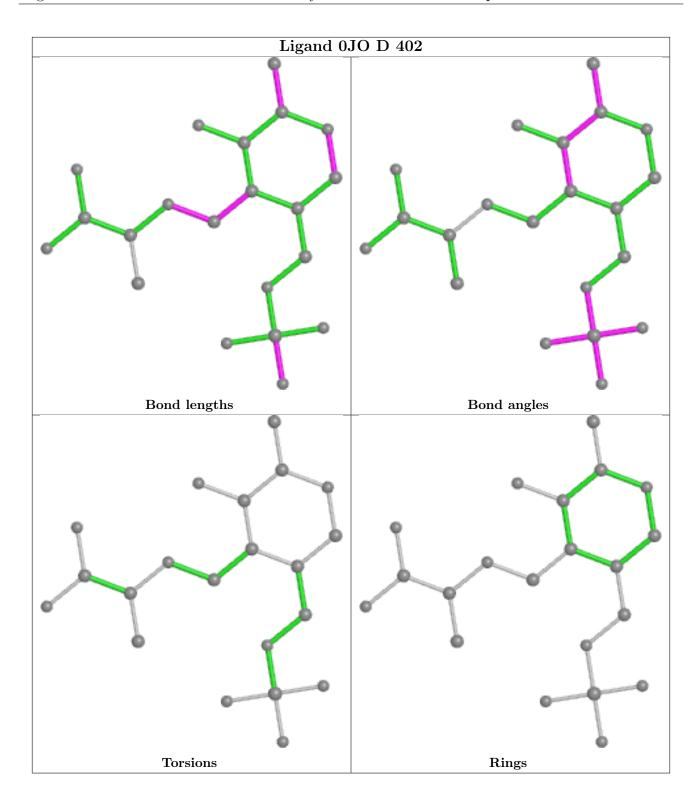
There are no ring outliers.

1 monomer is involved in 1 short contact:

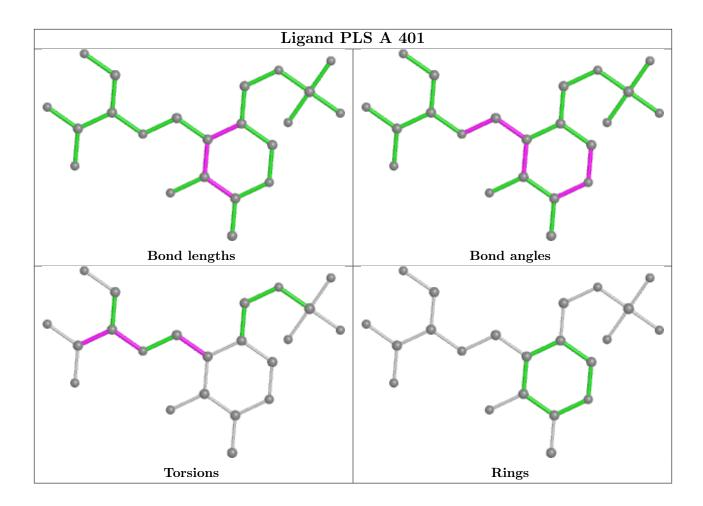
Mol	Chain	Res	Type	Clashes	Symm-Clashes
4	D	402	0JO	1	0

The following is a two-dimensional graphical depiction of Mogul quality analysis of bond lengths, bond angles, torsion angles, and ring geometry for all instances of the Ligand of Interest. In addition, ligands with molecular weight > 250 and outliers as shown on the validation Tables will also be included. For torsion angles, if less then 5% of the Mogul distribution of torsion angles is within 10 degrees of the torsion angle in question, then that torsion angle is considered an outlier. Any bond that is central to one or more torsion angles identified as an outlier by Mogul will be highlighted in the graph. For rings, the root-mean-square deviation (RMSD) between the ring in question and similar rings identified by Mogul is calculated over all ring torsion angles. If the average RMSD is greater than 60 degrees and the minimal RMSD between the ring in question and any Mogul-identified rings is also greater than 60 degrees, then that ring is considered an outlier. The outliers are highlighted in purple. The color gray indicates Mogul did not find sufficient equivalents in the CSD to analyse the geometry.

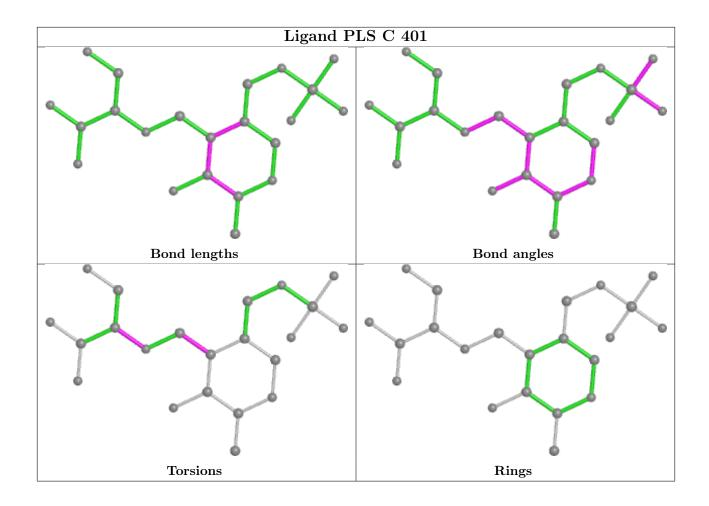




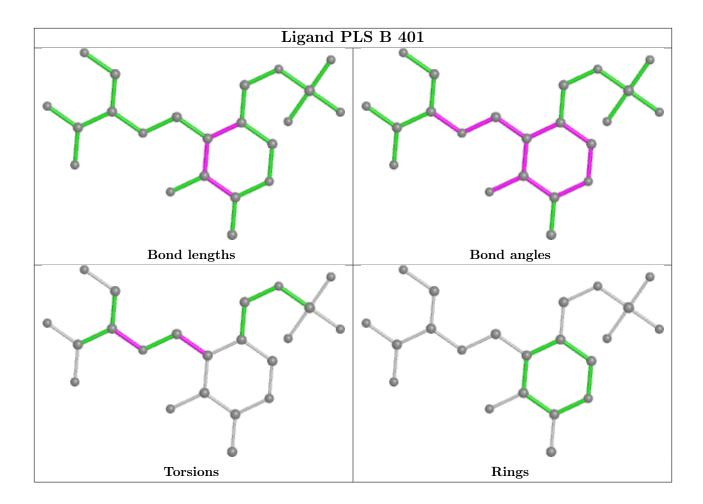












5.7 Other polymers (i)

There are no such residues in this entry.

5.8 Polymer linkage issues (i)

There are no chain breaks in this entry.



6 Fit of model and data (i)

6.1 Protein, DNA and RNA chains (i)

In the following table, the column labelled '#RSRZ>2' contains the number (and percentage) of RSRZ outliers, followed by percent RSRZ outliers for the chain as percentile scores relative to all X-ray entries and entries of similar resolution. The OWAB column contains the minimum, median, 95^{th} percentile and maximum values of the occupancy-weighted average B-factor per residue. The column labelled 'Q< 0.9' lists the number of (and percentage) of residues with an average occupancy less than 0.9.

Mol	Chain	Analysed	<rsrz></rsrz>	$\# \mathrm{RSRZ}{>}2$	$OWAB(A^2)$	Q < 0.9
1	A	384/396 (96%)	0.10	7 (1%) 68 72	19, 28, 45, 62	0
1	В	382/396~(96%)	0.03	6 (1%) 72 75	19, 28, 47, 63	0
1	С	383/396 (96%)	0.15	12 (3%) 49 51	20, 28, 47, 62	0
1	D	383/396 (96%)	0.26	21 (5%) 25 26	20, 30, 51, 63	0
All	All	1532/1584 (96%)	0.14	46 (3%) 50 53	19, 28, 48, 63	0

All (46) RSRZ outliers are listed below:

Mol	Chain	Res	Type	RSRZ
1	С	382	LEU	8.4
1	D	158	SER	3.7
1	С	159	ARG	3.6
1	С	176	PHE	3.6
1	D	287	GLY	3.5
1	В	291	PRO	3.3
1	С	156	SER	3.2
1	D	291	PRO	3.1
1	D	159[A]	ARG	3.1
1	A	384	ALA	3.1
1	С	173	VAL	3.1
1	В	289	ILE	2.9
1	D	284	ASP	2.9
1	D	173	VAL	2.8
1	D	174	ALA	2.8
1	D	176	PHE	2.8
1	В	157	GLY	2.7
1	С	155	ASN	2.7
1	D	170	ARG	2.7
1	С	131	ALA	2.7
1	В	385	SER	2.6



Continued from previous page...

Mol	Chain	Res	Type	RSRZ
1	D	154	VAL	2.5
1	D	75	LEU	2.5
1	D	157	GLY	2.5
1	D	363	ASP	2.4
1	D	155	ASN	2.4
1	С	260	GLY	2.4
1	D	178	TYR	2.4
1	D	359	GLU	2.4
1	A	382	LEU	2.3
1	D	288	GLN	2.3
1	A	363	ASP	2.3
1	В	75	LEU	2.2
1	В	131	ALA	2.2
1	С	75	LEU	2.2
1	D	13	GLU	2.2
1	A	379	ASP	2.2
1	D	142[A]	PHE	2.1
1	A	359	GLU	2.1
1	С	291	PRO	2.1
1	D	79	GLY	2.1
1	A	143[A]	ARG	2.0
1	С	79	GLY	2.0
1	С	178	TYR	2.0
1	D	260	GLY	2.0
1	A	157	GLY	2.0

6.2 Non-standard residues in protein, DNA, RNA chains (i)

There are no non-standard protein/DNA/RNA residues in this entry.

6.3 Carbohydrates (i)

There are no monosaccharides in this entry.

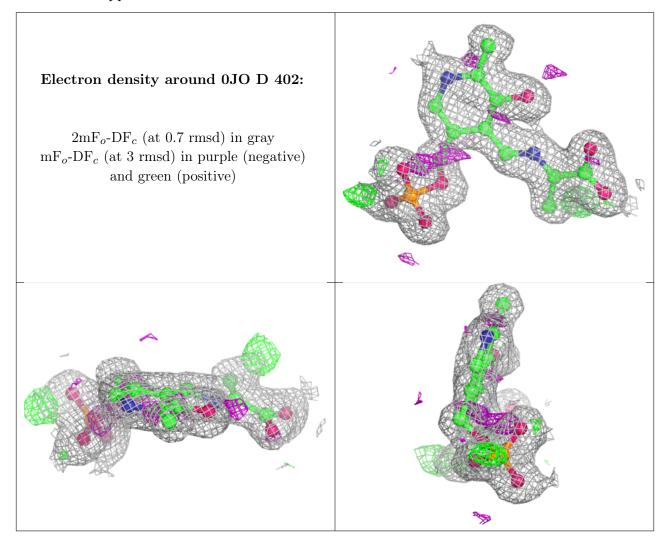
6.4 Ligands (i)

In the following table, the Atoms column lists the number of modelled atoms in the group and the number defined in the chemical component dictionary. The B-factors column lists the minimum, median, 95^{th} percentile and maximum values of B factors of atoms in the group. The column labelled 'Q< 0.9' lists the number of atoms with occupancy less than 0.9.

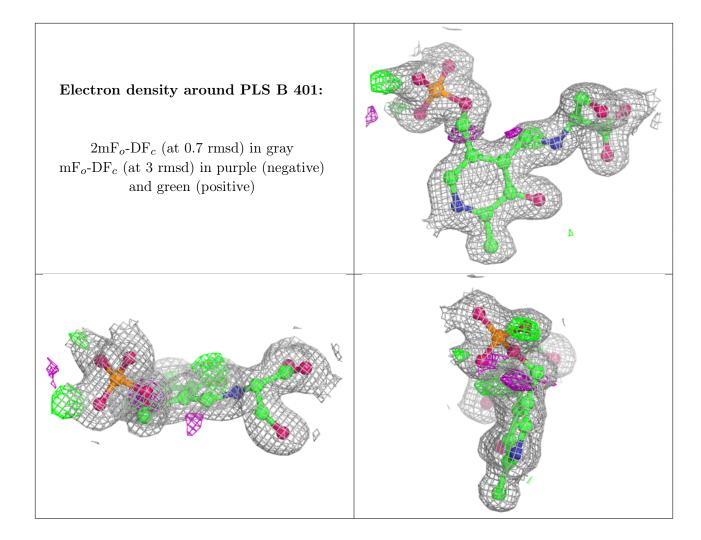


Mol	Type	Chain	Res	Atoms	RSCC	RSR	$\mathbf{B} ext{-}\mathbf{factors}(\mathbf{\mathring{A}}^2)$	Q<0.9
3	NA	С	404	1/1	0.92	0.23	39,39,39,39	0
3	NA	A	403	1/1	0.93	0.28	42,42,42,42	0
3	NA	A	402	1/1	0.93	0.18	25,25,25,25	0
4	0JO	D	402	21/21	0.95	0.10	20,20,23,23	0
2	PLS	В	401	22/22	0.96	0.09	20,22,25,25	0
3	NA	В	402	1/1	0.97	0.13	21,21,21,21	0
3	NA	С	403	1/1	0.97	0.09	25,25,25,25	0
2	PLS	A	401	22/22	0.97	0.10	18,19,22,23	0
2	PLS	С	401	22/22	0.97	0.09	19,20,22,23	0
3	NA	D	401	1/1	0.98	0.13	18,18,18,18	0
3	NA	С	402	1/1	0.98	0.11	17,17,17,17	0

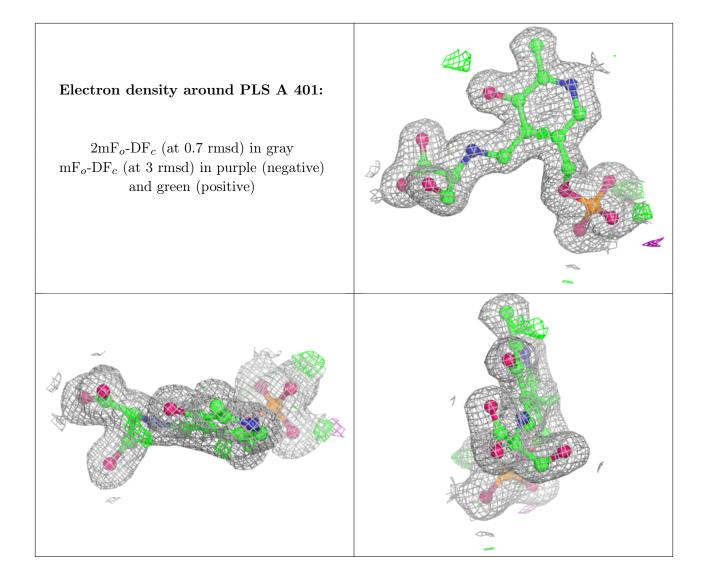
The following is a graphical depiction of the model fit to experimental electron density of all instances of the Ligand of Interest. In addition, ligands with molecular weight > 250 and outliers as shown on the geometry validation Tables will also be included. Each fit is shown from different orientation to approximate a three-dimensional view.



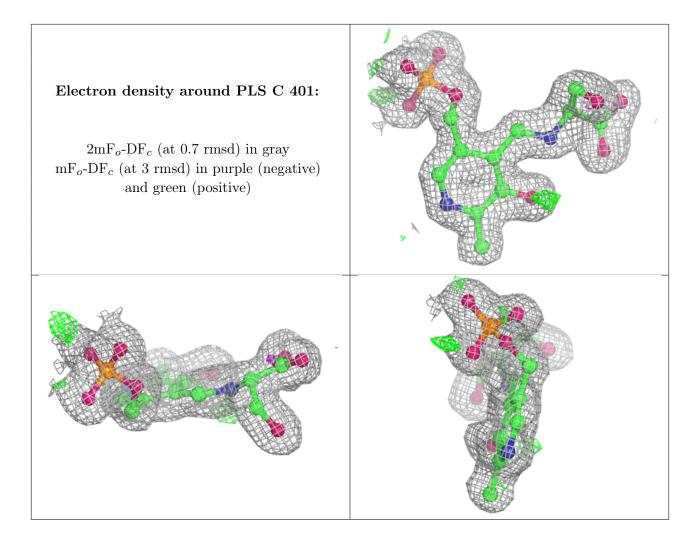












6.5 Other polymers (i)

There are no such residues in this entry.

