

# Full wwPDB X-ray Structure Validation Report (i)

Mar 5, 2024 – 03:10 pm GMT

PDB ID : 8PQB

Title : c-KIT kinase domain in complex with avapritinib derivative 8

Authors: Teuber, A.; Niggenaber, J.; Mueller, M.P.; Rauh, D.

Deposited on : 2023-07-11

Resolution : 1.87 Å(reported)

This is a Full wwPDB X-ray Structure Validation Report for a publicly released PDB entry.

We welcome your comments at validation@mail.wwpdb.org
A user guide is available at
https://www.wwpdb.org/validation/2017/XrayValidationReportHelp
with specific help available everywhere you see the (i) symbol.

The types of validation reports are described at http://www.wwpdb.org/validation/2017/FAQs#types.

The following versions of software and data (see references (1)) were used in the production of this report:

MolProbity: 4.02b-467

Mogul : 1.8.4, CSD as541be (2020)

Xtriage (Phenix) : 1.13

EDS : 2.36

buster-report : 1.1.7 (2018)

Percentile statistics : 20191225.v01 (using entries in the PDB archive December 25th 2019)

Refmac : 5.8.0158

CCP4 : 7.0.044 (Gargrove)

Ideal geometry (proteins) : Engh & Huber (2001) Ideal geometry (DNA, RNA) : Parkinson et al. (1996)

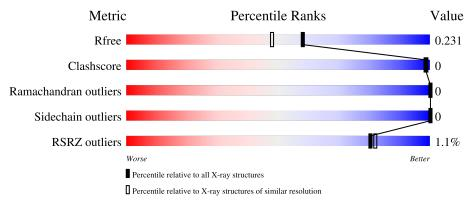
Validation Pipeline (wwPDB-VP) : 2.36

## 1 Overall quality at a glance (i)

The following experimental techniques were used to determine the structure:  $X\text{-}RAY\ DIFFRACTION$ 

The reported resolution of this entry is 1.87 Å.

Percentile scores (ranging between 0-100) for global validation metrics of the entry are shown in the following graphic. The table shows the number of entries on which the scores are based.



Metric	Whole archive	Similar resolution
Metric	$(\#  ext{Entries})$	$(\#  ext{Entries},  ext{ resolution range}( ext{Å}))$
$R_{free}$	130704	9470 (1.90-1.86)
Clashscore	141614	10282 (1.90-1.86)
Ramachandran outliers	138981	10152 (1.90-1.86)
Sidechain outliers	138945	10152 (1.90-1.86)
RSRZ outliers	127900	9303 (1.90-1.86)

The table below summarises the geometric issues observed across the polymeric chains and their fit to the electron density. The red, orange, yellow and green segments of the lower bar indicate the fraction of residues that contain outliers for >=3, 2, 1 and 0 types of geometric quality criteria respectively. A grey segment represents the fraction of residues that are not modelled. The numeric value for each fraction is indicated below the corresponding segment, with a dot representing fractions <=5% The upper red bar (where present) indicates the fraction of residues that have poor fit to the electron density. The numeric value is given above the bar.

$\mathbf{M}$	ol   Cha	in   Length	Quality of chain	
1	Λ	207	85%	14%



## 2 Entry composition (i)

There are 3 unique types of molecules in this entry. The entry contains 2410 atoms, of which 0 are hydrogens and 0 are deuteriums.

In the tables below, the ZeroOcc column contains the number of atoms modelled with zero occupancy, the AltConf column contains the number of residues with at least one atom in alternate conformation and the Trace column contains the number of residues modelled with at most 2 atoms.

• Molecule 1 is a protein called Mast/stem cell growth factor receptor Kit.

$\mathbf{Mol}$	Chain	Residues	Atoms			ZeroOcc	AltConf	Trace			
1	A	280	Total 2217	C 1437	N 364	O 399	S 17	0	4	0	

There are 35 discrepancies between the modelled and reference sequences:

A         548         GLY         -         expression tag         UNP P10721           A         549         SER         -         expression tag         UNP P10721           A         550         MET         -         expression tag         UNP P10721           A         563         SER         ILE         engineered mutation         UNP P10721           A         569         SER         VAL         engineered mutation         UNP P10721           A         609         GLN         TYR         engineered mutation         UNP P10721           A         631         SER         LEU         engineered mutation         UNP P10721           A         651         GLU         MET         engineered mutation         UNP P10721           A         662         HIS         ILE         engineered mutation         UNP P10721           A         662         HIS         ILE         engineered mutation         UNP P10721           A         668         GLU         -         linker         UNP P10721           A         689         PHE         -         linker         UNP P10721           A         690         VAL         -         li	Chain	Residue	Modelled	Actual	Comment	Reference
A         550         MET         -         expression tag         UNP P10721           A         563         SER         ILE         engineered mutation         UNP P10721           A         569         SER         VAL         engineered mutation         UNP P10721           A         609         GLN         TYR         engineered mutation         UNP P10721           A         631         SER         LEU         engineered mutation         UNP P10721           A         651         GLU         MET         engineered mutation         UNP P10721           A         662         HIS         ILE         engineered mutation         UNP P10721           A         662 <t< td=""><td>A</td><td>548</td><td>GLY</td><td>-</td><td>expression tag</td><td>UNP P10721</td></t<>	A	548	GLY	-	expression tag	UNP P10721
A         563         SER         ILE         engineered mutation         UNP P10721           A         569         SER         VAL         engineered mutation         UNP P10721           A         609         GLN         TYR         engineered mutation         UNP P10721           A         631         SER         LEU         engineered mutation         UNP P10721           A         651         GLU         MET         engineered mutation         UNP P10721           A         662         HIS         ILE         engineered mutation         UNP P10721           A         662         PHE         -         linker         UNP P10721           A         662         ALA <td>A</td> <td>549</td> <td>SER</td> <td>-</td> <td>expression tag</td> <td>UNP P10721</td>	A	549	SER	-	expression tag	UNP P10721
A         569         SER         VAL         engineered mutation         UNP P10721           A         609         GLN         TYR         engineered mutation         UNP P10721           A         631         SER         LEU         engineered mutation         UNP P10721           A         651         GLU         MET         engineered mutation         UNP P10721           A         662         HIS         ILE         engineered mutation         UNP P10721           A         668         GLU         -         linker         UNP P10721           A         668         GLU         -         linker         UNP P10721           A         753         LYS         -         linker         UNP P10721           A         754         VAL         -	A	550	MET	-	expression tag	UNP P10721
A         609         GLN         TYR         engineered mutation         UNP P10721           A         631         SER         LEU         engineered mutation         UNP P10721           A         651         GLU         MET         engineered mutation         UNP P10721           A         662         HIS         ILE         engineered mutation         UNP P10721           A         688         GLU         -         linker         UNP P10721           A         689         PHE         -         linker         UNP P10721           A         690         VAL         -         linker         UNP P10721           A         691         PRO         -         linker         UNP P10721           A         692         TYR         -         linker         UNP P10721           A         753         LYS         -         linker         UNP P10721           A         754         VAL         -         linker         UNP P10721           A         755         ALA         -         linker         UNP P10721           A         756         PRO         -         linker         UNP P10721	A	563	SER	ILE	engineered mutation	UNP P10721
A         631         SER         LEU         engineered mutation         UNP P10721           A         651         GLU         MET         engineered mutation         UNP P10721           A         662         HIS         ILE         engineered mutation         UNP P10721           A         688         GLU         -         linker         UNP P10721           A         689         PHE         -         linker         UNP P10721           A         690         VAL         -         linker         UNP P10721           A         691         PRO         -         linker         UNP P10721           A         692         TYR         -         linker         UNP P10721           A         753         LYS         -         linker         UNP P10721           A         754         VAL         -         linker         UNP P10721           A         755         ALA         -         linker         UNP P10721           A         756         PRO         -         linker         UNP P10721           A         758         ASP         -         linker         UNP P10721           A	A	569	SER	VAL	engineered mutation	UNP P10721
A         651         GLU         MET         engineered mutation         UNP P10721           A         662         HIS         ILE         engineered mutation         UNP P10721           A         688         GLU         -         linker         UNP P10721           A         689         PHE         -         linker         UNP P10721           A         690         VAL         -         linker         UNP P10721           A         691         PRO         -         linker         UNP P10721           A         692         TYR         -         linker         UNP P10721           A         753         LYS         -         linker         UNP P10721           A         754         VAL         -         linker         UNP P10721           A         755         ALA         -         linker         UNP P10721           A         756         PRO         -         linker         UNP P10721           A         757         GLU         -         linker         UNP P10721           A         758         ASP         -         linker         UNP P10721           A         760	A				engineered mutation	UNP P10721
A         662         HIS         ILE         engineered mutation         UNP P10721           A         688         GLU         -         linker         UNP P10721           A         689         PHE         -         linker         UNP P10721           A         690         VAL         -         linker         UNP P10721           A         691         PRO         -         linker         UNP P10721           A         692         TYR         -         linker         UNP P10721           A         753         LYS         -         linker         UNP P10721           A         754         VAL         -         linker         UNP P10721           A         755         ALA         -         linker         UNP P10721           A         756         PRO         -         linker         UNP P10721           A         757         GLU         -         linker         UNP P10721           A         758         ASP         -         linker         UNP P10721           A         759         LEU         -         linker         UNP P10721           A         760         TYR </td <td>A</td> <td>631</td> <td>SER</td> <td>LEU</td> <td>engineered mutation</td> <td>UNP P10721</td>	A	631	SER	LEU	engineered mutation	UNP P10721
A         688         GLU         -         linker         UNP P10721           A         689         PHE         -         linker         UNP P10721           A         690         VAL         -         linker         UNP P10721           A         691         PRO         -         linker         UNP P10721           A         692         TYR         -         linker         UNP P10721           A         753         LYS         -         linker         UNP P10721           A         754         VAL         -         linker         UNP P10721           A         755         ALA         -         linker         UNP P10721           A         756         PRO         -         linker         UNP P10721           A         757         GLU         -         linker         UNP P10721           A         758         ASP         -         linker         UNP P10721           A         759         LEU         -         linker         UNP P10721           A         760         TYR         -         linker         UNP P10721           A         761         LYS <td< td=""><td>A</td><td>651</td><td>GLU</td><td>MET</td><td>engineered mutation</td><td>UNP P10721</td></td<>	A	651	GLU	MET	engineered mutation	UNP P10721
A         689         PHE         -         linker         UNP P10721           A         690         VAL         -         linker         UNP P10721           A         691         PRO         -         linker         UNP P10721           A         692         TYR         -         linker         UNP P10721           A         753         LYS         -         linker         UNP P10721           A         754         VAL         -         linker         UNP P10721           A         755         ALA         -         linker         UNP P10721           A         756         PRO         -         linker         UNP P10721           A         757         GLU         -         linker         UNP P10721           A         758         ASP         -         linker         UNP P10721           A         759         LEU         -         linker         UNP P10721           A         760         TYR         -         linker         UNP P10721           A         761         LYS         -         linker         UNP P10721           A         763         PHE <td< td=""><td>A</td><td>662</td><td>HIS</td><td>ILE</td><td>engineered mutation</td><td>UNP P10721</td></td<>	A	662	HIS	ILE	engineered mutation	UNP P10721
A         690         VAL         -         linker         UNP P10721           A         691         PRO         -         linker         UNP P10721           A         692         TYR         -         linker         UNP P10721           A         753         LYS         -         linker         UNP P10721           A         754         VAL         -         linker         UNP P10721           A         755         ALA         -         linker         UNP P10721           A         756         PRO         -         linker         UNP P10721           A         757         GLU         -         linker         UNP P10721           A         758         ASP         -         linker         UNP P10721           A         759         LEU         -         linker         UNP P10721           A         760         TYR         -         linker         UNP P10721           A         761         LYS         -         linker         UNP P10721           A         762         ASP         -         linker         UNP P10721           A         763         PHE <td< td=""><td>A</td><td>688</td><td>GLU</td><td>-</td><td>linker</td><td>UNP P10721</td></td<>	A	688	GLU	-	linker	UNP P10721
A         691         PRO         -         linker         UNP P10721           A         692         TYR         -         linker         UNP P10721           A         753         LYS         -         linker         UNP P10721           A         754         VAL         -         linker         UNP P10721           A         755         ALA         -         linker         UNP P10721           A         756         PRO         -         linker         UNP P10721           A         757         GLU         -         linker         UNP P10721           A         758         ASP         -         linker         UNP P10721           A         759         LEU         -         linker         UNP P10721           A         760         TYR         -         linker         UNP P10721           A         761         LYS         -         linker         UNP P10721           A         762         ASP         -         linker         UNP P10721           A         763         PHE         -         linker         UNP P10721           A         764         LEU <td< td=""><td>A</td><td>689</td><td>PHE</td><td>-</td><td>linker</td><td>UNP P10721</td></td<>	A	689	PHE	-	linker	UNP P10721
A         692         TYR         -         linker         UNP P10721           A         753         LYS         -         linker         UNP P10721           A         754         VAL         -         linker         UNP P10721           A         755         ALA         -         linker         UNP P10721           A         756         PRO         -         linker         UNP P10721           A         757         GLU         -         linker         UNP P10721           A         758         ASP         -         linker         UNP P10721           A         759         LEU         -         linker         UNP P10721           A         760         TYR         -         linker         UNP P10721           A         761         LYS         -         linker         UNP P10721           A         762         ASP         -         linker         UNP P10721           A         763         PHE         -         linker         UNP P10721           A         764         LEU         -         linker         UNP P10721	A	690	VAL	-	linker	UNP P10721
A       753       LYS       -       linker       UNP P10721         A       754       VAL       -       linker       UNP P10721         A       755       ALA       -       linker       UNP P10721         A       756       PRO       -       linker       UNP P10721         A       757       GLU       -       linker       UNP P10721         A       758       ASP       -       linker       UNP P10721         A       759       LEU       -       linker       UNP P10721         A       760       TYR       -       linker       UNP P10721         A       761       LYS       -       linker       UNP P10721         A       762       ASP       -       linker       UNP P10721         A       763       PHE       -       linker       UNP P10721         A       764       LEU       -       linker       UNP P10721	A	691	PRO	-	linker	UNP P10721
A       754       VAL       -       linker       UNP P10721         A       755       ALA       -       linker       UNP P10721         A       756       PRO       -       linker       UNP P10721         A       757       GLU       -       linker       UNP P10721         A       758       ASP       -       linker       UNP P10721         A       759       LEU       -       linker       UNP P10721         A       760       TYR       -       linker       UNP P10721         A       761       LYS       -       linker       UNP P10721         A       762       ASP       -       linker       UNP P10721         A       763       PHE       -       linker       UNP P10721         A       764       LEU       -       linker       UNP P10721	A	692	TYR	-	linker	UNP P10721
A       755       ALA       -       linker       UNP P10721         A       756       PRO       -       linker       UNP P10721         A       757       GLU       -       linker       UNP P10721         A       758       ASP       -       linker       UNP P10721         A       759       LEU       -       linker       UNP P10721         A       760       TYR       -       linker       UNP P10721         A       761       LYS       -       linker       UNP P10721         A       762       ASP       -       linker       UNP P10721         A       763       PHE       -       linker       UNP P10721         A       764       LEU       -       linker       UNP P10721	A	753	LYS	-	linker	UNP P10721
A       756       PRO       -       linker       UNP P10721         A       757       GLU       -       linker       UNP P10721         A       758       ASP       -       linker       UNP P10721         A       759       LEU       -       linker       UNP P10721         A       760       TYR       -       linker       UNP P10721         A       761       LYS       -       linker       UNP P10721         A       762       ASP       -       linker       UNP P10721         A       763       PHE       -       linker       UNP P10721         A       764       LEU       -       linker       UNP P10721	A	754	VAL	-	linker	UNP P10721
A       757       GLU       -       linker       UNP P10721         A       758       ASP       -       linker       UNP P10721         A       759       LEU       -       linker       UNP P10721         A       760       TYR       -       linker       UNP P10721         A       761       LYS       -       linker       UNP P10721         A       762       ASP       -       linker       UNP P10721         A       763       PHE       -       linker       UNP P10721         A       764       LEU       -       linker       UNP P10721	A	755	ALA	-	linker	UNP P10721
A       758       ASP       -       linker       UNP P10721         A       759       LEU       -       linker       UNP P10721         A       760       TYR       -       linker       UNP P10721         A       761       LYS       -       linker       UNP P10721         A       762       ASP       -       linker       UNP P10721         A       763       PHE       -       linker       UNP P10721         A       764       LEU       -       linker       UNP P10721	A	756	PRO	-	linker	UNP P10721
A       759       LEU       -       linker       UNP P10721         A       760       TYR       -       linker       UNP P10721         A       761       LYS       -       linker       UNP P10721         A       762       ASP       -       linker       UNP P10721         A       763       PHE       -       linker       UNP P10721         A       764       LEU       -       linker       UNP P10721	A	757	GLU	-	linker	UNP P10721
A       760       TYR       -       linker       UNP P10721         A       761       LYS       -       linker       UNP P10721         A       762       ASP       -       linker       UNP P10721         A       763       PHE       -       linker       UNP P10721         A       764       LEU       -       linker       UNP P10721	A	758	ASP	-	linker	UNP P10721
A         761         LYS         -         linker         UNP P10721           A         762         ASP         -         linker         UNP P10721           A         763         PHE         -         linker         UNP P10721           A         764         LEU         -         linker         UNP P10721	A	759	LEU	-	linker	UNP P10721
A         762         ASP         -         linker         UNP P10721           A         763         PHE         -         linker         UNP P10721           A         764         LEU         -         linker         UNP P10721	A	760	TYR	-	linker	UNP P10721
A         763         PHE         -         linker         UNP P10721           A         764         LEU         -         linker         UNP P10721	A	761	LYS	-	linker	UNP P10721
A 764 LEU - linker UNP P10721	A	762	ASP	-	linker	UNP P10721
	A	763	PHE	-	linker	UNP P10721
A 765 THR - linker UNP P10721	A	764	LEU	-	linker	UNP P10721
	A	765	THR	-	linker	UNP P10721

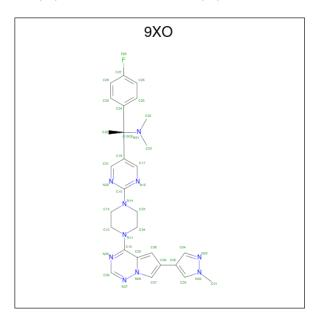
Continued on next page...



n previous	paae
	n previous

Chain	Residue	Modelled	Actual	Comment	Reference
A	768	HIS	ASP	engineered mutation	UNP P10721
A	804	ASN	ARG	engineered mutation	UNP P10721
A	825	ASP	VAL	engineered mutation	UNP P10721
A	844	SER	CYS	engineered mutation	UNP P10721
A	890	SER	LEU	engineered mutation	UNP P10721
A	894	TYR	HIS	engineered mutation	UNP P10721
A	912	ASP	LEU	engineered mutation	UNP P10721
A	923	ASP	LEU	engineered mutation	UNP P10721

• Molecule 2 is (1 {S})-1-(4-fluorophenyl)- {N}, {N}-dimethyl-1-[2-[4-[6-(1-methylpyrazol-4-y l)pyrrolo[2,1-f][1,2,4]triazin-4-yl]piperazin-1-yl]pyrimidin-5-yl]ethanamine (three-letter code: 9XO) (formula:  $C_{28}H_{31}FN_{10}$ ) (labeled as "Ligand of Interest" by depositor).



Mol	Chain	Residues	Atoms		ZeroOcc	AltConf		
2	A	1	Total 39	C 28		N 10	0	0

#### • Molecule 3 is water.

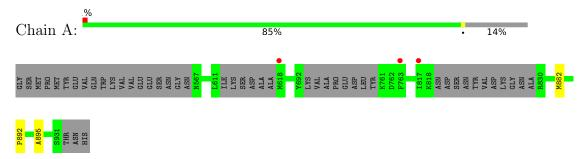
Mol	Chain	Residues	Atoms	ZeroOcc	AltConf
3	A	154	Total O 154 154	0	0



# 3 Residue-property plots (i)

These plots are drawn for all protein, RNA, DNA and oligosaccharide chains in the entry. The first graphic for a chain summarises the proportions of the various outlier classes displayed in the second graphic. The second graphic shows the sequence view annotated by issues in geometry and electron density. Residues are color-coded according to the number of geometric quality criteria for which they contain at least one outlier: green = 0, yellow = 1, orange = 2 and red = 3 or more. A red dot above a residue indicates a poor fit to the electron density (RSRZ > 2). Stretches of 2 or more consecutive residues without any outlier are shown as a green connector. Residues present in the sample, but not in the model, are shown in grey.

• Molecule 1: Mast/stem cell growth factor receptor Kit





# 4 Data and refinement statistics (i)

Property	Value	Source
Space group	P 31 2 1	Depositor
Cell constants	55.67Å 55.67Å 186.08Å	Donogitor
a, b, c, $\alpha$ , $\beta$ , $\gamma$	$90.00^{\circ}$ $90.00^{\circ}$ $120.00^{\circ}$	Depositor
Resolution (Å)	46.67 - 1.87	Depositor
rtesolution (A)	48.21 - 1.87	EDS
% Data completeness	100.0 (46.67-1.87)	Depositor
(in resolution range)	100.0 (48.21-1.87)	EDS
$R_{merge}$	(Not available)	Depositor
$R_{sym}$	(Not available)	Depositor
$< I/\sigma(I) > 1$	2.07 (at 1.87Å)	Xtriage
Refinement program	PHENIX 1.20.1_4487	Depositor
Ρ. Р.	0.198 , 0.234	Depositor
$R, R_{free}$	0.195 , $0.231$	DCC
$R_{free}$ test set	1432 reflections $(5.00\%)$	wwPDB-VP
Wilson B-factor (Å <sup>2</sup> )	37.9	Xtriage
Anisotropy	0.208	Xtriage
Bulk solvent $k_{sol}(e/Å^3)$ , $B_{sol}(Å^2)$	0.35, 43.7	EDS
L-test for twinning <sup>2</sup>	$< L >=0.50, < L^2>=0.34$	Xtriage
Estimated twinning fraction	0.025 for -h,-k,l	Xtriage
$F_o, F_c$ correlation	0.96	EDS
Total number of atoms	2410	wwPDB-VP
Average B, all atoms (Å <sup>2</sup> )	41.0	wwPDB-VP

Xtriage's analysis on translational NCS is as follows: The largest off-origin peak in the Patterson function is 5.37% of the height of the origin peak. No significant pseudotranslation is detected.

<sup>&</sup>lt;sup>2</sup>Theoretical values of <|L|>,  $<L^2>$  for acentric reflections are 0.5, 0.333 respectively for untwinned datasets, and 0.375, 0.2 for perfectly twinned datasets.



<sup>&</sup>lt;sup>1</sup>Intensities estimated from amplitudes.

# 5 Model quality (i)

### 5.1 Standard geometry (i)

Bond lengths and bond angles in the following residue types are not validated in this section: 9XO

The Z score for a bond length (or angle) is the number of standard deviations the observed value is removed from the expected value. A bond length (or angle) with |Z| > 5 is considered an outlier worth inspection. RMSZ is the root-mean-square of all Z scores of the bond lengths (or angles).

Mal	Mol Chain		$\mathbf{lengths}$	Bond	$\mathbf{angles}$
IVIOI	Chain	RMSZ	# Z  > 5	RMSZ	# Z  > 5
1	A	0.32	0/2286	0.54	0/3096

There are no bond length outliers.

There are no bond angle outliers.

There are no chirality outliers.

There are no planarity outliers.

#### 5.2 Too-close contacts (i)

In the following table, the Non-H and H(model) columns list the number of non-hydrogen atoms and hydrogen atoms in the chain respectively. The H(added) column lists the number of hydrogen atoms added and optimized by MolProbity. The Clashes column lists the number of clashes within the asymmetric unit, whereas Symm-Clashes lists symmetry-related clashes.

Mol	Chain	Non-H	H(model)	H(added)	Clashes	Symm-Clashes
1	A	2217	0	2163	2	0
2	A	39	0	0	0	0
3	A	154	0	0	1	0
All	All	2410	0	2163	2	0

The all-atom clashscore is defined as the number of clashes found per 1000 atoms (including hydrogen atoms). The all-atom clashscore for this structure is 0.

All (2) close contacts within the same asymmetric unit are listed below, sorted by their clash magnitude.

Atom-1	1100111 1		$\begin{array}{c} \text{Clash} \\ \text{overlap } (\text{\AA}) \end{array}$
1:A:882:MET:HE1	3:A:1240:HOH:O	2.07	0.53

Continued on next page...



Continued from previous page...

Atom-1	Atom-2	$egin{aligned}  ext{Interatomic} \  ext{distance} \ ( ext{Å}) \end{aligned}$	$egin{aligned}  ext{Clash} \  ext{overlap } ( ext{Å}) \end{aligned}$
1:A:892:PRO:HG2	1:A:895:ALA:HB2	2.00	0.43

There are no symmetry-related clashes.

### 5.3 Torsion angles (i)

#### 5.3.1 Protein backbone (i)

In the following table, the Percentiles column shows the percent Ramachandran outliers of the chain as a percentile score with respect to all X-ray entries followed by that with respect to entries of similar resolution.

The Analysed column shows the number of residues for which the backbone conformation was analysed, and the total number of residues.

Mol	Chain	Analysed	Favoured	Allowed	Outliers	Percentiles	
1	A	276/327 (84%)	273 (99%)	3 (1%)	0	100 100	

There are no Ramachandran outliers to report.

#### 5.3.2 Protein sidechains (i)

In the following table, the Percentiles column shows the percent sidechain outliers of the chain as a percentile score with respect to all X-ray entries followed by that with respect to entries of similar resolution.

The Analysed column shows the number of residues for which the sidechain conformation was analysed, and the total number of residues.

Mol	Chain	Analysed	Rotameric	Outliers	Percentiles		
1	A	236/285 (83%)	236 (100%)	0	100	100	

There are no protein residues with a non-rotameric sidechain to report.

Sometimes sidechains can be flipped to improve hydrogen bonding and reduce clashes. There are no such sidechains identified.

#### 5.3.3 RNA (i)

There are no RNA molecules in this entry.



#### 5.4 Non-standard residues in protein, DNA, RNA chains (i)

There are no non-standard protein/DNA/RNA residues in this entry.

#### 5.5 Carbohydrates (i)

There are no monosaccharides in this entry.

#### 5.6 Ligand geometry (i)

1 ligand is modelled in this entry.

In the following table, the Counts columns list the number of bonds (or angles) for which Mogul statistics could be retrieved, the number of bonds (or angles) that are observed in the model and the number of bonds (or angles) that are defined in the Chemical Component Dictionary. The Link column lists molecule types, if any, to which the group is linked. The Z score for a bond length (or angle) is the number of standard deviations the observed value is removed from the expected value. A bond length (or angle) with |Z| > 2 is considered an outlier worth inspection. RMSZ is the root-mean-square of all Z scores of the bond lengths (or angles).

	Mol	Type	Type Chain	Res	s Link	Bond lengths			Bond angles		
						Counts	RMSZ	# Z  > 2	Counts	RMSZ	# Z  > 2
	2	9XO	A	1001	-	36,44,44	1.80	5 (13%)	41,65,65	2.71	18 (43%)

In the following table, the Chirals column lists the number of chiral outliers, the number of chiral centers analysed, the number of these observed in the model and the number defined in the Chemical Component Dictionary. Similar counts are reported in the Torsion and Rings columns. '-' means no outliers of that kind were identified.

Mol	Type	Chain	Res	Link	Chirals	Torsions	Rings
2	9XO	A	1001	-	-	10/30/40/40	0/6/6/6

#### All (5) bond length outliers are listed below:

Mol	Chain	Res	Type	Atoms	Z	$\operatorname{Observed}(\text{\AA})$	$Ideal(\AA)$
2	A	1001	9XO	C09-N08	-6.81	1.32	1.40
2	A	1001	9XO	C15-N14	5.06	1.45	1.35
2	A	1001	9XO	C39-N02	-3.87	1.31	1.35
2	A	1001	9XO	C10-N11	2.62	1.44	1.37
2	A	1001	9XO	C06-C05	2.03	1.54	1.49

All (18) bond angle outliers are listed below:



Mol	Chain	Res	Type	Atoms	Z	$\operatorname{Observed}({}^o)$	$\operatorname{Ideal}({}^{o})$
2	A	1001	9XO	C17-N16-C15	6.41	121.32	115.64
2	A	1001	9XO	N37-C36-N35	-5.86	119.39	128.59
2	A	1001	9XO	C13-N14-C15	-5.51	112.55	121.69
2	A	1001	9XO	C33-N14-C15	-5.45	112.65	121.69
2	A	1001	9XO	C31-N32-C15	4.98	120.05	115.64
2	A	1001	9XO	C18-C17-N16	-4.52	119.03	123.34
2	A	1001	9XO	C18-C31-N32	-3.60	119.91	123.34
2	A	1001	9XO	C33-N14-C13	3.40	119.03	111.52
2	A	1001	9XO	C01-N02-N03	3.32	124.40	120.50
2	A	1001	9XO	N32-C15-N16	-3.12	121.80	127.06
2	A	1001	9XO	C04-N03-N02	2.95	107.30	104.23
2	A	1001	9XO	C07-C06-C05	-2.81	124.06	127.74
2	A	1001	9XO	N32-C15-N14	2.51	119.61	116.90
2	A	1001	9XO	C34-C33-N14	2.48	115.52	110.70
2	A	1001	9XO	C18-C19-C24	-2.35	108.80	113.05
2	A	1001	9XO	C23-N21-C22	-2.29	105.47	109.53
2	A	1001	9XO	C38-C06-C05	2.28	128.42	126.32
2	A	1001	9XO	C04-C05-C06	-2.04	125.07	127.74

There are no chirality outliers.

All (10) torsion outliers are listed below:

Mol	Chain	Res	Type	Atoms
2	A	1001	9XO	C09-C10-N11-C12
2	A	1001	9XO	N35-C10-N11-C12
2	A	1001	9XO	N35-C10-N11-C34
2	A	1001	9XO	C31-C18-C19-N21
2	A	1001	9XO	C09-C10-N11-C34
2	A	1001	9XO	C18-C19-C24-C25
2	A	1001	9XO	C18-C19-C24-C30
2	A	1001	9XO	N21-C19-C24-C25
2	A	1001	9XO	C20-C19-C24-C30
2	A	1001	9XO	N21-C19-C24-C30

There are no ring outliers.

No monomer is involved in short contacts.

The following is a two-dimensional graphical depiction of Mogul quality analysis of bond lengths, bond angles, torsion angles, and ring geometry for all instances of the Ligand of Interest. In addition, ligands with molecular weight > 250 and outliers as shown on the validation Tables will also be included. For torsion angles, if less then 5% of the Mogul distribution of torsion angles is within 10 degrees of the torsion angle in question, then that torsion angle is considered an outlier. Any bond that is central to one or more torsion angles identified as an outlier by Mogul will be



highlighted in the graph. For rings, the root-mean-square deviation (RMSD) between the ring in question and similar rings identified by Mogul is calculated over all ring torsion angles. If the average RMSD is greater than 60 degrees and the minimal RMSD between the ring in question and any Mogul-identified rings is also greater than 60 degrees, then that ring is considered an outlier. The outliers are highlighted in purple. The color gray indicates Mogul did not find sufficient equivalents in the CSD to analyse the geometry.

### 5.7 Other polymers (i)

There are no such residues in this entry.

### 5.8 Polymer linkage issues (i)

There are no chain breaks in this entry.



### 6 Fit of model and data (i)

#### 6.1 Protein, DNA and RNA chains (i)

In the following table, the column labelled '#RSRZ>2' contains the number (and percentage) of RSRZ outliers, followed by percent RSRZ outliers for the chain as percentile scores relative to all X-ray entries and entries of similar resolution. The OWAB column contains the minimum, median,  $95^{th}$  percentile and maximum values of the occupancy-weighted average B-factor per residue. The column labelled 'Q< 0.9' lists the number of (and percentage) of residues with an average occupancy less than 0.9.

Mol	Chain	Analysed	<rsrz></rsrz>	#RS	$\#\mathrm{RSRZ}{>}2$		$OWAB(Å^2)$	Q<0.9
1	A	280/327 (85%)	-0.05	3 (1%)	80	82	27, 39, 59, 86	0

All (3) RSRZ outliers are listed below:

Mol	Chain	Res	Type	RSRZ
1	A	618	MET	3.0
1	A	763	PHE	2.1
1	A	817	ILE	2.0

#### 6.2 Non-standard residues in protein, DNA, RNA chains (i)

There are no non-standard protein/DNA/RNA residues in this entry.

### 6.3 Carbohydrates (i)

There are no monosaccharides in this entry.

### 6.4 Ligands (i)

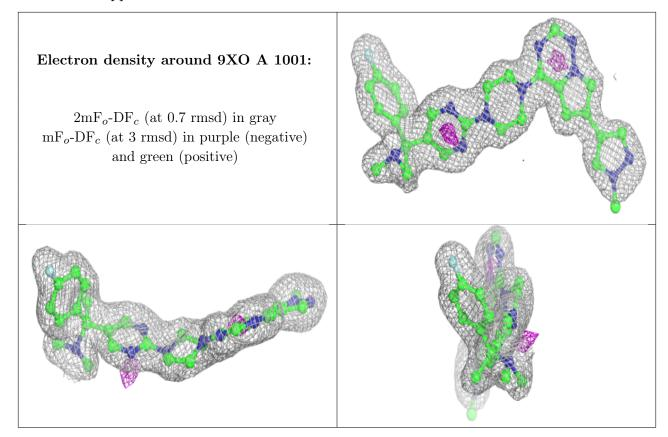
In the following table, the Atoms column lists the number of modelled atoms in the group and the number defined in the chemical component dictionary. The B-factors column lists the minimum, median,  $95^{th}$  percentile and maximum values of B factors of atoms in the group. The column labelled 'Q< 0.9' lists the number of atoms with occupancy less than 0.9.

Mol	Type	Chain	Res	Atoms	RSCC	RSR	$\mathbf{B} ext{-}\mathbf{factors}(\mathbf{\mathring{A}}^2)$	Q < 0.9
2	9XO	A	1001	39/39	0.94	0.11	30,36,43,55	0

The following is a graphical depiction of the model fit to experimental electron density of all instances of the Ligand of Interest. In addition, ligands with molecular weight > 250 and outliers as shown on the geometry validation Tables will also be included. Each fit is shown from different



orientation to approximate a three-dimensional view.



## 6.5 Other polymers (i)

There are no such residues in this entry.

