

Jul 23, 2023 - 04:16 am BST

PDB ID 7PTS : EMDB ID : EMD-13636 Title : RNA origami 5-helix tile McRae, E.K.S.; Andersen, E.S. Authors : Deposited on 2021-09-27 : 5.71 Å(reported) Resolution : Based on initial models 2D1B, ? :

This is a Full wwPDB EM Validation Report for a publicly released PDB entry.

We welcome your comments at *validation@mail.wwpdb.org* A user guide is available at https://www.wwpdb.org/validation/2017/EMValidationReportHelp with specific help available everywhere you see the (i) symbol.

The types of validation reports are described at http://www.wwpdb.org/validation/2017/FAQs#types.

The following versions of software and data (see references (1)) were used in the production of this report:

:	0.0.1. dev 50
:	4.02b-467
:	20191225.v01 (using entries in the PDB archive December 25th 2019)
:	1.9.9
:	Engh & Huber (2001)
:	Parkinson et al. (1996)
:	2.34
	: : : :

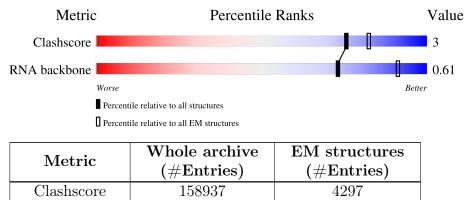
RNA backbone

1 Overall quality at a glance (i)

The following experimental techniques were used to determine the structure: $ELECTRON\ MICROSCOPY$

The reported resolution of this entry is 5.71 Å.

Percentile scores (ranging between 0-100) for global validation metrics of the entry are shown in the following graphic. The table shows the number of entries on which the scores are based.



4643

The table below summarises the geometric issues observed across the polymeric chains and their fit to the map. The red, orange, yellow and green segments of the bar indicate the fraction of residues that contain outliers for $\geq=3, 2, 1$ and 0 types of geometric quality criteria respectively. A grey segment represents the fraction of residues that are not modelled. The numeric value for each fraction is indicated below the corresponding segment, with a dot representing fractions $\leq=5\%$ The upper red bar (where present) indicates the fraction of residues that have poor fit to the EM map (all-atom inclusion < 40%). The numeric value is given above the bar.

859

Mol	Chain	Length	Quality of chain		
			8%		
1	А	558	74%	20%	6%



2 Entry composition (i)

There is only 1 type of molecule in this entry. The entry contains 17906 atoms, of which 6006 are hydrogens and 0 are deuteriums.

In the tables below, the AltConf column contains the number of residues with at least one atom in alternate conformation and the Trace column contains the number of residues modelled with at most 2 atoms.

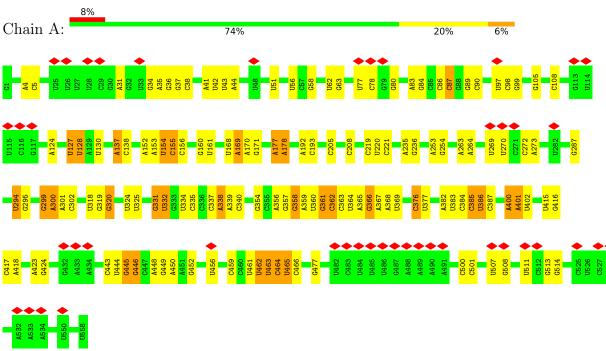
• Molecule 1 is a RNA chain called 5HT-B.

Mol	Chain	Residues			Ato	\mathbf{ms}			AltConf	Trace
1	А	558	Total 17906	C 5312	Н 6006	N 2121	O 3909	Р 558	0	0



3 Residue-property plots (i)

These plots are drawn for all protein, RNA, DNA and oligosaccharide chains in the entry. The first graphic for a chain summarises the proportions of the various outlier classes displayed in the second graphic. The second graphic shows the sequence view annotated by issues in geometry and atom inclusion in map density. Residues are color-coded according to the number of geometric quality criteria for which they contain at least one outlier: green = 0, yellow = 1, orange = 2 and red = 3 or more. A red diamond above a residue indicates a poor fit to the EM map for this residue (all-atom inclusion < 40%). Stretches of 2 or more consecutive residues without any outlier are shown as a green connector. Residues present in the sample, but not in the model, are shown in grey.



• Molecule 1: 5HT-B



4 Experimental information (i)

Property	Value	Source
EM reconstruction method	SINGLE PARTICLE	Depositor
Imposed symmetry	POINT, Not provided	
Number of particles used	54260	Depositor
Resolution determination method	FSC 0.143 CUT-OFF	Depositor
CTF correction method	PHASE FLIPPING AND AMPLITUDE	Depositor
	CORRECTION; Patch CTF estimation	
	(multi) from cryoSPARC.	
Microscope	FEI TITAN KRIOS	Depositor
Voltage (kV)	300	Depositor
Electron dose $(e^-/\text{\AA}^2)$	60	Depositor
Minimum defocus (nm)	750	Depositor
Maximum defocus (nm)	2500	Depositor
Magnification	130000	Depositor
Image detector	GATAN K3 BIOQUANTUM (6k x 4k)	Depositor
Maximum map value	1.037	Depositor
Minimum map value	-0.112	Depositor
Average map value	0.000	Depositor
Map value standard deviation	0.042	Depositor
Recommended contour level	0.366	Depositor
Map size (Å)	331.52, 331.52, 331.52	wwPDB
Map dimensions	128, 128, 128	wwPDB
Map angles (°)	90.0, 90.0, 90.0	wwPDB
Pixel spacing (Å)	2.59, 2.59, 2.59	Depositor



5 Model quality (i)

5.1 Standard geometry (i)

The Z score for a bond length (or angle) is the number of standard deviations the observed value is removed from the expected value. A bond length (or angle) with |Z| > 5 is considered an outlier worth inspection. RMSZ is the root-mean-square of all Z scores of the bond lengths (or angles).

Mol	Chain	Bond	lengths	Bond	angles
	Unam	RMSZ	# Z > 5	RMSZ	# Z > 5
1	А	0.62	0/13305	1.16	0/20738

There are no bond length outliers.

There are no bond angle outliers.

There are no chirality outliers.

There are no planarity outliers.

5.2 Too-close contacts (i)

In the following table, the Non-H and H(model) columns list the number of non-hydrogen atoms and hydrogen atoms in the chain respectively. The H(added) column lists the number of hydrogen atoms added and optimized by MolProbity. The Clashes column lists the number of clashes within the asymmetric unit, whereas Symm-Clashes lists symmetry-related clashes.

Mol	Chain	Non-H	H(model)	H(added)	Clashes	Symm-Clashes
1	А	11900	6006	6006	55	0
All	All	11900	6006	6006	55	0

The all-atom clashscore is defined as the number of clashes found per 1000 atoms (including hydrogen atoms). The all-atom clashscore for this structure is 3.

All (55) close contacts within the same asymmetric unit are listed below, sorted by their clash magnitude.

Atom-1	Atom-2	Interatomic distance (Å)	Clash overlap (Å)
1:A:337:C:H3'	1:A:338:A:H2'	1.75	0.67
1:A:299:G:O2'	1:A:300:A:O5'	2.13	0.65
1:A:337:C:H5'	1:A:338:A:OP2	2.01	0.61
1:A:127:U:H2'	1:A:128:U:C6	2.36	0.60
1:A:299:G:O2'	1:A:300:A:P	2.62	0.58



distance (A)overlap (A) $1:A:154:U:O2'$ $1:A:155:C:OP1$ 2.25 0.55 $1:A:324:U:H2'$ $1:A:325:U:C6$ 2.41 0.55 $1:A:443:C:H2'$ $1:A:444:U:C6$ 2.43 0.54 $1:A:443:C:H2'$ $1:A:449:G:C8$ 2.44 0.53 $1:A:443:C:H2'$ $1:A:449:G:C8$ 2.44 0.53 $1:A:272:C:H2'$ $1:A:273:A:C8$ 2.46 0.51 $1:A:331:G:H2'$ $1:A:332:U:C6$ 2.45 0.50 $1:A:445:G:H3'$ $1:A:446:G:H5''$ 1.92 0.50 $1:A:137:A:O2'$ $1:A:446:G:H5''$ 1.92 0.50 $1:A:334:U:H2'$ $1:A:35:C:C6$ 2.49 0.48 $1:A:263:A:H2'$ $1:A:264:A:C8$ 2.50 0.47 $1:A:35:A:C6$ $1:A:36:G:C5$ 3.02 0.47 $1:A:35:A:C6$ $1:A:36:G:C5$ 3.02 0.47 $1:A:35:A:C6$ $1:A:36:G:C5$ 3.02 0.47 $1:A:37:A:H2'$ $1:A:42:G:C6$ 2.50 0.47 $1:A:42:A:H2'$ $1:A:44:G:H8'$ 1.79 0.47 $1:A:42:A:H2'$ $1:A:44:G:C6$ 2.50 0.47 $1:A:42:A:H2'$ $1:A:44:G:C6$ 2.50 0.47 $1:A:41:A:H2'$ $1:A:42:G:C6$ 2.50 0.47 $1:A:41:A:H2'$ $1:A:42:G:C6$ 2.51 0.45 $1:A:41:A:H2'$ $1:A:42:G:C6$ 2.51 0.45 $1:A:41:A:H2'$ $1:A:42:G:C6$ 2.52 0.44 $1:A:42:A:C2'$ 3.06 0.43 $1:A:44:U:C2'$ $1:A:45:G:C6$	Atom-1	Atom-2	Interatomic	Clash
1:A:324:U:H2' $1:A:325:U:C6$ 2.41 0.55 $1:A:443:C:H2'$ $1:A:444:U:C6$ 2.43 0.54 $1:A:443:C:H2'$ $1:A:449:G:C8$ 2.44 0.53 $1:A:272:C:H2'$ $1:A:273:A:C8$ 2.46 0.51 $1:A:507:U:H2'$ $1:A:273:A:C8$ 2.45 0.50 $1:A:331:G:H2'$ $1:A:308:G:C8$ 2.45 0.50 $1:A:445:G:H3'$ $1:A:46:G:H5''$ 1.92 0.50 $1:A:45:G:H3'$ $1:A:46:G:H5''$ 1.92 0.50 $1:A:137:A:O2'$ $1:A:401:A:N6$ 2.45 0.49 $1:A:33:C:C6$ 2.49 0.48 $1:A:263:A:H2'$ $1:A:264:A:C8$ 2.50 0.47 $1:A:35:C:H2'$ $1:A:49:G:H8$ 1.79 0.47 $1:A:35:A:C6$ $1:A:36:G:C5$ 3.02 0.47 $1:A:35:A:C6$ $1:A:36:G:C5$ 3.02 0.47 $1:A:43:A:H2'$ $1:A:49:G:H8$ 1.79 0.47 $1:A:43:A:H2'$ $1:A:49:G:C6$ 2.50 0.47 $1:A:43:A:H2'$ $1:A:49:G:C6$ 2.50 0.47 $1:A:45:U:P2'$ $1:A:42:G:C8$ 2.50 0.47 $1:A:461:U:H2'$ $1:A:42:G:C8$ 2.50 0.44 $1:A:461:U:H2'$ $1:A:42:G:C8$ 3.06 0.44 $1:A:461:U:H2'$ $1:A:42:G:C8$ 3.06 0.44 $1:A:461:U:H2'$ $1:A:46:G:C8$ 2.52 0.44 $1:A:461:U:H2'$ $1:A:46:G:C8$ 2.52 0.44 $1:A:461:U:C2'$ $1:A:46:U:C2'$ 3.06 0.43 $1:A:461:U$	Atom-1	Atom-2	distance (\AA)	overlap (Å)
1:A:443:C:H2'1:A:444:U:C62.430.541:A:448:A:H2'1:A:449:G:C82.440.531:A:272:C:H2'1:A:273:A:C82.460.511:A:507:U:H2'1:A:508:G:C82.450.511:A:331:G:H2'1:A:332:U:C62.450.501:A:445:G:H3'1:A:46:G:H5''1.920.501:A:137:A:O2'1:A:401:A:N62.450.491:A:334:U:H2'1:A:35:C:C62.490.481:A:63:A:H2'1:A:64:A:C82.500.471:A:7:A:O2'1:A:49:G:H81.790.471:A:48:A:H2'1:A:49:G:C53.020.471:A:35:A:C61:A:36:G:C53.020.471:A:37:A:H1'1:A:449:G:H81.790.471:A:43:A:H2'1:A:449:G:C82.500.471:A:43:A:H2'1:A:449:G:C82.500.471:A:43:A:H2'1:A:449:G:C82.500.471:A:461:U:H2'1:A:424:G:C82.500.471:A:461:U:H2'1:A:424:G:C82.500.451:A:461:U:H2'1:A:42:U:C62.510.451:A:461:U:H2'1:A:42:U:C62.520.441:A:461:U:H2'1:A:45:G:C83.060.441:A:444:U:C21:A:45:G:C83.060.441:A:464:C:O2'1:A:46:U:H5'2.180.441:A:464:C:O2'1:A:46:U:H5'2.180.431:A:463:U:H2'1:A:463:U:O5'2.650.431:A:463:U:H2'1:A:463:U:O5'2.650.431:A:463:U:H2'	1:A:154:U:O2'	1:A:155:C:OP1	2.25	0.55
1:A:448:A:H2'1:A:449:G:C82.440.531:A:272:C:H2'1:A:273:A:C82.460.511:A:507:U:H2'1:A:508:G:C82.450.511:A:331:G:H2'1:A:332:U:C62.450.501:A:445:G:H3'1:A:446:G:H5''1.920.501:A:137:A:O2'1:A:401:A:N62.450.491:A:334:U:H2'1:A:335:C:C62.490.481:A:263:A:H2'1:A:264:A:C82.500.471:A:87:C:H2'1:A:36:G:C53.020.471:A:35:A:C61:A:36:G:C53.020.471:A:35:A:C61:A:384:C:C62.500.471:A:43:A:H2'1:A:449:G:R81.790.471:A:35:A:C61:A:384:C:C62.500.471:A:17:A:H1'1:A:401:A:C62.500.471:A:17:A:H1'1:A:424:G:C82.500.471:A:17:A:O2'1:A:178:A:OP12.270.461:A:41:A:H2'1:A:424:G:C82.500.451:A:41:A:H2'1:A:445:G:C83.060.441:A:444:U:C21:A:477:G:C63.050.451:A:444:U:C21:A:445:G:C83.060.441:A:444:U:C21:A:445:G:C83.060.441:A:464:C:O2'1:A:465:U:H5'2.180.431:A:462:U:C2'1:A:465:U:H5'2.180.431:A:463:U:O2'1:A:464:C:C62.530.431:A:463:U:O2'1:A:464:C:C62.540.431:A:463:U:H2'1:A:464:C:C62.540.431:A:463:U:H2'<	1:A:324:U:H2'	1:A:325:U:C6	2.41	0.55
1:A:272:C:H2' $1:A:273:A:C8$ 2.46 0.51 $1:A:507:U:H2'$ $1:A:508:G:C8$ 2.45 0.51 $1:A:331:G:H2'$ $1:A:332:U:C6$ 2.45 0.50 $1:A:445:G:H3'$ $1:A:446:G:H5''$ 1.92 0.50 $1:A:137:A:O2'$ $1:A:401:A:N6$ 2.45 0.49 $1:A:334:U:H2'$ $1:A:335:C:C6$ 2.49 0.48 $1:A:263:A:H2'$ $1:A:264:A:C8$ 2.50 0.47 $1:A:87:C:H2'$ $1:A:36:G:C5$ 3.02 0.47 $1:A:35:A:C6$ $1:A:36:G:C5$ 3.02 0.47 $1:A:35:A:C6$ $1:A:36:G:C5$ 3.02 0.47 $1:A:35:A:C6$ $1:A:384:C:C6$ 2.50 0.47 $1:A:383:U:H2'$ $1:A:384:C:C6$ 2.50 0.47 $1:A:41:A:H2'$ $1:A:424:G:C8$ 2.50 0.47 $1:A:42:A:C2'$ $1:A:424:G:C8$ 2.50 0.47 $1:A:42:A:C2'$ $1:A:424:G:C8$ 2.50 0.47 $1:A:41:A:H2'$ $1:A:426:U:C6$ 2.51 0.45 $1:A:41:A:H2'$ $1:A:477:G:C6$ 3.05 0.44 $1:A:444:U:C2'$ $1:A:477:G:C6$ 3.06 0.44 $1:A:444:U:C2'$ $1:A:465:U:H5'$ 2.18 0.44 $1:A:424:G:C2'$ 2.66 0.43 $1:A:463:U:O2'$ $1:A:464:C:O2'$ $1:A:465:U:H5'$ 2.18 0.43 $1:A:464:C:O2'$ $1:A:464:C:C6$ 2.53 0.43 $1:A:463:U:O5'$ 2.65 0.43 $1:A:464:C:O2'$ $1:A:464:C:C6$ 2.54 0.43 <t< td=""><td>1:A:443:C:H2'</td><td>1:A:444:U:C6</td><td>2.43</td><td>0.54</td></t<>	1:A:443:C:H2'	1:A:444:U:C6	2.43	0.54
1:A:507:U:H2' $1:A:508:G:C8$ 2.45 0.51 $1:A:331:G:H2'$ $1:A:332:U:C6$ 2.45 0.50 $1:A:445:G:H3'$ $1:A:446:G:H5''$ 1.92 0.50 $1:A:137:A:O2'$ $1:A:401:A:N6$ 2.45 0.49 $1:A:334:U:H2'$ $1:A:335:C:C6$ 2.49 0.48 $1:A:263:A:H2'$ $1:A:264:A:C8$ 2.50 0.47 $1:A:87:C:H2'$ $1:A:449:G:H8$ 1.79 0.47 $1:A:35:A:C6$ $1:A:36:G:C5$ 3.02 0.47 $1:A:333:U:H2'$ $1:A:449:G:H8$ 1.79 0.47 $1:A:333:U:H2'$ $1:A:449:G:C6$ 2.50 0.47 $1:A:333:U:H2'$ $1:A:444:G:C6$ 2.50 0.47 $1:A:137:A:H1'$ $1:A:401:A:C6$ 2.50 0.47 $1:A:423:A:H2'$ $1:A:424:G:C8$ 2.50 0.47 $1:A:423:A:H2'$ $1:A:462:U:C6$ 2.51 0.45 $1:A:41:A:H2'$ $1:A:422:G:C8$ 2.50 0.44 $1:A:444:U:C2$ $1:A:445:G:C8$ 3.06 0.44 $1:A:444:U:C2$ $1:A:445:G:C8$ 3.06 0.44 $1:A:444:U:C2$ $1:A:465:U:H5'$ 2.18 0.44 $1:A:108:C:C2$ $1:A:465:U:H5'$ 2.18 0.43 $1:A:462:U:C2'$ $1:A:463:U:H2'$ $1:A:463:U:H2'$ $1:A:463:U:H2'$ $1:A:462:U:C2'$ $1:A:463:U:H2'$ $1:A:463:U:H2'$ $1:A:463:U:H2'$ $1:A:462:U:C2'$ $1:A:463:U:H2'$ $1:A:463:U:H2'$ $1:A:463:U:H2'$ $1:A:462:U:C2'$ $1:A:463:U:H2'$ $1:A:463:U:H2'$ $1:A:463:U:H2$	1:A:448:A:H2'	1:A:449:G:C8	2.44	0.53
1:A:331:G:H2' $1:A:332:U:C6$ 2.45 0.50 $1:A:445:G:H3'$ $1:A:446:G:H5''$ 1.92 0.50 $1:A:137:A:O2'$ $1:A:401:A:N6$ 2.45 0.49 $1:A:334:U:H2'$ $1:A:335:C:C6$ 2.49 0.48 $1:A:263:A:H2'$ $1:A:335:C:C6$ 2.49 0.48 $1:A:263:A:H2'$ $1:A:64:A:C8$ 2.50 0.47 $1:A:87:C:H2'$ $1:A:87:C:O2$ 2.14 0.47 $1:A:35:A:C6$ $1:A:36:G:C5$ 3.02 0.47 $1:A:335:A:C6$ $1:A:36:G:C5$ 3.02 0.47 $1:A:338:U:H2'$ $1:A:44:49:G:R8$ 2.50 0.47 $1:A:33:A:H2'$ $1:A:401:A:C6$ 2.50 0.47 $1:A:137:A:H1'$ $1:A:401:A:C6$ 2.50 0.47 $1:A:423:A:H2'$ $1:A:424:G:C8$ 2.50 0.47 $1:A:423:A:H2'$ $1:A:424:G:C8$ 2.50 0.47 $1:A:417:A:O2'$ $1:A:477:G:C6$ 3.05 0.45 $1:A:41:A:H2'$ $1:A:42:U:C6$ 2.52 0.44 $1:A:444:U:C2$ $1:A:445:G:C8$ 3.06 0.44 $1:A:444:U:C2$ $1:A:445:G:C8$ 2.52 0.44 $1:A:464:C:O2'$ $1:A:465:U:H5'$ 2.18 0.43 $1:A:464:C:O2'$ $1:A:463:U:O5'$ 2.65 0.43 $1:A:463:U:H2'$ $1:A:463:U:O5'$ 2.65 0.43 $1:A:463:U:H2'$ $1:A:464:C:C6$ 2.53 0.43 $1:A:463:U:H2'$ $1:A:464:C:C6$ 2.54 0.43 $1:A:463:U:H2'$ $1:A:366:G:H5'$ 2.18 <td>1:A:272:C:H2'</td> <td>1:A:273:A:C8</td> <td>2.46</td> <td>0.51</td>	1:A:272:C:H2'	1:A:273:A:C8	2.46	0.51
1:A:445:G:H3' $1:A:446:G:H5''$ 1.92 0.50 $1:A:137:A:O2'$ $1:A:401:A:N6$ 2.45 0.49 $1:A:334:U:H2'$ $1:A:335:C:C6$ 2.49 0.48 $1:A:263:A:H2'$ $1:A:335:C:C6$ 2.49 0.48 $1:A:263:A:H2'$ $1:A:35:C:O2$ 2.14 0.47 $1:A:87:C:H2'$ $1:A:87:C:O2$ 2.14 0.47 $1:A:35:A:C6$ $1:A:36:G:C5$ 3.02 0.47 $1:A:35:A:C6$ $1:A:36:G:C5$ 3.02 0.47 $1:A:338:U:H2'$ $1:A:449:G:C8$ 2.50 0.47 $1:A:33:A:H2'$ $1:A:401:A:C6$ 2.50 0.47 $1:A:137:A:H1'$ $1:A:424:G:C8$ 2.50 0.47 $1:A:423:A:H2'$ $1:A:424:G:C8$ 2.50 0.47 $1:A:423:A:H2'$ $1:A:424:G:C8$ 2.50 0.47 $1:A:417:A:O2'$ $1:A:477:G:C6$ 3.05 0.45 $1:A:461:U:H2'$ $1:A:462:U:C6$ 2.51 0.45 $1:A:41A:H2'$ $1:A:42:U:C6$ 2.52 0.44 $1:A:41A:H2'$ $1:A:445:G:C8$ 3.06 0.44 $1:A:444:U:C2$ $1:A:445:G:C8$ 2.52 0.44 $1:A:464:C:O2'$ $1:A:465:U:H5'$ 2.18 0.43 $1:A:463:U:H2'$ $1:A:463:U:O5'$ 2.65 0.43 $1:A:463:U:H2'$ $1:A:463:U:O5'$ 2.65 0.43 $1:A:463:U:H2'$ $1:A:464:C:C6$ 2.53 0.43 $1:A:463:U:H2'$ $1:A:464:C:C6$ 2.54 0.43 $1:A:463:U:H2'$ $1:A:356:G:H5'$ 2.18 <td< td=""><td>1:A:507:U:H2'</td><td>1:A:508:G:C8</td><td>2.45</td><td>0.51</td></td<>	1:A:507:U:H2'	1:A:508:G:C8	2.45	0.51
1:A:137:A:O2'1:A:401:A:N62.450.491:A:334:U:H2'1:A:335:C:C62.490.481:A:263:A:H2'1:A:335:C:C62.490.481:A:263:A:H2'1:A:264:A:C82.500.471:A:87:C:H2'1:A:87:C:O22.140.471:A:35:A:C61:A:36:G:C53.020.471:A:35:A:C61:A:36:G:C53.020.471:A:35:A:C61:A:36:C:C62.500.471:A:37:A:H1'1:A:401:A:C62.500.471:A:137:A:H1'1:A:424:G:C82.500.471:A:137:A:H2'1:A:424:G:C82.500.471:A:17:A:O2'1:A:178:A:OP12.270.461:A:461:U:H2'1:A:462:U:C62.510.451:A:41:A:H2'1:A:445:G:C83.050.441:A:41:A:H2'1:A:445:G:C83.060.441:A:441:U:C21:A:445:G:C83.060.441:A:444:U:C21:A:445:G:C83.060.431:A:464:C:O2'1:A:465:U:H5'2.180.441:A:464:C:O2'1:A:463:U:O5'2.650.431:A:463:U:H2'1:A:463:U:O5'2.650.431:A:463:U:H2'1:A:464:C:C62.530.431:A:463:U:H2'1:A:366:G:H5'2.180.431:A:463:U:H2'1:A:366:G:H5'2.180.431:A:34:U:H2'1:A:356:A:C82.540.431:A:34:U:H2'1:A:356:C:H61.830.431:A:34:U:H2'1:A:366:G:O62.520.431:A:34:U:H2' <td>1:A:331:G:H2'</td> <td>1:A:332:U:C6</td> <td>2.45</td> <td>0.50</td>	1:A:331:G:H2'	1:A:332:U:C6	2.45	0.50
1:A:334:U:H2' $1:A:335:C:C6$ 2.49 0.48 $1:A:263:A:H2'$ $1:A:264:A:C8$ 2.50 0.47 $1:A:87:C:H2'$ $1:A:264:A:C8$ 2.50 0.47 $1:A:87:C:H2'$ $1:A:87:C:O2$ 2.14 0.47 $1:A:48:A:H2'$ $1:A:449:G:H8$ 1.79 0.47 $1:A:35:A:C6$ $1:A:36:G:C5$ 3.02 0.47 $1:A:35:A:C6'$ $1:A:384:C:C6$ 2.50 0.47 $1:A:137:A:H1'$ $1:A:40:A:C6$ 2.50 0.47 $1:A:423:A:H2'$ $1:A:42:G:C8$ 2.50 0.47 $1:A:47:C2'$ $1:A:42:G:C8$ 2.50 0.47 $1:A:47:C2'$ $1:A:42:G:C8$ 2.50 0.47 $1:A:41:A:H2'$ $1:A:42:G:C8$ 2.50 0.47 $1:A:41:A:H2'$ $1:A:42:G:C8$ 2.50 0.44 $1:A:461:U:H2'$ $1:A:462:U:C6$ 2.51 0.45 $1:A:41:A:H2'$ $1:A:42:U:C6$ 2.52 0.44 $1:A:44:U:C2$ $1:A:445:G:C8$ 3.06 0.44 $1:A:44:U:C2$ $1:A:445:G:C8$ 2.52 0.44 $1:A:464:C:O2'$ $1:A:465:U:H5'$ 2.18 0.43 $1:A:464:C:O2'$ $1:A:463:U:O5'$ 2.65 0.43 $1:A:463:U:H2'$ $1:A:463:U:O5'$ 2.65 0.43 $1:A:463:U:H2'$ $1:A:463:U:O5'$ 2.65 0.43 $1:A:464:C:C6$ 2.53 0.43 $1:A:365:A:O2'$ $1:A:464:C:C6$ 2.54 0.43 $1:A:365:A:O2'$ $1:A:336:G:G:G6$ 2.52 0.43 $1:A:464:C:C6'$	1:A:445:G:H3'	1:A:446:G:H5"	1.92	0.50
1:A:263:A:H2' $1:A:264:A:C8$ 2.50 0.47 $1:A:87:C:H2'$ $1:A:87:C:O2$ 2.14 0.47 $1:A:87:C:H2'$ $1:A:87:C:O2$ 2.14 0.47 $1:A:87:C:H2'$ $1:A:449:G:H8$ 1.79 0.47 $1:A:35:A:C6$ $1:A:36:G:C5$ 3.02 0.47 $1:A:383:U:H2'$ $1:A:36:G:C6$ 2.50 0.47 $1:A:383:U:H2'$ $1:A:384:C:C6$ 2.50 0.47 $1:A:137:A:H1'$ $1:A:401:A:C6$ 2.50 0.47 $1:A:137:A:H2'$ $1:A:42:G:C8$ 2.50 0.47 $1:A:142:A:H2'$ $1:A:42:G:C8$ 2.50 0.47 $1:A:17:A:O2'$ $1:A:17:A:OP1$ 2.27 0.46 $1:A:461:U:H2'$ $1:A:462:U:C6$ 2.51 0.45 $1:A:461:U:H2'$ $1:A:462:U:C6$ 2.52 0.44 $1:A:41:A:H2'$ $1:A:42:U:C6$ 2.52 0.44 $1:A:41:A:H2'$ $1:A:42:U:C6$ 2.52 0.44 $1:A:44:U:C2$ $1:A:445:G:C8$ 3.06 0.44 $1:A:44:U:C2$ $1:A:445:U:C6$ 2.52 0.44 $1:A:46:C:O2'$ $1:A:46:U:C2'$ 3.06 0.43 $1:A:46:U:C2'$ $1:A:46:U:C5'$ 2.65 0.43 $1:A:46:U:C2'$ $1:A:46:U:C6$ 2.53 0.43 $1:A:46:U:C2'$ $1:A:46:U:C6$ 2.53 0.43 $1:A:46:U:C2'$ $1:A:46:U:C6$ 2.54 0.43 $1:A:46:U:C2'$ $1:A:46:U:C6$ 2.54 0.43 $1:A:46:U:C2'$ $1:A:46:C:C6$ 2.54 0.43 <	1:A:137:A:O2'	1:A:401:A:N6	2.45	0.49
1:A:87:C:H2' $1:A:87:C:O2$ 2.14 0.47 $1:A:448:A:H2'$ $1:A:449:G:H8$ 1.79 0.47 $1:A:35:A:C6$ $1:A:36:G:C5$ 3.02 0.47 $1:A:383:U:H2'$ $1:A:384:C:C6$ 2.50 0.47 $1:A:137:A:H1'$ $1:A:401:A:C6$ 2.50 0.47 $1:A:137:A:H1'$ $1:A:401:A:C6$ 2.50 0.47 $1:A:137:A:H1'$ $1:A:42:G:C8$ 2.50 0.47 $1:A:142:A:H2'$ $1:A:42:G:C8$ 2.50 0.47 $1:A:17:A:O2'$ $1:A:178:A:OP1$ 2.27 0.46 $1:A:461:U:H2'$ $1:A:462:U:C6$ 2.51 0.45 $1:A:461:U:H2'$ $1:A:477:G:C6$ 3.05 0.45 $1:A:41:A:H2'$ $1:A:42:U:C6$ 2.52 0.44 $1:A:41:A:H2'$ $1:A:445:G:C8$ 3.06 0.44 $1:A:415:U:H2'$ $1:A:445:G:C8$ 2.52 0.44 $1:A:464:C:O2'$ $1:A:465:U:H5'$ 2.18 0.44 $1:A:108:C:C2$ $1:A:463:U:O5'$ 2.65 0.43 $1:A:463:U:H2'$ $1:A:464:C:C6$ 2.53 0.43 $1:A:463:U:H2'$ $1:A:464:C:C6$ 2.53 0.43 $1:A:463:U:H2'$ $1:A:464:C:C6$ 2.53 0.43 $1:A:49:G:H2'$ $1:A:464:C:C6$ 2.54 0.43 $1:A:49:G:H2'$ $1:A:366:G:H5'$ 2.18 0.43 $1:A:365:A:O2'$ $1:A:366:G:H5'$ 2.18 0.43 $1:A:49:G:H2'$ $1:A:366:G:CO6$ 2.52 0.43 $1:A:334:U:H2'$ $1:A:366:G:O6$ 2.52 <t< td=""><td>1:A:334:U:H2'</td><td>1:A:335:C:C6</td><td>2.49</td><td>0.48</td></t<>	1:A:334:U:H2'	1:A:335:C:C6	2.49	0.48
1:A:448:A:H2'1:A:449:G:H81.790.471:A:35:A:C61:A:36:G:C53.020.471:A:383:U:H2'1:A:384:C:C62.500.471:A:137:A:H1'1:A:401:A:C62.500.471:A:423:A:H2'1:A:424:G:C82.500.471:A:177:A:O2'1:A:178:A:OP12.270.461:A:461:U:H2'1:A:462:U:C62.510.451:A:320:G:C61:A:477:G:C63.050.451:A:41:A:H2'1:A:42:U:C62.520.441:A:444:U:C21:A:445:G:C83.060.441:A:415:U:H2'1:A:445:G:C83.060.441:A:415:U:H2'1:A:465:U:H5'2.180.441:A:108:C:C21:A:124:A:C23.060.431:A:463:U:C2'1:A:463:U:O5'2.650.431:A:463:U:C2'1:A:464:C:C62.530.431:A:463:U:H2'1:A:464:C:C62.530.431:A:463:U:H2'1:A:464:C:C62.540.431:A:49:G:H2'1:A:464:C:C62.540.431:A:49:G:H2'1:A:366:G:H5'2.180.431:A:49:G:H2'1:A:366:G:H5'2.180.431:A:34:U:H2'1:A:366:G:H5'2.180.431:A:365:A:O2'1:A:366:G:H5'2.180.431:A:365:A:O2'1:A:366:G:H5'2.180.431:A:365:A:N61:A:366:G:O62.520.431:A:365:A:N61:A:366:G:O62.520.431:A:365:A:N61:A:366:G:O62.540.421:A:365:	1:A:263:A:H2'	1:A:264:A:C8	2.50	0.47
1:A:35:A:C6 $1:A:36:G:C5$ 3.02 0.47 $1:A:383:U:H2'$ $1:A:384:C:C6$ 2.50 0.47 $1:A:137:A:H1'$ $1:A:401:A:C6$ 2.50 0.47 $1:A:137:A:H2'$ $1:A:401:A:C6$ 2.50 0.47 $1:A:423:A:H2'$ $1:A:424:G:C8$ 2.50 0.47 $1:A:423:A:H2'$ $1:A:424:G:C8$ 2.50 0.47 $1:A:177:A:O2'$ $1:A:178:A:OP1$ 2.27 0.46 $1:A:417:A:O2'$ $1:A:462:U:C6$ 2.51 0.45 $1:A:320:G:C6$ $1:A:477:G:C6$ 3.05 0.45 $1:A:41:A:H2'$ $1:A:42:U:C6$ 2.52 0.44 $1:A:41:A:H2'$ $1:A:445:G:C8$ 3.06 0.44 $1:A:415:U:H2'$ $1:A:445:G:C8$ 3.06 0.44 $1:A:415:U:H2'$ $1:A:465:U:H5'$ 2.18 0.44 $1:A:108:C:C2$ $1:A:463:U:O5'$ 2.65 0.43 $1:A:464:C:O2'$ $1:A:463:U:O5'$ 2.65 0.43 $1:A:463:U:H2'$ $1:A:463:U:O5'$ 2.65 0.43 $1:A:463:U:H2'$ $1:A:463:U:O5'$ 2.65 0.43 $1:A:463:U:H2'$ $1:A:300:A:H3'$ 2.49 0.43 $1:A:463:U:H2'$ $1:A:366:G:H5'$ 2.18 0.43 $1:A:49:G:H2'$ $1:A:356:A:H2'$ $1:A:366:G:H5'$ 2.18 $1:A:365:A:O2'$ $1:A:366:G:H5'$ 2.18 0.43 $1:A:365:A:O2'$ $1:A:356:G:H5'$ 2.18 0.43 $1:A:365:A:O2'$ $1:A:356:G:O6$ 2.52 0.43 $1:A:365:A:O2'$ $1:A:356:G:O6$ </td <td>1:A:87:C:H2'</td> <td>1:A:87:C:O2</td> <td>2.14</td> <td>0.47</td>	1:A:87:C:H2'	1:A:87:C:O2	2.14	0.47
1:A:383:U:H2' $1:A:384:C:C6$ 2.50 0.47 $1:A:137:A:H1'$ $1:A:401:A:C6$ 2.50 0.47 $1:A:137:A:H2'$ $1:A:424:G:C8$ 2.50 0.47 $1:A:423:A:H2'$ $1:A:424:G:C8$ 2.50 0.47 $1:A:177:A:O2'$ $1:A:178:A:OP1$ 2.27 0.46 $1:A:461:U:H2'$ $1:A:462:U:C6$ 2.51 0.45 $1:A:320:G:C6$ $1:A:477:G:C6$ 3.05 0.45 $1:A:41:A:H2'$ $1:A:42:U:C6$ 2.52 0.44 $1:A:41:A:H2'$ $1:A:445:G:C8$ 3.06 0.44 $1:A:415:U:H2'$ $1:A:445:G:C8$ 3.06 0.44 $1:A:45:U:H2'$ $1:A:465:U:H5'$ 2.18 0.44 $1:A:108:C:C2$ $1:A:465:U:H5'$ 2.18 0.43 $1:A:464:C:O2'$ $1:A:463:U:O5'$ 2.65 0.43 $1:A:463:U:C2'$ $1:A:463:U:O5'$ 2.65 0.43 $1:A:463:U:H2'$ $1:A:463:U:O5'$ 2.65 0.43 $1:A:463:U:H2'$ $1:A:464:C:C6$ 2.53 0.43 $1:A:463:U:H2'$ $1:A:366:G:H5'$ 2.18 0.43 $1:A:463:U:H2'$ $1:A:366:G:H5'$ 2.18 0.43 $1:A:365:A:O2'$ $1:A:356:G:H5'$ 2.18 0.43 $1:A:365:A:O2'$ $1:A:356:G:H5'$ 2.18 0.43 $1:A:365:A:O2'$ $1:A:356:G:H5'$ 2.18 0.43 $1:A:365:A:O2'$ $1:A:356:G:O6$ 2.52 0.43 $1:A:365:A:N6$ $1:A:366:G:O6$ 2.52 0.43 $1:A:365:A:N6$ $1:A:366:G:O6$	1:A:448:A:H2'	1:A:449:G:H8	1.79	0.47
1:A:137:A:H1'1:A:401:A:C62.50 0.47 1:A:423:A:H2'1:A:424:G:C82.50 0.47 1:A:177:A:O2'1:A:178:A:OP12.27 0.46 1:A:177:A:O2'1:A:178:A:OP12.27 0.46 1:A:461:U:H2'1:A:462:U:C62.51 0.45 1:A:320:G:C61:A:477:G:C6 3.05 0.45 1:A:41:A:H2'1:A:42:U:C62.52 0.44 1:A:41:D:U:C21:A:445:G:C8 3.06 0.44 1:A:415:U:H2'1:A:466:U:C82.52 0.44 1:A:415:U:H2'1:A:465:U:H5' 2.18 0.44 1:A:108:C:C21:A:465:U:H5' 2.18 0.44 1:A:385:C:H2'1:A:386:U:C6 2.54 0.43 1:A:462:U:C2'1:A:464:C:C6 2.53 0.43 1:A:463:U:H2'1:A:464:C:C6 2.53 0.43 1:A:463:U:H2'1:A:464:C:C6 2.53 0.43 1:A:463:U:H2'1:A:464:C:C6 2.53 0.43 1:A:463:U:H2'1:A:366:G:H5' 2.18 0.43 1:A:463:U:H2'1:A:366:G:H5' 2.18 0.43 1:A:365:A:O2'1:A:366:G:H5' 2.18 0.43 1:A:365:A:N61:A:366:G:O6 2.52 0.43 1:A:365:A:N61:A:366:G:O6 2.52 0.43 1:A:365:A:N61:A:366:G:O6 2.52 0.43 1:A:366:A:H2'1:A:377:U:C6 2.55 0.42 1:A:356:A:H2'1:A:357:G:C8 2.54 0.42 1:A:356:A:H2'1:A:357:G:C8 2.20 0.41 <	1:A:35:A:C6	1:A:36:G:C5	3.02	0.47
1:A:423:A:H2'1:A:424:G:C82.500.471:A:177:A:O2'1:A:178:A:OP12.270.461:A:461:U:H2'1:A:462:U:C62.510.451:A:320:G:C61:A:477:G:C63.050.451:A:41:A:H2'1:A:42:U:C62.520.441:A:41:A:H2'1:A:42:G:C83.060.441:A:415:U:H2'1:A:445:G:C83.060.441:A:415:U:H2'1:A:465:U:H5'2.180.441:A:108:C:C21:A:465:U:H5'2.180.441:A:108:C:C21:A:463:U:O5'2.650.431:A:463:U:H2'1:A:463:U:O5'2.650.431:A:463:U:H2'1:A:464:C:C62.530.431:A:463:U:H2'1:A:300:A:H3'2.490.431:A:365:A:O2'1:A:366:G:H5'2.180.431:A:334:U:H2'1:A:335:C:H61.830.431:A:365:A:N61:A:366:G:O62.520.431:A:365:A:N61:A:366:G:O62.520.431:A:365:A:N61:A:366:G:O62.520.431:A:36:A:N61:A:366:G:O62.520.431:A:36:A:N61:A:366:G:O62.520.431:A:36:A:N61:A:366:G:O62.520.421:A:35:A:N61:A:377:U:C62.550.421:A:35:A:H2'1:A:357:G:C82.540.421:A:35:A:H2'1:A:36:O'2.200.41	1:A:383:U:H2'	1:A:384:C:C6	2.50	0.47
1:A:177:A:O2' $1:A:178:A:OP1$ 2.27 0.46 $1:A:461:U:H2'$ $1:A:462:U:C6$ 2.51 0.45 $1:A:320:G:C6$ $1:A:477:G:C6$ 3.05 0.45 $1:A:320:G:C6$ $1:A:477:G:C6$ 3.05 0.45 $1:A:41:A:H2'$ $1:A:42:U:C6$ 2.52 0.44 $1:A:41:A:H2'$ $1:A:42:U:C6$ 2.52 0.44 $1:A:41:A:H2'$ $1:A:445:G:C8$ 3.06 0.44 $1:A:41:U:C2$ $1:A:445:G:C8$ 2.52 0.44 $1:A:464:C:O2'$ $1:A:465:U:H5'$ 2.18 0.44 $1:A:108:C:C2$ $1:A:124:A:C2$ 3.06 0.43 $1:A:385:C:H2'$ $1:A:386:U:C6$ 2.54 0.43 $1:A:462:U:C2'$ $1:A:463:U:O5'$ 2.65 0.43 $1:A:463:U:H2'$ $1:A:464:C:C6$ 2.53 0.43 $1:A:299:G:C2'$ $1:A:300:A:H3'$ 2.49 0.43 $1:A:365:A:O2'$ $1:A:366:G:H5'$ 2.18 0.43 $1:A:334:U:H2'$ $1:A:350:A:C8$ 2.54 0.43 $1:A:365:A:N6$ $1:A:366:G:O6$ 2.52 0.43 $1:A:365:A:N6$ $1:A:366:G:O6$ 2.52 0.43 $1:A:365:A:N6$ $1:A:377:U:C6$ 2.54 0.42 $1:A:356:A:H2'$ $1:A:377:U:C6$ 2.54 0.42 $1:A:356:A:H2'$ $1:A:357:G:C8$ 2.54 0.42	1:A:137:A:H1'	1:A:401:A:C6	2.50	0.47
1:A:461:U:H2' $1:A:462:U:C6$ 2.51 0.45 $1:A:320:G:C6$ $1:A:477:G:C6$ 3.05 0.45 $1:A:41:A:H2'$ $1:A:42:U:C6$ 2.52 0.44 $1:A:41:A:H2'$ $1:A:42:U:C6$ 2.52 0.44 $1:A:444:U:C2$ $1:A:445:G:C8$ 3.06 0.44 $1:A:415:U:H2'$ $1:A:445:G:C8$ 2.52 0.44 $1:A:464:C:O2'$ $1:A:465:U:H5'$ 2.18 0.44 $1:A:108:C:C2$ $1:A:465:U:H5'$ 2.18 0.44 $1:A:108:C:C2$ $1:A:124:A:C2$ 3.06 0.43 $1:A:385:C:H2'$ $1:A:386:U:C6$ 2.54 0.43 $1:A:462:U:C2'$ $1:A:463:U:O5'$ 2.65 0.43 $1:A:463:U:H2'$ $1:A:464:C:C6$ 2.53 0.43 $1:A:299:G:C2'$ $1:A:300:A:H3'$ 2.49 0.43 $1:A:365:A:O2'$ $1:A:366:G:H5'$ 2.18 0.43 $1:A:365:A:O2'$ $1:A:356:G:H5'$ 2.18 0.43 $1:A:365:A:O2'$ $1:A:356:G:C6$ 2.52 0.43 $1:A:365:A:N6$ $1:A:366:G:O6$ 2.52 0.43 $1:A:365:A:N6$ $1:A:366:G:O6$ 2.52 0.43 $1:A:365:A:N6$ $1:A:377:U:C6$ 2.54 0.42 $1:A:356:A:H2'$ $1:A:357:G:C8$ 2.54 0.42 $1:A:356:A:H2'$ $1:A:357:G:C8$ 2.54 0.42	1:A:423:A:H2'	1:A:424:G:C8	2.50	0.47
1:A:320:G:C6 $1:A:477:G:C6$ 3.05 0.45 $1:A:41:A:H2'$ $1:A:42:U:C6$ 2.52 0.44 $1:A:44:U:C2$ $1:A:445:G:C8$ 3.06 0.44 $1:A:44:U:C2$ $1:A:445:G:C8$ 2.52 0.44 $1:A:415:U:H2'$ $1:A:46:U:H5'$ 2.18 0.44 $1:A:464:C:O2'$ $1:A:465:U:H5'$ 2.18 0.44 $1:A:108:C:C2$ $1:A:465:U:H5'$ 2.18 0.43 $1:A:35:C:H2'$ $1:A:386:U:C6$ 2.54 0.43 $1:A:462:U:C2'$ $1:A:463:U:O5'$ 2.65 0.43 $1:A:463:U:H2'$ $1:A:464:C:C6$ 2.53 0.43 $1:A:463:U:H2'$ $1:A:300:A:H3'$ 2.49 0.43 $1:A:365:A:O2'$ $1:A:366:G:H5'$ 2.18 0.43 $1:A:334:U:H2'$ $1:A:366:G:H5'$ 2.18 0.43 $1:A:365:A:O2'$ $1:A:35:C:H6$ 1.83 0.43 $1:A:365:A:M6$ $1:A:366:G:O6$ 2.52 0.43 $1:A:365:A:M6$ $1:A:366:G:O6$ 2.52 0.43 $1:A:365:A:M6$ $1:A:366:G:O6$ 2.52 0.42 $1:A:376:C:H2'$ $1:A:377:U:C6$ 2.54 0.42 $1:A:356:A:H2'$ $1:A:357:G:C8$ 2.54 0.42 $1:A:356:A:H2'$ $1:A:36:O4'$ 2.20 0.41	1:A:177:A:O2'	1:A:178:A:OP1	2.27	0.46
1:A:41:A:H2' $1:A:42:U:C6$ 2.52 0.44 $1:A:444:U:C2$ $1:A:445:G:C8$ 3.06 0.44 $1:A:415:U:H2'$ $1:A:416:G:C8$ 2.52 0.44 $1:A:464:C:O2'$ $1:A:465:U:H5'$ 2.18 0.44 $1:A:108:C:C2$ $1:A:465:U:H5'$ 2.18 0.44 $1:A:108:C:C2$ $1:A:465:U:H5'$ 2.18 0.44 $1:A:385:C:H2'$ $1:A:465:U:C6$ 2.54 0.43 $1:A:462:U:C2'$ $1:A:463:U:O5'$ 2.65 0.43 $1:A:463:U:H2'$ $1:A:464:C:C6$ 2.53 0.43 $1:A:299:G:C2'$ $1:A:300:A:H3'$ 2.49 0.43 $1:A:365:A:O2'$ $1:A:366:G:H5'$ 2.18 0.43 $1:A:349:G:H2'$ $1:A:366:G:H5'$ 2.18 0.43 $1:A:365:A:O2'$ $1:A:366:G:H5'$ 2.18 0.43 $1:A:365:A:O2'$ $1:A:366:G:H5'$ 2.18 0.43 $1:A:365:A:O2'$ $1:A:366:G:H5'$ 2.18 0.43 $1:A:365:A:O2'$ $1:A:366:G:H5'$ 2.18 0.43 $1:A:365:A:M6$ $1:A:366:G:O6$ 2.52 0.43 $1:A:365:A:M6$ $1:A:366:G:O6$ 2.52 0.43 $1:A:366:G:H2'$ $1:A:377:U:C6$ 2.55 0.42 $1:A:356:A:H2'$ $1:A:357:G:C8$ 2.54 0.42 $1:A:83:A:H2'$ $1:A:84:G:O4'$ 2.20 0.41	1:A:461:U:H2'	1:A:462:U:C6	2.51	0.45
1:A:444:U:C2 $1:A:445:G:C8$ 3.06 0.44 $1:A:415:U:H2'$ $1:A:416:G:C8$ 2.52 0.44 $1:A:464:C:O2'$ $1:A:465:U:H5'$ 2.18 0.44 $1:A:108:C:C2$ $1:A:124:A:C2$ 3.06 0.43 $1:A:385:C:H2'$ $1:A:386:U:C6$ 2.54 0.43 $1:A:462:U:C2'$ $1:A:463:U:O5'$ 2.65 0.43 $1:A:463:U:H2'$ $1:A:464:C:C6$ 2.53 0.43 $1:A:299:G:C2'$ $1:A:300:A:H3'$ 2.49 0.43 $1:A:365:A:O2'$ $1:A:366:G:H5'$ 2.18 0.43 $1:A:349:G:H2'$ $1:A:356:A:C8$ 2.54 0.43 $1:A:365:A:N6$ $1:A:366:G:O6$ 2.52 0.43 $1:A:365:A:N6$ $1:A:366:G:O6$ 2.54 0.42 $1:A:376:C:H2'$ $1:A:377:U:C6$ 2.55 0.42 $1:A:356:A:H2'$ $1:A:357:G:C8$ 2.54 0.42 $1:A:35A:H2'$ $1:A:84:G:O4'$ 2.20 0.41	1:A:320:G:C6	1:A:477:G:C6	3.05	0.45
1:A:415:U:H2' $1:A:416:G:C8$ 2.52 0.44 $1:A:464:C:O2'$ $1:A:465:U:H5'$ 2.18 0.44 $1:A:108:C:C2$ $1:A:124:A:C2$ 3.06 0.43 $1:A:385:C:H2'$ $1:A:386:U:C6$ 2.54 0.43 $1:A:462:U:C2'$ $1:A:463:U:O5'$ 2.65 0.43 $1:A:463:U:H2'$ $1:A:464:C:C6$ 2.53 0.43 $1:A:299:G:C2'$ $1:A:300:A:H3'$ 2.49 0.43 $1:A:365:A:O2'$ $1:A:366:G:H5'$ 2.18 0.43 $1:A:349:G:H2'$ $1:A:365:A:C8$ 2.54 0.43 $1:A:365:A:N6$ $1:A:335:C:H6$ 1.83 0.43 $1:A:365:A:N6$ $1:A:366:G:O6$ 2.52 0.43 $1:A:365:A:N6$ $1:A:366:G:O6$ 2.52 0.43 $1:A:376:C:H2'$ $1:A:377:U:C6$ 2.54 0.42 $1:A:356:A:H2'$ $1:A:357:G:C8$ 2.54 0.42 $1:A:35A:A:H2'$ $1:A:84:G:O4'$ 2.20 0.41	1:A:41:A:H2'	1:A:42:U:C6	2.52	0.44
1:A:464:C:O2' $1:A:465:U:H5'$ 2.18 0.44 $1:A:108:C:C2$ $1:A:124:A:C2$ 3.06 0.43 $1:A:385:C:H2'$ $1:A:386:U:C6$ 2.54 0.43 $1:A:462:U:C2'$ $1:A:463:U:O5'$ 2.65 0.43 $1:A:463:U:H2'$ $1:A:464:C:C6$ 2.53 0.43 $1:A:299:G:C2'$ $1:A:300:A:H3'$ 2.49 0.43 $1:A:365:A:O2'$ $1:A:366:G:H5'$ 2.18 0.43 $1:A:376:C:H2'$ $1:A:375:C:H6$ 1.83 0.43 $1:A:376:C:H2'$ $1:A:377:U:C6$ 2.54 0.42 $1:A:356:A:H2'$ $1:A:357:G:C8$ 2.54 0.42 $1:A:35A:H2'$ $1:A:84:G:O4'$ 2.20 0.41	1:A:444:U:C2	1:A:445:G:C8	3.06	0.44
1:A:108:C:C2 $1:A:124:A:C2$ 3.06 0.43 $1:A:385:C:H2'$ $1:A:386:U:C6$ 2.54 0.43 $1:A:462:U:C2'$ $1:A:463:U:O5'$ 2.65 0.43 $1:A:463:U:H2'$ $1:A:464:C:C6$ 2.53 0.43 $1:A:299:G:C2'$ $1:A:300:A:H3'$ 2.49 0.43 $1:A:365:A:O2'$ $1:A:366:G:H5'$ 2.18 0.43 $1:A:349:G:H2'$ $1:A:450:A:C8$ 2.54 0.43 $1:A:365:A:N6$ $1:A:335:C:H6$ 1.83 0.43 $1:A:365:A:N6$ $1:A:366:G:O6$ 2.52 0.43 $1:A:365:A:N6$ $1:A:366:G:O6$ 2.52 0.43 $1:A:365:A:N6$ $1:A:377:U:C6$ 2.54 0.42 $1:A:356:A:H2'$ $1:A:357:G:C8$ 2.54 0.42 $1:A:356:A:H2'$ $1:A:357:G:C8$ 2.54 0.42 $1:A:35:A:H2'$ $1:A:84:G:O4'$ 2.20 0.41	1:A:415:U:H2'	1:A:416:G:C8	2.52	0.44
1:A:385:C:H2' $1:A:386:U:C6$ 2.54 0.43 $1:A:462:U:C2'$ $1:A:463:U:O5'$ 2.65 0.43 $1:A:463:U:H2'$ $1:A:464:C:C6$ 2.53 0.43 $1:A:299:G:C2'$ $1:A:300:A:H3'$ 2.49 0.43 $1:A:365:A:O2'$ $1:A:366:G:H5'$ 2.18 0.43 $1:A:365:A:O2'$ $1:A:366:G:H5'$ 2.18 0.43 $1:A:365:A:O2'$ $1:A:366:G:H5'$ 2.18 0.43 $1:A:365:A:O2'$ $1:A:366:G:H5'$ 2.18 0.43 $1:A:365:A:O2'$ $1:A:366:G:G:A$ 2.54 0.43 $1:A:365:A:N6$ $1:A:366:G:O6$ 2.52 0.43 $1:A:365:A:N6$ $1:A:366:G:O6$ 2.52 0.43 $1:A:360:G:H2'$ $1:A:161:U:C6$ 2.54 0.42 $1:A:376:C:H2'$ $1:A:377:U:C6$ 2.55 0.42 $1:A:356:A:H2'$ $1:A:357:G:C8$ 2.54 0.42 $1:A:35A:A:H2'$ $1:A:84:G:O4'$ 2.20 0.41	1:A:464:C:O2'	1:A:465:U:H5'	2.18	0.44
1:A:462:U:C2' $1:A:463:U:O5'$ 2.65 0.43 $1:A:463:U:H2'$ $1:A:464:C:C6$ 2.53 0.43 $1:A:299:G:C2'$ $1:A:300:A:H3'$ 2.49 0.43 $1:A:365:A:O2'$ $1:A:366:G:H5'$ 2.18 0.43 $1:A:349:G:H2'$ $1:A:450:A:C8$ 2.54 0.43 $1:A:334:U:H2'$ $1:A:335:C:H6$ 1.83 0.43 $1:A:365:A:N6$ $1:A:366:G:O6$ 2.52 0.43 $1:A:36:G:H2'$ $1:A:366:G:C6$ 2.52 0.43 $1:A:365:A:N6$ $1:A:377:U:C6$ 2.54 0.42 $1:A:376:C:H2'$ $1:A:377:U:C6$ 2.55 0.42 $1:A:356:A:H2'$ $1:A:357:G:C8$ 2.54 0.42 $1:A:83:A:H2'$ $1:A:84:G:O4'$ 2.20 0.41	1:A:108:C:C2	1:A:124:A:C2	3.06	0.43
1:A:463:U:H2'1:A:464:C:C62.530.431:A:299:G:C2'1:A:300:A:H3'2.490.431:A:365:A:O2'1:A:366:G:H5'2.180.431:A:365:A:O2'1:A:450:A:C82.540.431:A:334:U:H2'1:A:335:C:H61.830.431:A:365:A:N61:A:366:G:O62.520.431:A:160:G:H2'1:A:161:U:C62.540.421:A:376:C:H2'1:A:377:U:C62.550.421:A:356:A:H2'1:A:357:G:C82.540.421:A:83:A:H2'1:A:84:G:O4'2.200.41	1:A:385:C:H2'	1:A:386:U:C6	2.54	0.43
1:A:299:G:C2' $1:A:300:A:H3'$ 2.49 0.43 $1:A:365:A:O2'$ $1:A:366:G:H5'$ 2.18 0.43 $1:A:49:G:H2'$ $1:A:450:A:C8$ 2.54 0.43 $1:A:334:U:H2'$ $1:A:335:C:H6$ 1.83 0.43 $1:A:365:A:N6$ $1:A:366:G:O6$ 2.52 0.43 $1:A:160:G:H2'$ $1:A:161:U:C6$ 2.54 0.42 $1:A:376:C:H2'$ $1:A:377:U:C6$ 2.55 0.42 $1:A:356:A:H2'$ $1:A:357:G:C8$ 2.54 0.42	1:A:462:U:C2'	1:A:463:U:O5'	2.65	0.43
1:A:365:A:O2' $1:A:366:G:H5'$ 2.18 0.43 $1:A:449:G:H2'$ $1:A:450:A:C8$ 2.54 0.43 $1:A:334:U:H2'$ $1:A:335:C:H6$ 1.83 0.43 $1:A:365:A:N6$ $1:A:366:G:O6$ 2.52 0.43 $1:A:160:G:H2'$ $1:A:161:U:C6$ 2.54 0.42 $1:A:376:C:H2'$ $1:A:377:U:C6$ 2.55 0.42 $1:A:356:A:H2'$ $1:A:357:G:C8$ 2.54 0.42 $1:A:83:A:H2'$ $1:A:84:G:O4'$ 2.20 0.41	1:A:463:U:H2'	1:A:464:C:C6	2.53	0.43
1:A:449:G:H2'1:A:450:A:C82.540.431:A:334:U:H2'1:A:335:C:H61.830.431:A:365:A:N61:A:366:G:O62.520.431:A:160:G:H2'1:A:161:U:C62.540.421:A:376:C:H2'1:A:377:U:C62.550.421:A:356:A:H2'1:A:357:G:C82.540.421:A:83:A:H2'1:A:84:G:O4'2.200.41	1:A:299:G:C2'	1:A:300:A:H3'	2.49	0.43
1:A:334:U:H2'1:A:335:C:H61.830.431:A:365:A:N61:A:366:G:O62.520.431:A:160:G:H2'1:A:161:U:C62.540.421:A:376:C:H2'1:A:377:U:C62.550.421:A:356:A:H2'1:A:357:G:C82.540.421:A:83:A:H2'1:A:84:G:O4'2.200.41	1:A:365:A:O2'	1:A:366:G:H5'	2.18	0.43
1:A:365:A:N61:A:366:G:O62.520.431:A:160:G:H2'1:A:161:U:C62.540.421:A:376:C:H2'1:A:377:U:C62.550.421:A:356:A:H2'1:A:357:G:C82.540.421:A:83:A:H2'1:A:84:G:O4'2.200.41	1:A:449:G:H2'	1:A:450:A:C8	2.54	0.43
1:A:160:G:H2'1:A:161:U:C62.540.421:A:376:C:H2'1:A:377:U:C62.550.421:A:356:A:H2'1:A:357:G:C82.540.421:A:83:A:H2'1:A:84:G:O4'2.200.41	1:A:334:U:H2'	1:A:335:C:H6	1.83	0.43
1:A:376:C:H2'1:A:377:U:C62.550.421:A:356:A:H2'1:A:357:G:C82.540.421:A:83:A:H2'1:A:84:G:O4'2.200.41	1:A:365:A:N6	1:A:366:G:O6	2.52	0.43
1:A:356:A:H2'1:A:357:G:C82.540.421:A:83:A:H2'1:A:84:G:O4'2.200.41	1:A:160:G:H2'	1:A:161:U:C6	2.54	0.42
1:A:83:A:H2' 1:A:84:G:O4' 2.20 0.41	1:A:376:C:H2'	1:A:377:U:C6	2.55	0.42
	1:A:356:A:H2'	1:A:357:G:C8	2.54	0.42
$1 \cdot \Lambda \cdot 169 \cdot 11 \cdot H2^{2}$ $1 \cdot \Lambda \cdot 160 \cdot \Lambda \cdot H2^{2}$ $9 \cdot 01$ $0 \cdot 41$	1:A:83:A:H2'	1:A:84:G:O4'	2.20	0.41
1.A.100.U.II3 1.A.109.A.II2 2.01 0.41	1:A:168:U:H3'	1:A:169:A:H2'	2.01	0.41
1:A:400:A:H4' 1:A:401:A:OP1 2.20 0.41	1:A:400:A:H4'	1:A:401:A:OP1	2.20	0.41
1:A:192:A:H2' 1:A:193:C:C6 2.56 0.41	1:A:192:A:H2'	1:A:193:C:C6	2.56	0.41
1:A:363:C:H2' 1:A:364:U:C6 2.56 0.41	1:A:363:C:H2'	1:A:364:U:C6	2.56	0.41



Atom-1	Atom-2	Interatomic distance (Å)	Clash overlap (Å)
1:A:361:G:C5	1:A:362:C:C5	3.09	0.41
1:A:294:U:H2'	1:A:295:G:C8	2.56	0.40
1:A:358:G:H2'	1:A:359:A:C8	2.55	0.40
1:A:43:U:H2'	1:A:44:A:C8	2.56	0.40
1:A:359:A:H2'	1:A:360:U:C6	2.56	0.40
1:A:89:G:H2'	1:A:90:C:C6	2.57	0.40
1:A:269:U:H2'	1:A:270:U:C6	2.57	0.40
1:A:4:A:C5	1:A:5:C:C5	3.10	0.40
1:A:152:A:H2'	1:A:153:A:C8	2.57	0.40

There are no symmetry-related clashes.

5.3 Torsion angles (i)

5.3.1 Protein backbone (i)

There are no protein molecules in this entry.

5.3.2 Protein sidechains (i)

There are no protein molecules in this entry.

5.3.3 RNA (i)

Mol	Chain	Analysed	Backbone Outliers	Pucker Outliers
1	А	557/558~(99%)	75~(13%)	22 (3%)

All (75) RNA backbone outliers are listed below:

Mol	Chain	Res	Type
1	А	31	А
1	А	34	G
1	А	38	С
1	А	51	U
1	А	56	U
1	А	58	G
1	А	63	G
1	А	77	U
1	А	78	С



Mol	Chain	Res	Type
1	А	80	G C C U C G G U
1	А	86	С
1	А	87	С
1	А	97	U
1	А	98	С
1	А	99	G
1	А	105	G
1	А	128	U
1	А	130	U
1	А	137	А
1	А	138	С
1	А	154	U
1	А	155	С
1	А	156	С
1	A A <td< td=""><td>169</td><td>A C U C C A A G A C C U C C U C A G G G G</td></td<>	169	A C U C C A A G A C C U C C U C A G G G G
1	А	170	А
1	А	171	G
1	А	178	А
1	А	205	С
1	А	208	С
1	А	220	U
1	А	221	С
1	А	235	А
1	А	236	G
1	A	253	А
1	А	254	G
1	A	287	G
1	А	294	U
1	A	300	A
1	А	301	
1	A	302	С
1	A A	318	A C U
1	A	320	G
1	A A	332	U
1	A	338	
1	A A	339	A
1	A	340	С
1	A	354	G
1	A	358	G
1	A	361	A A C G G G C
1	A	362	C
1	A	366	G



Mol	Chain	Res	Type
1	А	367	A A
1	А	368	А
1	А	369	U
1	A A A A	376	С
1	А	382	A
1	А	386	U
1	А	387	С
1	А	400	Ā
1	А	401	A
1	А	402	U
1	А	418	A G
1	А	445	G
1	А	446	G G U C U
1	А	452	G
1	А	456	U
1	А	459	C
1	A A A A A A A A A A A A A	463	U
1	А	465	U C C C
1	А	466	С
1	А	500	С
1	А	501	С
1	А	511	U
1	А	513	G
1	А	514	G

All (22) RNA pucker outliers are listed below:

Mol	Chain	Res	Type
1	А	37	G
1	А	62	U
1	А	127	U
1	А	154	U
1	А	169	А
1	А	177	А
1	А	219	С
1	А	220	U
1	А	299	G
1	А	319	G
1	А	331	G
1	А	338	А
1	А	366	G
1	A	367	А



Continued from previous page...

Mol	Chain	Res	Type
1	А	385	С
1	А	400	А
1	А	417	С
1	А	445	G
1	А	462	U
1	А	464	С
1	А	465	U
1	А	500	С

5.4 Non-standard residues in protein, DNA, RNA chains (i)

There are no non-standard protein/DNA/RNA residues in this entry.

5.5 Carbohydrates (i)

There are no monosaccharides in this entry.

5.6 Ligand geometry (i)

There are no ligands in this entry.

5.7 Other polymers (i)

There are no such residues in this entry.

5.8 Polymer linkage issues (i)

There are no chain breaks in this entry.




6 Map visualisation (i)

This section contains visualisations of the EMDB entry EMD-13636. These allow visual inspection of the internal detail of the map and identification of artifacts.


Images derived from a raw map, generated by summing the deposited half-maps, are presented below the corresponding image components of the primary map to allow further visual inspection and comparison with those of the primary map.

6.1 Orthogonal projections (i)

6.1.1 Primary map



6.1.2 Raw map

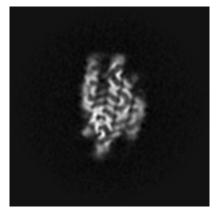


The images above show the map projected in three orthogonal directions.

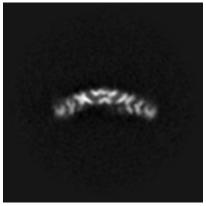


6.2 Central slices (i)

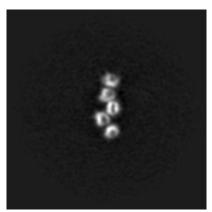
6.2.1 Primary map



X Index: 64



Y Index: 64



Z Index: 64

6.2.2 Raw map



X Index: 64

Y Index: 64

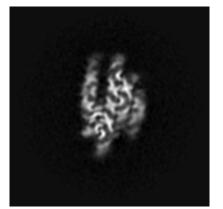
Z Index: 64

The images above show central slices of the map in three orthogonal directions.



6.3 Largest variance slices (i)

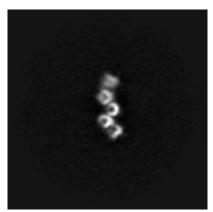
6.3.1 Primary map



X Index: 65



Y Index: 62



Z Index: 59

6.3.2 Raw map



X Index: 65

Y Index: 62


Z Index: 59


The images above show the largest variance slices of the map in three orthogonal directions.




6.4 Orthogonal standard-deviation projections (False-color) (i)

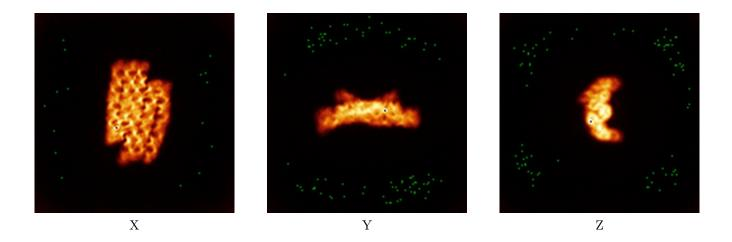
6.4.1 Primary map







6.4.2 Raw map



The images above show the map standard deviation projections with false color in three orthogonal directions. Minimum values are shown in green, max in blue, and dark to light orange shades represent small to large values respectively.




6.5 Orthogonal surface views (i)

6.5.1 Primary map



The images above show the 3D surface view of the map at the recommended contour level 0.366. These images, in conjunction with the slice images, may facilitate assessment of whether an appropriate contour level has been provided.

6.5.2 Raw map



These images show the 3D surface of the raw map. The raw map's contour level was selected so that its surface encloses the same volume as the primary map does at its recommended contour level.




Mask visualisation (i) 6.6

This section shows the 3D surface view of the primary map at 50% transparency overlaid with the specified mask at 0% transparency

A mask typically either:

- Encompasses the whole structure
- Separates out a domain, a functional unit, a monomer or an area of interest from a larger structure

emd_13636_msk_1.map (i) 6.6.1



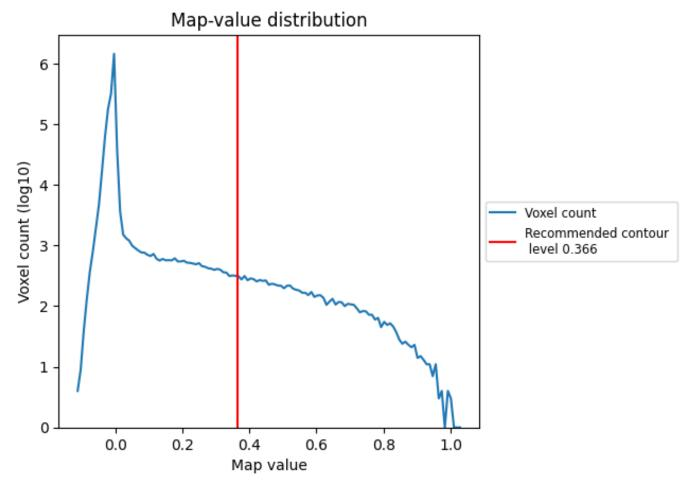
Х



7 Map analysis (i)

This section contains the results of statistical analysis of the map.

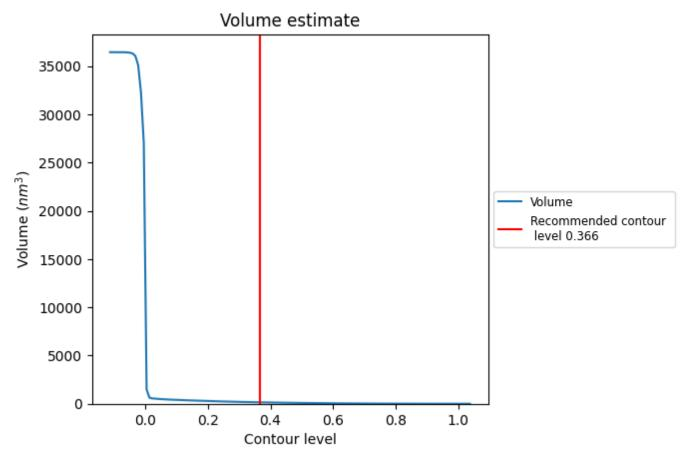
7.1 Map-value distribution (i)



The map-value distribution is plotted in 128 intervals along the x-axis. The y-axis is logarithmic. A spike in this graph at zero usually indicates that the volume has been masked.



7.2 Volume estimate (i)

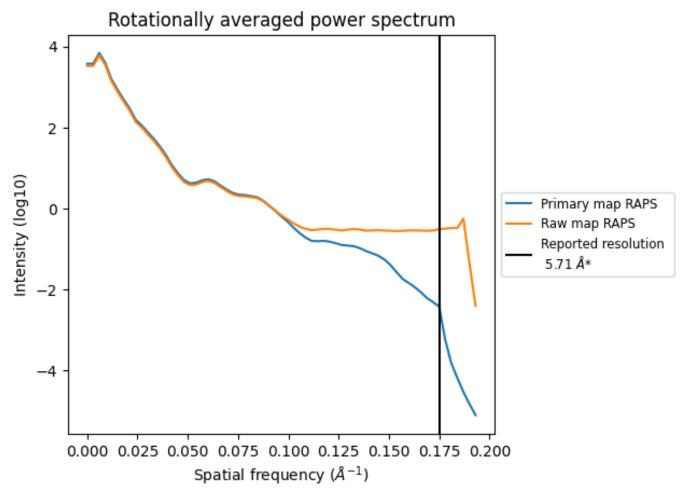


The volume at the recommended contour level is 150 $\rm nm^3;$ this corresponds to an approximate mass of 135 kDa.

The volume estimate graph shows how the enclosed volume varies with the contour level. The recommended contour level is shown as a vertical line and the intersection between the line and the curve gives the volume of the enclosed surface at the given level.



7.3 Rotationally averaged power spectrum (i)



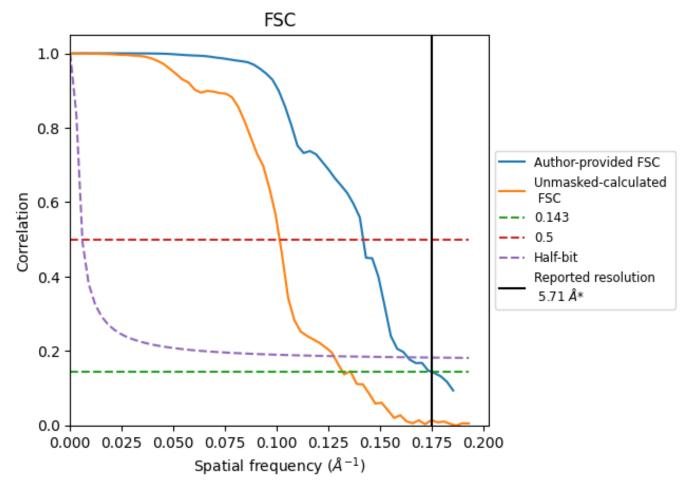
*Reported resolution corresponds to spatial frequency of 0.175 ${\rm \AA^{-1}}$



8 Fourier-Shell correlation (i)

Fourier-Shell Correlation (FSC) is the most commonly used method to estimate the resolution of single-particle and subtomogram-averaged maps. The shape of the curve depends on the imposed symmetry, mask and whether or not the two 3D reconstructions used were processed from a common reference. The reported resolution is shown as a black line. A curve is displayed for the half-bit criterion in addition to lines showing the 0.143 gold standard cut-off and 0.5 cut-off.

8.1 FSC (i)



*Reported resolution corresponds to spatial frequency of 0.175 $\mathrm{\AA^{-1}}$



8.2 Resolution estimates (i)

Resolution estimate (Å)	Estim	ation	criterion (FSC cut-off)
Resolution estimate (A)	$\begin{array}{c c c c c c c c c c c c c c c c c c c $	Half-bit	
Reported by author	5.71	-	-
Author-provided FSC curve	5.71	7.05	6.12
Unmasked-calculated*	7.58	9.86	7.83


*Resolution estimate based on FSC curve calculated by comparison of deposited half-maps. The value from deposited half-maps intersecting FSC 0.143 CUT-OFF 7.58 differs from the reported value 5.71 by more than 10 %



9 Map-model fit (i)

This section contains information regarding the fit between EMDB map EMD-13636 and PDB model 7PTS. Per-residue inclusion information can be found in section 3 on page 4.


9.1 Map-model overlay (i)



The images above show the 3D surface view of the map at the recommended contour level 0.366 at 50% transparency in yellow overlaid with a ribbon representation of the model coloured in blue. These images allow for the visual assessment of the quality of fit between the atomic model and the map.




9.2 Q-score mapped to coordinate model (i)



The images above show the model with each residue coloured according its Q-score. This shows their resolvability in the map with higher Q-score values reflecting better resolvability. Please note: Q-score is calculating the resolvability of atoms, and thus high values are only expected at resolutions at which atoms can be resolved. Low Q-score values may therefore be expected for many entries.

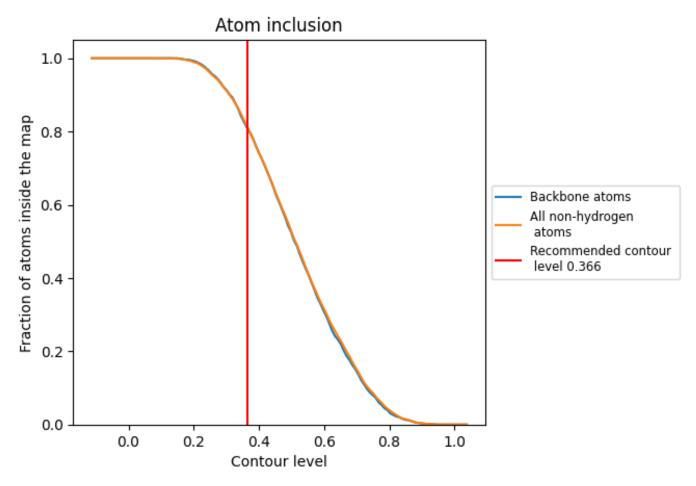
9.3 Atom inclusion mapped to coordinate model (i)



The images above show the model with each residue coloured according to its atom inclusion. This shows to what extent they are inside the map at the recommended contour level (0.366).



9.4 Atom inclusion (i)



At the recommended contour level, 81% of all backbone atoms, 81% of all non-hydrogen atoms, are inside the map.



1.0

0.0 <0.0

9.5 Map-model fit summary (i)

The table lists the average atom inclusion at the recommended contour level (0.366) and Q-score for the entire model and for each chain.

Chain	Atom inclusion	Q-score
All	0.8100	0.2130
A	0.8070	0.2130

