

# Full wwPDB EM Validation Report (i)

#### Apr 27, 2024 – 09:04 am BST

PDB ID : 8RJK

EMDB ID : EMD-19250

Title : Pseudoatomic model of a second-order Sierpinski triangle formed by the citrate

synthase from Synechococcus elongatus

Authors: Lo, Y.K.; Bohn, S.; Sendker, F.L.; Schuller, J.M.; Hochberg, G.

Deposited on : 2023-12-21

Resolution : 5.91 Å(reported)

This is a Full wwPDB EM Validation Report for a publicly released PDB entry.

We welcome your comments at *validation@mail.wwpdb.org*A user guide is available at <a href="https://www.wwpdb.org/validation/2017/EMValidationReportHelp">https://www.wwpdb.org/validation/2017/EMValidationReportHelp</a> with specific help available everywhere you see the (i) symbol.

The types of validation reports are described at http://www.wwpdb.org/validation/2017/FAQs#types.

The following versions of software and data (see references (1)) were used in the production of this report:

EMDB validation analysis : 0.0.1.dev92

MolProbity : 4.02b-467

Percentile statistics : 20191225.v01 (using entries in the PDB archive December 25th 2019)

 $MapQ \quad : \quad 1.9.13$ 

Ideal geometry (proteins) : Engh & Huber (2001) Ideal geometry (DNA, RNA) : Parkinson et al. (1996)


Validation Pipeline (wwPDB-VP) : 2.36.2

## 1 Overall quality at a glance (i)

The following experimental techniques were used to determine the structure:  $ELECTRON\ MICROSCOPY$ 

The reported resolution of this entry is 5.91 Å.

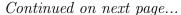
Percentile scores (ranging between 0-100) for global validation metrics of the entry are shown in the following graphic. The table shows the number of entries on which the scores are based.



Metric	Whole archive $(\# \mathrm{Entries})$	${ m EM~structures} \ (\#{ m Entries})$
Ramachandran outliers	154571	4023

The table below summarises the geometric issues observed across the polymeric chains and their fit to the map. The red, orange, yellow and green segments of the bar indicate the fraction of residues that contain outliers for >=3, 2, 1 and 0 types of geometric quality criteria respectively. A grey segment represents the fraction of residues that are not modelled. The numeric value for each fraction is indicated below the corresponding segment, with a dot representing fractions <=5% The upper red bar (where present) indicates the fraction of residues that have poor fit to the EM map (all-atom inclusion <40%). The numeric value is given above the bar.

Mol	Chain	Length	Quality of chain	
1	0	394	94%	6%
1	1	394	94%	6%
1	2	394	94%	6%
1	3	394	94%	6%
1	4	394	94%	6%
1	5	394	94%	6%
1	6	394	94%	6%
1	7	394	94%	6%
1	8	394	94%	6%
1	9	394	92%	7%
1	A	394	94%	6%





Mol	Chain	Length	Quality of chain	
1	В	394	92%	7%
1	С	394	77%	23%
1	D	394	94%	6%
1	E	394	94%	6%
1	F	394	77%	23%
1	G	394	•	
			94%	6%
1	H	394	94%	6%
1	I	394	92%	7%
1	J	394	92%	7%
1	K	394	94%	6%
1	L	394	94%	6%
1	M	394	94%	6%
1	N	394	94%	6%
1	О	394	94%	6%
1	Р	394	94%	6%
1	Q	394	94%	6%
1	R	394	92%	7%
1	S	394	i	6%
	T		94% 5%	
1		394	92%	7%
1	U	394	77%	23%
1	V	394	94%	6%
1	W	394	94%	6%
1	X	394	77%	23%
1	Y	394	94%	6%
1	Z	394	94%	6%



Mol	Chain	Length	Quality of chain	
1			•	
1	a	394	92%	7%
1	b	394	92%	7%
1	С	394	94%	6%
1	d	394	94%	6%
1	m	394	94%	6%
			5%	
1	n	394	92%	7%
1	О	394	77%	23%
1	p	394	94%	6%
1	q	394	94%	6%
1	r	394	94%	6%
1	s	394	77%	23%
1	t	394	5%	7%
1	0		9276	7 70
1	u	394	94%	6%
1	V	394	94%	6%
1	W	394	92%	7%
1	X	394	92%	7%
1	у	394	94%	6%
1	Z	394	6%	6%
		551	J 3770	0.70



# 2 Entry composition (i)

There is only 1 type of molecule in this entry. The entry contains 96648 atoms, of which 0 are hydrogens and 0 are deuteriums.

In the tables below, the AltConf column contains the number of residues with at least one atom in alternate conformation and the Trace column contains the number of residues modelled with at most 2 atoms.

• Molecule 1 is a protein called Citrate synthase.

Mol	Chain	Residues		Ato	ms		AltConf	Trace
1	0	371	Total	С	N	О	0	0
1	U	9/1	1833	1091	371	371	U	U
1	1	270	Total	С	N	О	0	0
1	1	370	1830	1090	370	370	U	0
1	2	370	Total	С	N	О	0	0
1	2	310	1830	1090	370	370	U	0
1	3	370	Total	С	N	О	0	0
1	າ	310	1830	1090	370	370	U	U
1	4	370	Total	С	N	О	0	0
1	4	310	1830	1090	370	370	U	U
1	5	370	Total	С	N	Ο	0	0
1	5	310	1830	1090	370	370	U	0
1	6	371	Total	С	N	О	0	0
1	U	3/1	1833	1091	371	371	U	U
1	7	370	Total	С	N	О	0	0
1	1	310	1830	1090	370	370	U	
1	8	371	Total	С	N	O	0	0
1	O	3/1	1833	1091	371	371	U	
1	9	365	Total	С	N	O	0	0
1	9	303	1805	1075	365	365	U	U
1	A	371	Total	С	N	O	0	0
1	Λ	3/1	1833	1091	371	371	U	U
1	В	365	Total	С	N	Ο	0	0
1	ם	505	1805	1075	365	365	U	U
1	$^{\mathrm{C}}$	304	Total	С	N	O	0	0
1		304	1506	898	304	304	U	U
1	D	371	Total	С	N	O	0	0
1	D	371	1833	1091	371	371	U	0
1	E	370	Total	С	N	О	0	0
	<u> </u>	310	1830	1090	370	370	U	0
1	F	304	Total	С	N	O	0	0
	1	004	1506	898	304	304	U	U
1	G	371	Total	С	N	Ο	0	0
1	5	011	1833	1091	371	371	U	



Mol	Chain	$oxed{ \mathbf{Residues} }$	<i>y</i>	Ator	ms		AltConf	Trace
WIOI	Cham	residues	Total	C	N	0	7 Tri Com	Trace
1	Н	371	1833	1091	371	371	0	0
1	I	365	Total	С	N	0	0	0
1	1	303	1805	1075	365	365	U	U
1	J	365	Total	С	N	О	0	0
		000	1805	1075	365	365		
1	K	371	Total	C	N 271	0	0	0
			1833 Total	1091 C	$\frac{371}{N}$	371 O		
1	L	371	1833	1091	371	371	0	0
1	3.6	270	Total	C	N	0	0	
1	M	370	1830	1090	370	370	0	0
1	N	370	Total	С	N	О	0	0
1	11	370	1830	1090	370	370	0	U
1	О	370	Total	С	N	O	0	0
_			1830	1090	370	370		
1	Р	371	Total	C	N 271	0	0	0
			1833 Total	1091 C	$\frac{371}{N}$	371 O		
1	Q	371	1833	1091	371	371	0	0
	_		Total	C	N	0		_
1	R	365	1805	1075	365	365	0	0
1	S	371	Total	С	N	О	0	0
1	S	3/1	1833	1091	371	371	U	U
1	Т	365	Total	С	N	О	0	0
	-	300	1805	1075	365	365		
1	U	304	Total	C	N 204	0	0	0
			Total	898 C	304 N	304 O		
1	V	371	1833	1091	371	371	0	0
			Total	C	N	0		
1	W	370	1830	1090	370	370	0	0
1	X	304	Total	С	N	О	0	0
1	Λ	304	1506	898	304	304	U	U
1	Y	371	Total	С	N	O	0	0
	*	3,1	1833	1091	371	371		
1	Z	371	Total 1833	C 1091	N 371	O 271	0	0
			Total	C 1091	N 371	$\frac{371}{O}$		
1	a	365	1805	1075	365	365	0	0
	-		Total	C	$\frac{300}{N}$	0		_
1	b	365	1805	1075	365	365	0	0
						0 1:	7	



Mol	Chain	Residues		Ato	$\overline{\mathbf{m}}$ s		AltConf	Trace
1		071	Total	С	N	О	0	0
1	С	371	1833	1091	371	371	0	0
1	J	271	Total	С	N	О	0	0
1	d	371	1833	1091	371	371	0	0
1	772	371	Total	С	N	О	0	0
1	m	3/1	1833	1091	371	371	U	U
1	n	365	Total	С	N	О	0	0
1	n	300	1805	1075	365	365	U	U
1	О	304	Total	С	N	О	0	0
1	U	304	1506	898	304	304	U	U
1	n	371	Total	С	N	O	0	0
1	p	371	1833	1091	371	371	U	0
1	q	371	Total	С	N	O	0	0
1	Ч	011	1833	1091	371	371	O	0
1	r	370	Total	С	N	O	0	0
1	1	310	1830	1090	370	370	· ·	
1	s	304	Total	С	N	O	0	0
		301	1506	898	304	304		
1	t	365	Total	С	N	О	0	0
	·	300	1805	1075	365	365	Ŭ	
1	u	371	Total	С	N	O	0	0
_		0.1	1833	1091	371	371		
1	V	371	Total	С	N	0	0	0
		- 1	1833	1091	371	371	_	-
1	W	365	Total	C	N	0	0	0
			1805	1075	365	365		
1	X	365	Total	C	N	0	0	0
			1805	1075	365	365		
1	у	371	Total	C	N 271	0	0	0
	, in the second		1833	1091	371	371		
1	Z	371	Total	C	N 271	0	0	0
			1833	1091	371	371		

There are 486 discrepancies between the modelled and reference sequences:

Chain	Residue	Modelled	Actual	Comment	Reference
0	369	ARG	HIS	engineered mutation	UNP Q31QM5
0	387	LEU	-	expression tag	UNP Q31QM5
0	388	GLU	-	expression tag	UNP Q31QM5
0	389	HIS	-	expression tag	UNP Q31QM5
0	390	HIS	-	expression tag	UNP Q31QM5
0	391	HIS	-	expression tag	UNP Q31QM5
0	392	HIS	-	expression tag	UNP Q31QM5



Continued from previous page...

Chain	Residue	Modelled  Modelled	Actual	Comment	Reference
0	393	HIS	-	expression tag	UNP Q31QM5
0	394	HIS	_	expression tag	UNP Q31QM5
1	369	ARG	HIS	engineered mutation	UNP Q31QM5
1	387	LEU	_	expression tag	UNP Q31QM5
1	388	GLU	-	expression tag	UNP Q31QM5
1	389	HIS	_	expression tag	UNP Q31QM5
1	390	HIS	-	expression tag	UNP Q31QM5
1	391	HIS	-	expression tag	UNP Q31QM5
1	392	HIS	-	expression tag	UNP Q31QM5
1	393	HIS	-	expression tag	UNP Q31QM5
1	394	HIS	-	expression tag	UNP Q31QM5
2	369	ARG	HIS	engineered mutation	UNP Q31QM5
2	387	LEU	-	expression tag	UNP Q31QM5
2	388	GLU	-	expression tag	UNP Q31QM5
2	389	HIS	-	expression tag	UNP Q31QM5
2	390	HIS	-	expression tag	UNP Q31QM5
2	391	HIS	-	expression tag	UNP Q31QM5
2	392	HIS	-	expression tag	UNP Q31QM5
2	393	HIS	-	expression tag	UNP Q31QM5
2	394	HIS	-	expression tag	UNP Q31QM5
3	369	ARG	HIS	engineered mutation	UNP Q31QM5
3	387	LEU	-	expression tag	UNP Q31QM5
3	388	GLU	-	expression tag	UNP Q31QM5
3	389	HIS	-	expression tag	UNP Q31QM5
3	390	HIS	-	expression tag	UNP Q31QM5
3	391	HIS	-	expression tag	UNP Q31QM5
3	392	HIS	-	expression tag	UNP Q31QM5
3	393	HIS	-	expression tag	UNP Q31QM5
3	394	HIS	-	expression tag	UNP Q31QM5
4	369	ARG	HIS	engineered mutation	UNP Q31QM5
4	387	LEU	-	expression tag	UNP Q31QM5
4	388	GLU	-	expression tag	UNP Q31QM5
4	389	HIS	-	expression tag	UNP Q31QM5
4	390	HIS	-	expression tag	UNP Q31QM5
4	391	HIS	-	expression tag	UNP Q31QM5
4	392	HIS	-	expression tag	UNP Q31QM5
4	393	HIS	_	expression tag	UNP Q31QM5
4	394	HIS	-	expression tag	UNP Q31QM5
5	369	ARG	HIS	engineered mutation	UNP Q31QM5
5	387	LEU	-	expression tag	UNP Q31QM5
5	388	GLU	-	expression tag	UNP Q31QM5
5	389	HIS	-	expression tag	UNP Q31QM5



Chain	Residue	Modelled	Actual	Comment	Reference
5	390	HIS	-	expression tag	UNP Q31QM5
5	391	HIS	-	expression tag	UNP Q31QM5
5	392	HIS	-	expression tag	UNP Q31QM5
5	393	HIS	-	expression tag	UNP Q31QM5
5	394	HIS	-	expression tag	UNP Q31QM5
6	369	ARG	HIS	engineered mutation	UNP Q31QM5
6	387	LEU	-	expression tag	UNP Q31QM5
6	388	GLU	-	expression tag	UNP Q31QM5
6	389	HIS	-	expression tag	UNP Q31QM5
6	390	HIS	-	expression tag	UNP Q31QM5
6	391	HIS	-	expression tag	UNP Q31QM5
6	392	HIS	-	expression tag	UNP Q31QM5
6	393	HIS	-	expression tag	UNP Q31QM5
6	394	HIS	-	expression tag	UNP Q31QM5
7	369	ARG	HIS	engineered mutation	UNP Q31QM5
7	387	LEU	_	expression tag	UNP Q31QM5
7	388	GLU	-	expression tag	UNP Q31QM5
7	389	HIS	-	expression tag	UNP Q31QM5
7	390	HIS	_	expression tag	UNP Q31QM5
7	391	HIS	-	expression tag	UNP Q31QM5
7	392	HIS	-	expression tag	UNP Q31QM5
7	393	HIS	-	expression tag	UNP Q31QM5
7	394	HIS	-	expression tag	UNP Q31QM5
8	369	ARG	HIS	engineered mutation	UNP Q31QM5
8	387	LEU	-	expression tag	UNP Q31QM5
8	388	GLU	-	expression tag	UNP Q31QM5
8	389	HIS	-	expression tag	UNP Q31QM5
8	390	HIS	-	expression tag	UNP Q31QM5
8	391	HIS	-	expression tag	UNP Q31QM5
8	392	HIS	-	expression tag	UNP Q31QM5
8	393	HIS	-	expression tag	UNP Q31QM5
8	394	HIS	-	expression tag	UNP Q31QM5
9	369	ARG	HIS	engineered mutation	UNP Q31QM5
9	387	LEU	-	expression tag	UNP Q31QM5
9	388	GLU	-	expression tag	UNP Q31QM5
9	389	HIS	-	expression tag	UNP Q31QM5
9	390	HIS	-	expression tag	UNP Q31QM5
9	391	HIS	-	expression tag	UNP Q31QM5
9	392	HIS	-	expression tag	UNP Q31QM5
9	393	HIS	-	expression tag	UNP Q31QM5
9	394	HIS	-	expression tag	UNP Q31QM5
A	369	ARG	HIS	engineered mutation	UNP Q31QM5



Chain	Residue	Modelled	Actual	Comment	Reference
A	387	LEU	_	expression tag	UNP Q31QM5
A	388	GLU	_	expression tag	UNP Q31QM5
A	389	HIS	_	expression tag	UNP Q31QM5
A	390	HIS	-	expression tag	UNP Q31QM5
A	391	HIS	-	expression tag	UNP Q31QM5
A	392	HIS	-	expression tag	UNP Q31QM5
A	393	HIS	-	expression tag	UNP Q31QM5
A	394	HIS	-	expression tag	UNP Q31QM5
В	369	ARG	HIS	engineered mutation	UNP Q31QM5
В	387	LEU	-	expression tag	UNP Q31QM5
В	388	GLU	-	expression tag	UNP Q31QM5
В	389	HIS	-	expression tag	UNP Q31QM5
В	390	HIS	-	expression tag	UNP Q31QM5
В	391	HIS	-	expression tag	UNP Q31QM5
В	392	HIS	-	expression tag	UNP Q31QM5
В	393	HIS	-	expression tag	UNP Q31QM5
В	394	HIS	-	expression tag	UNP Q31QM5
С	369	ARG	HIS	engineered mutation	UNP Q31QM5
С	387	LEU	-	expression tag	UNP Q31QM5
С	388	GLU	-	expression tag	UNP Q31QM5
С	389	HIS	-	expression tag	UNP Q31QM5
С	390	HIS	-	expression tag	UNP Q31QM5
С	391	HIS	-	expression tag	UNP Q31QM5
С	392	HIS	-	expression tag	UNP Q31QM5
С	393	HIS	-	expression tag	UNP Q31QM5
С	394	HIS	-	expression tag	UNP Q31QM5
D	369	ARG	HIS	engineered mutation	UNP Q31QM5
D	387	LEU	-	expression tag	UNP Q31QM5
D	388	GLU	-	expression tag	UNP Q31QM5
D	389	HIS	_	expression tag	UNP Q31QM5
D	390	HIS	-	expression tag	UNP Q31QM5
D	391	HIS	_	expression tag	UNP Q31QM5
D	392	HIS	-	expression tag	UNP Q31QM5
D	393	HIS	-	expression tag	UNP Q31QM5
D	394	HIS	-	expression tag	UNP Q31QM5
Е	369	ARG	HIS	engineered mutation	UNP Q31QM5
Е	387	LEU	-	expression tag	UNP Q31QM5
Е	388	GLU	-	expression tag	UNP Q31QM5
Е	389	HIS	-	expression tag	UNP Q31QM5
Е	390	HIS	-	expression tag	UNP Q31QM5
Е	391	HIS	-	expression tag	UNP Q31QM5
Е	392	HIS	-	expression tag	UNP Q31QM5



 $Continued\ from\ previous\ page...$ 

Chain	Residue	Modelled	Actual	Comment	Reference
Е	393	HIS	-	expression tag	UNP Q31QM5
Е	394	HIS	-	expression tag	UNP Q31QM5
F	369	ARG	HIS	engineered mutation	UNP Q31QM5
F	387	LEU	-	expression tag	UNP Q31QM5
F	388	GLU	-	expression tag	UNP Q31QM5
F	389	HIS	-	expression tag	UNP Q31QM5
F	390	HIS	-	expression tag	UNP Q31QM5
F	391	HIS	-	expression tag	UNP Q31QM5
F	392	HIS	-	expression tag	UNP Q31QM5
F	393	HIS	-	expression tag	UNP Q31QM5
F	394	HIS	-	expression tag	UNP Q31QM5
G	369	ARG	HIS	engineered mutation	UNP Q31QM5
G	387	LEU	-	expression tag	UNP Q31QM5
G	388	GLU	-	expression tag	UNP Q31QM5
G	389	HIS	-	expression tag	UNP Q31QM5
G	390	HIS	_	expression tag	UNP Q31QM5
G	391	HIS	-	expression tag	UNP Q31QM5
G	392	HIS	-	expression tag	UNP Q31QM5
G	393	HIS	-	expression tag	UNP Q31QM5
G	394	HIS	-	expression tag	UNP Q31QM5
Н	369	ARG	HIS	engineered mutation	UNP Q31QM5
Н	387	LEU	-	expression tag	UNP Q31QM5
H	388	GLU	-	expression tag	UNP Q31QM5
Н	389	HIS	-	expression tag	UNP Q31QM5
H	390	HIS	-	expression tag	UNP Q31QM5
H	391	HIS	-	expression tag	UNP Q31QM5
Н	392	HIS	-	expression tag	UNP Q31QM5
Н	393	HIS	-	expression tag	UNP Q31QM5
Н	394	HIS	-	expression tag	UNP Q31QM5
I	369	ARG	HIS	engineered mutation	UNP Q31QM5
I	387	LEU	-	expression tag	UNP Q31QM5
I	388	GLU	-	expression tag	UNP Q31QM5
I	389	HIS	-	expression tag	UNP Q31QM5
I	390	HIS	-	expression tag	UNP Q31QM5
I	391	HIS	-	expression tag	UNP Q31QM5
I	392	HIS	-	expression tag	UNP Q31QM5
I	393	HIS	-	expression tag	UNP Q31QM5
I	394	HIS	-	expression tag	UNP Q31QM5
J	369	ARG	HIS	engineered mutation	UNP Q31QM5
J	387	LEU	-	expression tag	UNP Q31QM5
J	388	GLU	-	expression tag	UNP Q31QM5
J	389	HIS	-	expression tag	UNP Q31QM5



Chain	Residue	Modelled	Actual	Comment	Reference
J	390	HIS	-	expression tag	UNP Q31QM5
J	391	HIS	-	expression tag	UNP Q31QM5
J	392	HIS	-	expression tag	UNP Q31QM5
J	393	HIS	-	expression tag	UNP Q31QM5
J	394	HIS	-	expression tag	UNP Q31QM5
K	369	ARG	HIS	engineered mutation	UNP Q31QM5
K	387	LEU	-	expression tag	UNP Q31QM5
K	388	GLU	-	expression tag	UNP Q31QM5
K	389	HIS	-	expression tag	UNP Q31QM5
K	390	HIS	-	expression tag	UNP Q31QM5
K	391	HIS	-	expression tag	UNP Q31QM5
K	392	HIS	-	expression tag	UNP Q31QM5
K	393	HIS	-	expression tag	UNP Q31QM5
K	394	HIS	_	expression tag	UNP Q31QM5
L	369	ARG	HIS	engineered mutation	UNP Q31QM5
L	387	LEU	-	expression tag	UNP Q31QM5
L	388	GLU	-	expression tag	UNP Q31QM5
L	389	HIS	-	expression tag	UNP Q31QM5
L	390	HIS	-	expression tag	UNP Q31QM5
L	391	HIS	-	expression tag	UNP Q31QM5
L	392	HIS	-	expression tag	UNP Q31QM5
L	393	HIS	-	expression tag	UNP Q31QM5
L	394	HIS	-	expression tag	UNP Q31QM5
M	369	ARG	HIS	engineered mutation	UNP Q31QM5
M	387	LEU	-	expression tag	UNP Q31QM5
M	388	GLU	-	expression tag	UNP Q31QM5
M	389	HIS	-	expression tag	UNP Q31QM5
M	390	HIS	-	expression tag	UNP Q31QM5
M	391	HIS	-	expression tag	UNP Q31QM5
M	392	HIS	-	expression tag	UNP Q31QM5
M	393	HIS	-	expression tag	UNP Q31QM5
M	394	HIS	-	expression tag	UNP Q31QM5
N	369	ARG	HIS	engineered mutation	UNP Q31QM5
N	387	LEU	-	expression tag	UNP Q31QM5
N	388	GLU	-	expression tag	UNP Q31QM5
N	389	HIS	-	expression tag	UNP Q31QM5
N	390	HIS	-	expression tag	UNP Q31QM5
N	391	HIS	-	expression tag	UNP Q31QM5
N	392	HIS	-	expression tag	UNP Q31QM5
N	393	HIS	-	expression tag	UNP Q31QM5
N	394	HIS	-	expression tag	UNP Q31QM5
О	369	ARG	HIS	engineered mutation	UNP Q31QM5



Chain	Residue	Modelled	Actual	Comment	Reference
О	387	LEU	-	expression tag	UNP Q31QM5
О	388	GLU	-	expression tag	UNP Q31QM5
О	389	HIS	-	expression tag	UNP Q31QM5
О	390	HIS	-	expression tag	UNP Q31QM5
О	391	HIS	-	expression tag	UNP Q31QM5
О	392	HIS	-	expression tag	UNP Q31QM5
О	393	HIS	-	expression tag	UNP Q31QM5
О	394	HIS	-	expression tag	UNP Q31QM5
Р	369	ARG	HIS	engineered mutation	UNP Q31QM5
P	387	LEU	-	expression tag	UNP Q31QM5
Р	388	GLU	-	expression tag	UNP Q31QM5
Р	389	HIS	-	expression tag	UNP Q31QM5
P	390	HIS	-	expression tag	UNP Q31QM5
Р	391	HIS	-	expression tag	UNP Q31QM5
Р	392	HIS	-	expression tag	UNP Q31QM5
Р	393	HIS	-	expression tag	UNP Q31QM5
Р	394	HIS	-	expression tag	UNP Q31QM5
Q	369	ARG	HIS	engineered mutation	UNP Q31QM5
Q	387	LEU	-	expression tag	UNP Q31QM5
Q	388	GLU	-	expression tag	UNP Q31QM5
Q	389	HIS	-	expression tag	UNP Q31QM5
Q	390	HIS	-	expression tag	UNP Q31QM5
Q	391	HIS	-	expression tag	UNP Q31QM5
Q	392	HIS	-	expression tag	UNP Q31QM5
Q	393	HIS	-	expression tag	UNP Q31QM5
Q	394	HIS	-	expression tag	UNP Q31QM5
R	369	ARG	HIS	engineered mutation	UNP Q31QM5
R	387	LEU	-	expression tag	UNP Q31QM5
R	388	GLU	-	expression tag	UNP Q31QM5
R	389	HIS	-	expression tag	UNP Q31QM5
R	390	HIS	-	expression tag	UNP Q31QM5
R	391	HIS	-	expression tag	UNP Q31QM5
R	392	HIS	-	expression tag	UNP Q31QM5
R	393	HIS	-	expression tag	UNP Q31QM5
R	394	HIS	-	expression tag	UNP Q31QM5
S	369	ARG	HIS	engineered mutation	UNP Q31QM5
S	387	LEU	-	expression tag	UNP Q31QM5
S	388	GLU	-	expression tag	UNP Q31QM5
S	389	HIS	-	expression tag	UNP Q31QM5
S	390	HIS	-	expression tag	UNP Q31QM5
S	391	HIS	-	expression tag	UNP Q31QM5
S	392	HIS	-	expression tag	UNP Q31QM5



Chain	Residue	Modelled	Actual	Comment	Reference
S	393	HIS	-	expression tag	UNP Q31QM5
S	394	HIS	-	expression tag	UNP Q31QM5
Т	369	ARG	HIS	engineered mutation	UNP Q31QM5
Т	387	LEU	-	expression tag	UNP Q31QM5
Т	388	GLU	-	expression tag	UNP Q31QM5
Т	389	HIS	-	expression tag	UNP Q31QM5
Т	390	HIS	-	expression tag	UNP Q31QM5
T	391	HIS	-	expression tag	UNP Q31QM5
T	392	HIS	-	expression tag	UNP Q31QM5
Т	393	HIS	-	expression tag	UNP Q31QM5
Т	394	HIS	-	expression tag	UNP Q31QM5
U	369	ARG	HIS	engineered mutation	UNP Q31QM5
U	387	LEU	_	expression tag	UNP Q31QM5
U	388	GLU	-	expression tag	UNP Q31QM5
U	389	HIS	-	expression tag	UNP Q31QM5
U	390	HIS	_	expression tag	UNP Q31QM5
U	391	HIS	-	expression tag	UNP Q31QM5
U	392	HIS	-	expression tag	UNP Q31QM5
U	393	HIS	_	expression tag	UNP Q31QM5
U	394	HIS	-	expression tag	UNP Q31QM5
V	369	ARG	HIS	engineered mutation	UNP Q31QM5
V	387	LEU	-	expression tag	UNP Q31QM5
V	388	GLU	-	expression tag	UNP Q31QM5
V	389	HIS	-	expression tag	UNP Q31QM5
V	390	HIS	-	expression tag	UNP Q31QM5
V	391	HIS	-	expression tag	UNP Q31QM5
V	392	HIS	-	expression tag	UNP Q31QM5
V	393	HIS	-	expression tag	UNP Q31QM5
V	394	HIS	-	expression tag	UNP Q31QM5
W	369	ARG	HIS	engineered mutation	UNP Q31QM5
W	387	LEU	-	expression tag	UNP Q31QM5
W	388	GLU	-	expression tag	UNP Q31QM5
W	389	HIS	-	expression tag	UNP Q31QM5
W	390	HIS	-	expression tag	UNP Q31QM5
W	391	HIS	-	expression tag	UNP Q31QM5
W	392	HIS	-	expression tag	UNP Q31QM5
W	393	HIS	-	expression tag	UNP Q31QM5
W	394	HIS	-	expression tag	UNP Q31QM5
X	369	ARG	HIS	engineered mutation	UNP Q31QM5
X	387	LEU	-	expression tag	UNP Q31QM5
X	388	GLU	-	expression tag	UNP Q31QM5
X	389	HIS	-	expression tag	UNP Q31QM5



Chain	Residue	Modelled	Actual	Comment	Reference
X	390	HIS	-	expression tag	UNP Q31QM5
X	391	HIS	-	expression tag	UNP Q31QM5
X	392	HIS	-	expression tag	UNP Q31QM5
X	393	HIS	-	expression tag	UNP Q31QM5
X	394	HIS	-	expression tag	UNP Q31QM5
Y	369	ARG	HIS	engineered mutation	UNP Q31QM5
Y	387	LEU	-	expression tag	UNP Q31QM5
Y	388	GLU	-	expression tag	UNP Q31QM5
Y	389	HIS	-	expression tag	UNP Q31QM5
Y	390	HIS	-	expression tag	UNP Q31QM5
Y	391	HIS	-	expression tag	UNP Q31QM5
Y	392	HIS	-	expression tag	UNP Q31QM5
Y	393	HIS	-	expression tag	UNP Q31QM5
Y	394	HIS	-	expression tag	UNP Q31QM5
Z	369	ARG	HIS	engineered mutation	UNP Q31QM5
Z	387	LEU	-	expression tag	UNP Q31QM5
Z	388	GLU	-	expression tag	UNP Q31QM5
Z	389	HIS	-	expression tag	UNP Q31QM5
Z	390	HIS	_	expression tag	UNP Q31QM5
Z	391	HIS	-	expression tag	UNP Q31QM5
Z	392	HIS	-	expression tag	UNP Q31QM5
Z	393	HIS	-	expression tag	UNP Q31QM5
Z	394	HIS	-	expression tag	UNP Q31QM5
a	369	ARG	HIS	engineered mutation	UNP Q31QM5
a	387	LEU	-	expression tag	UNP Q31QM5
a	388	GLU	-	expression tag	UNP Q31QM5
a	389	HIS	-	expression tag	UNP Q31QM5
a	390	HIS	-	expression tag	UNP Q31QM5
a	391	HIS	-	expression tag	UNP Q31QM5
a	392	HIS	-	expression tag	UNP Q31QM5
a	393	HIS	-	expression tag	UNP Q31QM5
a	394	HIS	-	expression tag	UNP Q31QM5
b	369	ARG	HIS	engineered mutation	UNP Q31QM5
b	387	LEU	-	expression tag	UNP Q31QM5
b	388	GLU	-	expression tag	UNP Q31QM5
b	389	HIS	-	expression tag	UNP Q31QM5
b	390	HIS	-	expression tag	UNP Q31QM5
b	391	HIS	-	expression tag	UNP Q31QM5
b	392	HIS	-	expression tag	UNP Q31QM5
b	393	HIS	-	expression tag	UNP Q31QM5
b	394	HIS	-	expression tag	UNP Q31QM5
c	369	ARG	HIS	engineered mutation	UNP Q31QM5



Chain	Residue	Modelled	Actual	Comment	Reference
С	387	LEU	-	expression tag	UNP Q31QM5
С	388	GLU	-	expression tag	UNP Q31QM5
С	389	HIS	-	expression tag	UNP Q31QM5
С	390	HIS	-	expression tag	UNP Q31QM5
С	391	HIS	-	expression tag	UNP Q31QM5
С	392	HIS	-	expression tag	UNP Q31QM5
С	393	HIS	-	expression tag	UNP Q31QM5
С	394	HIS	-	expression tag	UNP Q31QM5
d	369	ARG	HIS	engineered mutation	UNP Q31QM5
d	387	LEU	-	expression tag	UNP Q31QM5
d	388	GLU	-	expression tag	UNP Q31QM5
d	389	HIS	-	expression tag	UNP Q31QM5
d	390	HIS	-	expression tag	UNP Q31QM5
d	391	HIS	-	expression tag	UNP Q31QM5
d	392	HIS	-	expression tag	UNP Q31QM5
d	393	HIS	-	expression tag	UNP Q31QM5
d	394	HIS	-	expression tag	UNP Q31QM5
m	369	ARG	HIS	engineered mutation	UNP Q31QM5
m	387	LEU	-	expression tag	UNP Q31QM5
m	388	GLU	-	expression tag	UNP Q31QM5
m	389	HIS	-	expression tag	UNP Q31QM5
m	390	HIS	-	expression tag	UNP Q31QM5
m	391	HIS	-	expression tag	UNP Q31QM5
m	392	HIS	-	expression tag	UNP Q31QM5
m	393	HIS	-	expression tag	UNP Q31QM5
m	394	HIS	-	expression tag	UNP Q31QM5
n	369	ARG	HIS	engineered mutation	UNP Q31QM5
n	387	LEU	_	expression tag	UNP Q31QM5
n	388	GLU	-	expression tag	UNP Q31QM5
n	389	HIS	-	expression tag	UNP Q31QM5
n	390	HIS	-	expression tag	UNP Q31QM5
n	391	HIS	-	expression tag	UNP Q31QM5
n	392	HIS	-	expression tag	UNP Q31QM5
n	393	HIS	-	expression tag	UNP Q31QM5
n	394	HIS	-	expression tag	UNP Q31QM5
О	369	ARG	HIS	engineered mutation	UNP Q31QM5
О	387	LEU	-	expression tag	UNP Q31QM5
О	388	GLU	-	expression tag	UNP Q31QM5
О	389	HIS	-	expression tag	UNP Q31QM5
О	390	HIS	-	expression tag	UNP Q31QM5
О	391	HIS	-	expression tag	UNP Q31QM5
О	392	HIS	-	expression tag	UNP Q31QM5



Chain	Residue	Modelled	Actual	Comment	Reference
0	393	HIS	-	expression tag	UNP Q31QM5
0	394	HIS	-	expression tag	UNP Q31QM5
p	369	ARG	HIS	engineered mutation	UNP Q31QM5
p	387	LEU	-	expression tag	UNP Q31QM5
р	388	GLU	-	expression tag	UNP Q31QM5
р	389	HIS	-	expression tag	UNP Q31QM5
р	390	HIS	-	expression tag	UNP Q31QM5
p	391	HIS	-	expression tag	UNP Q31QM5
p	392	HIS	-	expression tag	UNP Q31QM5
p	393	HIS	-	expression tag	UNP Q31QM5
p	394	HIS	-	expression tag	UNP Q31QM5
q	369	ARG	HIS	engineered mutation	UNP Q31QM5
q	387	LEU	-	expression tag	UNP Q31QM5
q	388	GLU	-	expression tag	UNP Q31QM5
q	389	HIS	-	expression tag	UNP Q31QM5
q	390	HIS	_	expression tag	UNP Q31QM5
q	391	HIS	-	expression tag	UNP Q31QM5
q	392	HIS	-	expression tag	UNP Q31QM5
q	393	HIS	_	expression tag	UNP Q31QM5
q	394	HIS	-	expression tag	UNP Q31QM5
r	369	ARG	HIS	engineered mutation	UNP Q31QM5
r	387	LEU	-	expression tag	UNP Q31QM5
r	388	GLU	-	expression tag	UNP Q31QM5
r	389	HIS	-	expression tag	UNP Q31QM5
r	390	HIS	-	expression tag	UNP Q31QM5
r	391	HIS	-	expression tag	UNP Q31QM5
r	392	HIS	-	expression tag	UNP Q31QM5
r	393	HIS	-	expression tag	UNP Q31QM5
r	394	HIS	-	expression tag	UNP Q31QM5
S	369	ARG	HIS	engineered mutation	UNP Q31QM5
S	387	LEU	-	expression tag	UNP Q31QM5
S	388	GLU	-	expression tag	UNP Q31QM5
S	389	HIS	-	expression tag	UNP Q31QM5
S	390	HIS	-	expression tag	UNP Q31QM5
S	391	HIS	-	expression tag	UNP Q31QM5
S	392	HIS	-	expression tag	UNP Q31QM5
S	393	HIS	-	expression tag	UNP Q31QM5
S	394	HIS	-	expression tag	UNP Q31QM5
t	369	ARG	HIS	engineered mutation	UNP Q31QM5
t	387	LEU	-	expression tag	UNP Q31QM5
t	388	GLU	-	expression tag	UNP Q31QM5
t	389	HIS	-	expression tag	UNP Q31QM5



Chain	Residue	Modelled	Actual	Comment	Reference
t	390	HIS	-	expression tag	UNP Q31QM5
t	391	HIS	-	expression tag	UNP Q31QM5
t	392	HIS	-	expression tag	UNP Q31QM5
t	393	HIS	-	expression tag	UNP Q31QM5
t	394	HIS	-	expression tag	UNP Q31QM5
u	369	ARG	HIS	engineered mutation	UNP Q31QM5
u	387	LEU	-	expression tag	UNP Q31QM5
u	388	GLU	-	expression tag	UNP Q31QM5
u	389	HIS	-	expression tag	UNP Q31QM5
u	390	HIS	-	expression tag	UNP Q31QM5
u	391	HIS	-	expression tag	UNP Q31QM5
u	392	HIS	-	expression tag	UNP Q31QM5
u	393	HIS	-	expression tag	UNP Q31QM5
u	394	HIS	-	expression tag	UNP Q31QM5
V	369	ARG	HIS	engineered mutation	UNP Q31QM5
V	387	LEU	-	expression tag	UNP Q31QM5
V	388	GLU	-	expression tag	UNP Q31QM5
V	389	HIS	-	expression tag	UNP Q31QM5
V	390	HIS	-	expression tag	UNP Q31QM5
V	391	HIS	-	expression tag	UNP Q31QM5
V	392	HIS	-	expression tag	UNP Q31QM5
V	393	HIS	-	expression tag	UNP Q31QM5
V	394	HIS	_	expression tag	UNP Q31QM5
W	369	ARG	HIS	engineered mutation	UNP Q31QM5
W	387	LEU	-	expression tag	UNP Q31QM5
W	388	GLU	-	expression tag	UNP Q31QM5
W	389	HIS	-	expression tag	UNP Q31QM5
W	390	HIS	-	expression tag	UNP Q31QM5
W	391	HIS	-	expression tag	UNP Q31QM5
W	392	HIS	-	expression tag	UNP Q31QM5
W	393	HIS	-	expression tag	UNP Q31QM5
W	394	HIS	-	expression tag	UNP Q31QM5
X	369	ARG	HIS	engineered mutation	UNP Q31QM5
X	387	LEU	-	expression tag	UNP Q31QM5
X	388	GLU	-	expression tag	UNP Q31QM5
X	389	HIS	-	expression tag	UNP Q31QM5
X	390	HIS	-	expression tag	UNP Q31QM5
X	391	HIS	-	expression tag	UNP Q31QM5
X	392	HIS	-	expression tag	UNP Q31QM5
X	393	HIS	-	expression tag	UNP Q31QM5
X	394	HIS	-	expression tag	UNP Q31QM5
У	369	ARG	HIS	engineered mutation	UNP Q31QM5

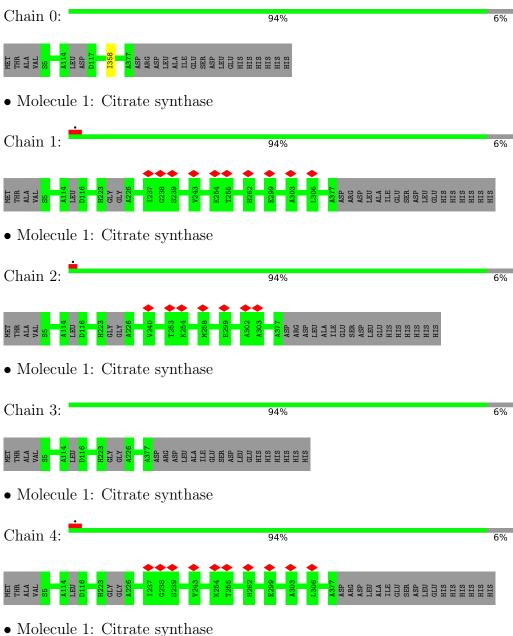


Chain	Residue	Modelled	Actual	Comment	Reference
У	387	LEU	-	expression tag	UNP Q31QM5
У	388	GLU	-	expression tag	UNP Q31QM5
у	389	HIS	-	expression tag	UNP Q31QM5
у	390	HIS	_	expression tag	UNP Q31QM5
у	391	HIS	-	expression tag	UNP Q31QM5
у	392	HIS	-	expression tag	UNP Q31QM5
У	393	HIS	-	expression tag	UNP Q31QM5
у	394	HIS	-	expression tag	UNP Q31QM5
Z	369	ARG	HIS	engineered mutation	UNP Q31QM5
Z	387	LEU	-	expression tag	UNP Q31QM5
Z	388	GLU	-	expression tag	UNP Q31QM5
Z	389	HIS	-	expression tag	UNP Q31QM5
Z	390	HIS	-	expression tag	UNP Q31QM5
Z	391	HIS	-	expression tag	UNP Q31QM5
Z	392	HIS	-	expression tag	UNP Q31QM5
Z	393	HIS	-	expression tag	UNP Q31QM5
Z	394	HIS	-	expression tag	UNP Q31QM5

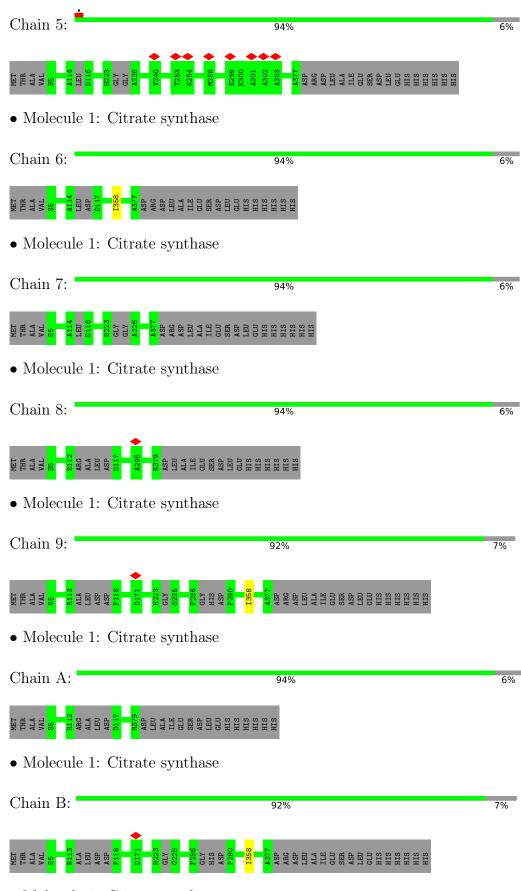


#### 3 Residue-property plots (i)

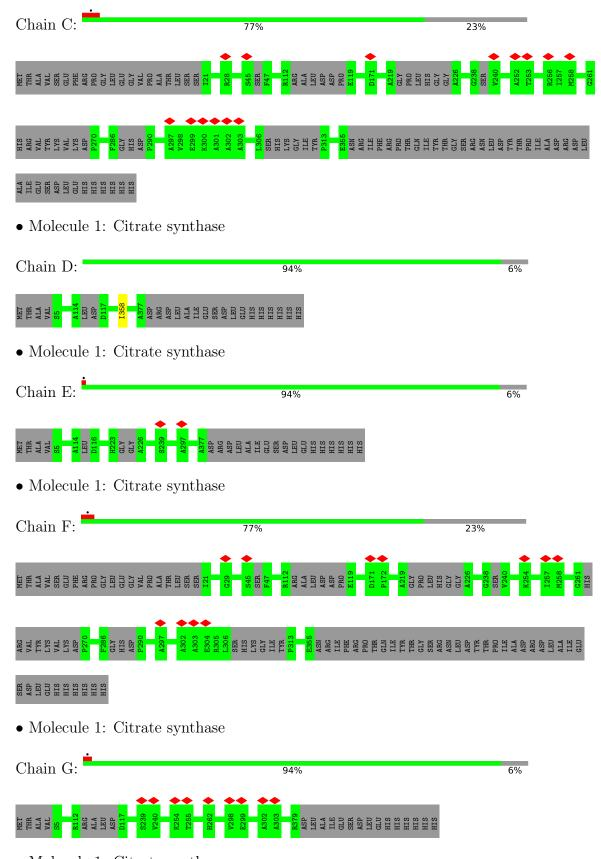
These plots are drawn for all protein, RNA, DNA and oligosaccharide chains in the entry. The first graphic for a chain summarises the proportions of the various outlier classes displayed in the second graphic. The second graphic shows the sequence view annotated by issues in geometry and atom inclusion in map density. Residues are color-coded according to the number of geometric quality criteria for which they contain at least one outlier: green = 0, yellow = 1, orange = 2and red = 3 or more. A red diamond above a residue indicates a poor fit to the EM map for this residue (all-atom inclusion < 40%). Stretches of 2 or more consecutive residues without any outlier are shown as a green connector. Residues present in the sample, but not in the model, are shown in grey.



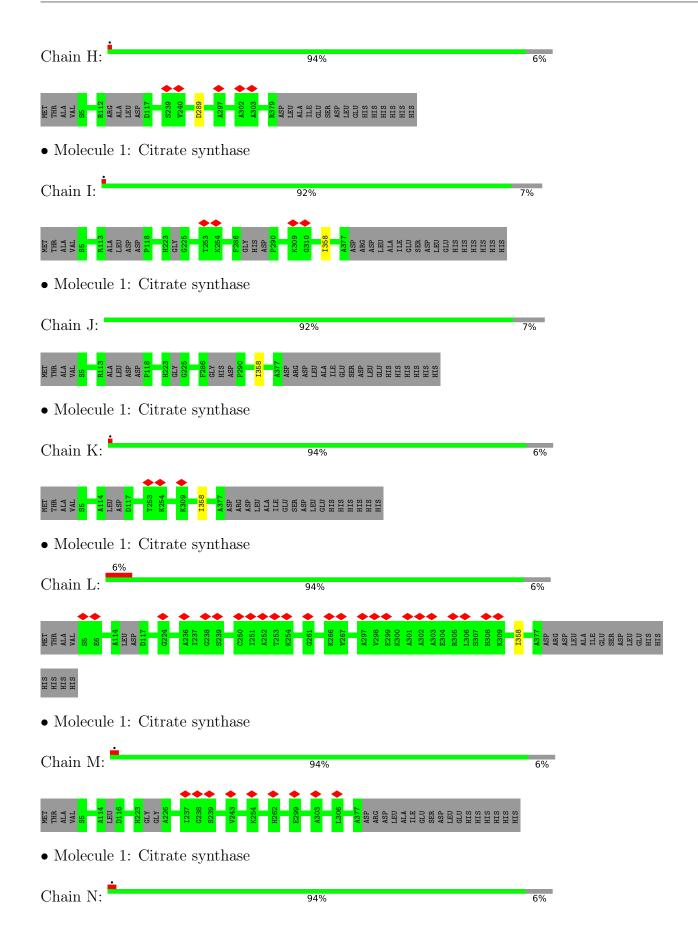




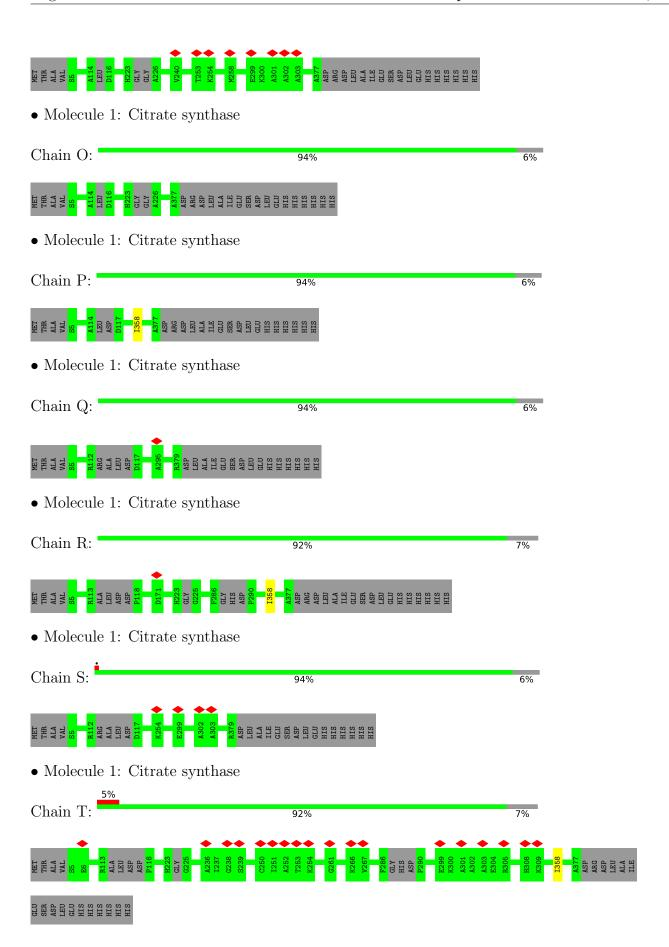




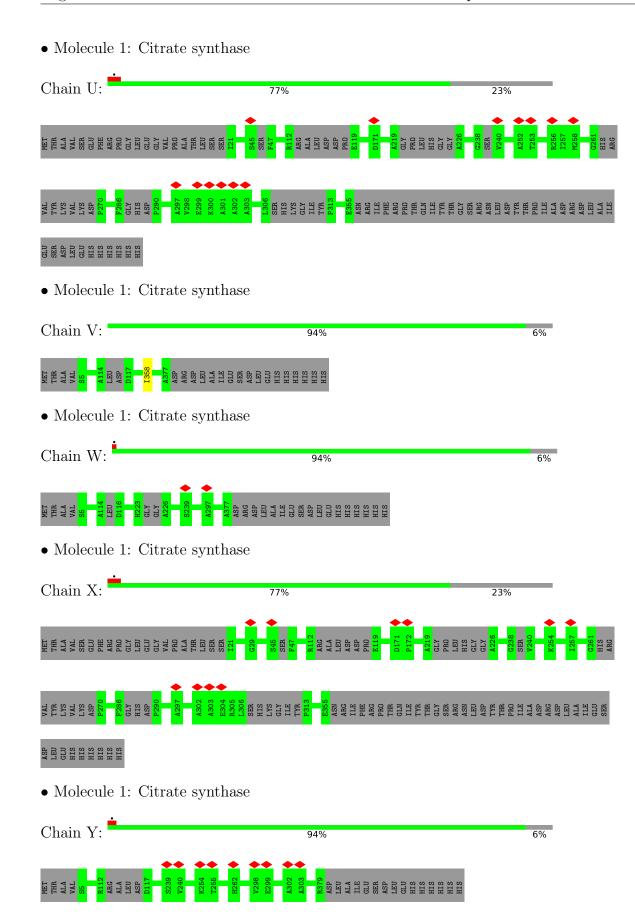




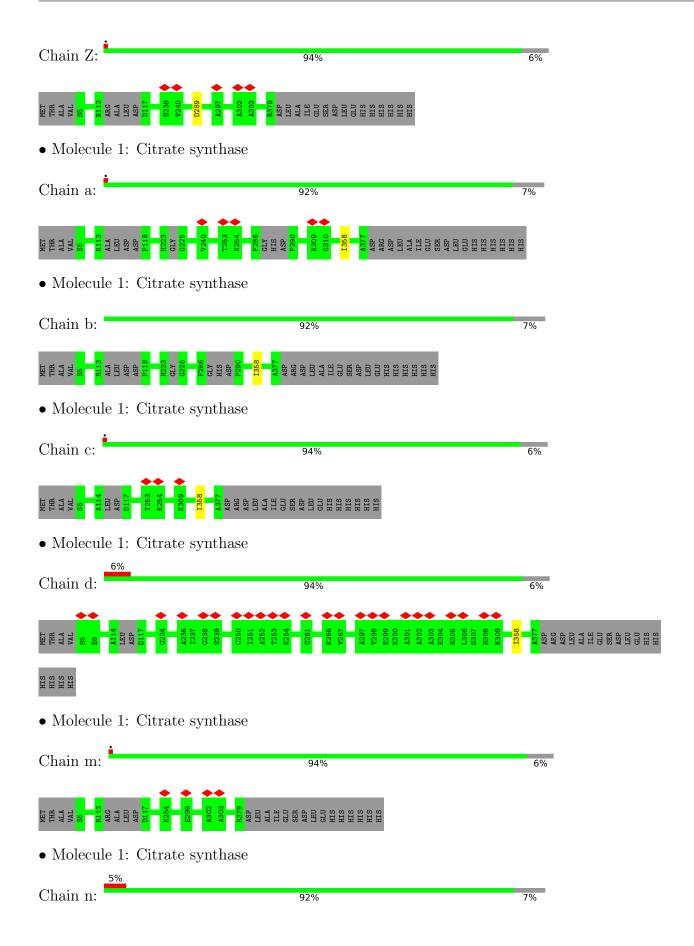




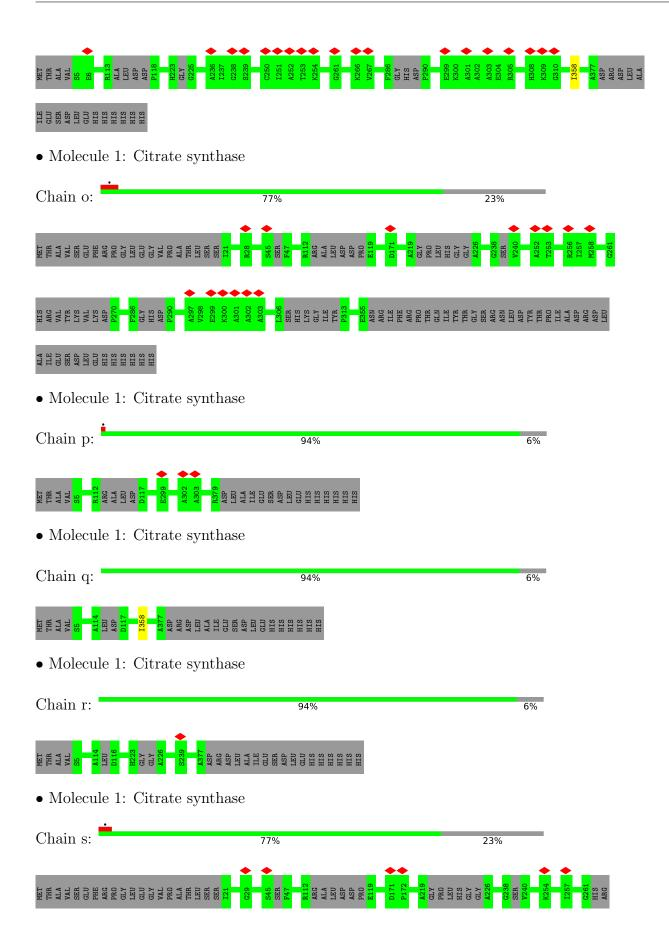




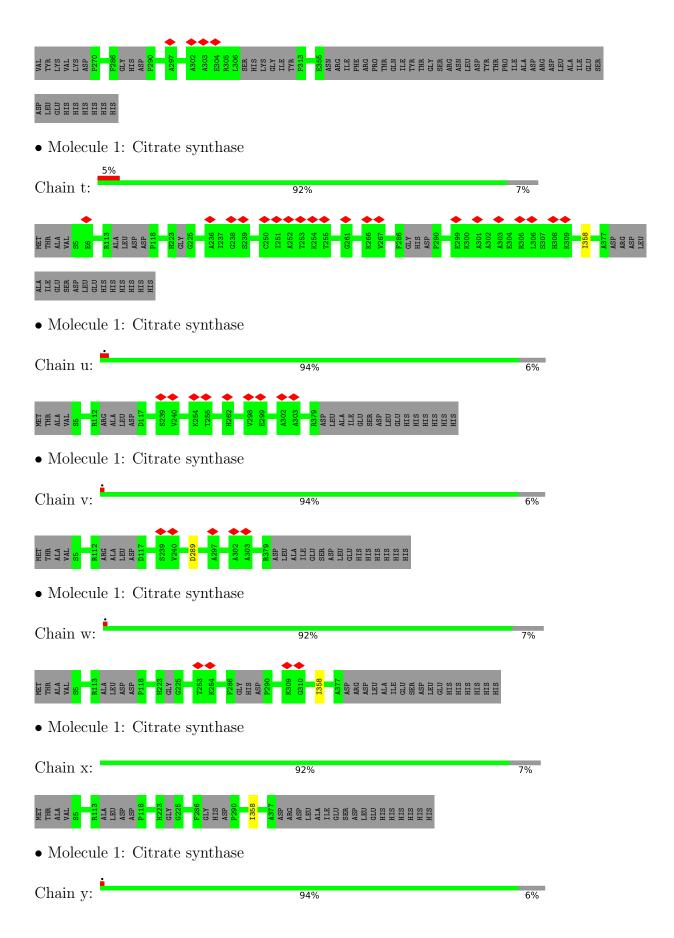




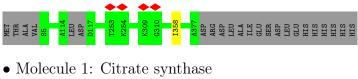


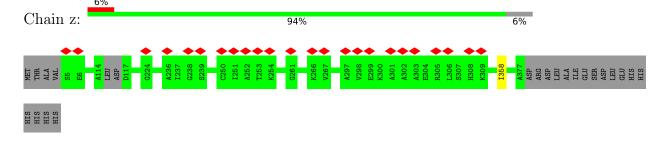














# 4 Experimental information (i)

Property	Value	Source
EM reconstruction method	SINGLE PARTICLE	Depositor
Imposed symmetry	POINT, Not provided	
Number of particles used	17191	Depositor
Resolution determination method	FSC 0.143 CUT-OFF	Depositor
CTF correction method	PHASE FLIPPING AND AMPLITUDE	Depositor
	CORRECTION	
Microscope	FEI TITAN KRIOS	Depositor
Voltage (kV)	300	Depositor
Electron dose $(e^-/\text{Å}^2)$	60	Depositor
Minimum defocus (nm)	500	Depositor
Maximum defocus (nm)	3000	Depositor
Magnification	Not provided	
Image detector	FEI FALCON IV (4k x 4k)	Depositor
Maximum map value	0.918	Depositor
Minimum map value	-0.333	Depositor
Average map value	0.001	Depositor
Map value standard deviation	0.026	Depositor
Recommended contour level	0.2	Depositor
Map size (Å)	948.0, 948.0, 948.0	wwPDB
Map dimensions	600, 600, 600	wwPDB
Map angles (°)	90.0, 90.0, 90.0	wwPDB
Pixel spacing (Å)	1.58, 1.58, 1.58	Depositor



# 5 Model quality (i)

## 5.1 Standard geometry (i)

The Z score for a bond length (or angle) is the number of standard deviations the observed value is removed from the expected value. A bond length (or angle) with |Z| > 5 is considered an outlier worth inspection. RMSZ is the root-mean-square of all Z scores of the bond lengths (or angles).

<b>N</b> /I = 1	Chain	Bond	lengths	Bond	langles
Mol	Chain	RMSZ	RMSZ $ \# Z  > 5$		# Z  > 5
1	0	0.24	0/1831	0.40	0/2547
1	1	0.24	0/1827	0.40	0/2541
1	2	0.24	0/1827	0.39	0/2541
1	3	0.24	0/1827	0.40	0/2541
1	4	0.24	0/1827	0.40	0/2541
1	5	0.24	0/1827	0.39	0/2541
1	6	0.25	0/1831	0.40	0/2547
1	7	0.24	0/1827	0.40	0/2541
1	8	0.25	0/1831	0.40	0/2547
1	9	0.24	0/1801	0.40	0/2503
1	A	0.25	0/1831	0.40	0/2547
1	В	0.24	0/1801	0.40	0/2503
1	С	0.23	0/1498	0.37	0/2076
1	D	0.25	0/1831	0.41	0/2547
1	Е	0.24	0/1827	0.39	0/2541
1	F	0.23	0/1498	0.37	0/2076
1	G	0.25	0/1831	0.40	0/2547
1	Н	0.25	0/1831	0.41	0/2547
1	I	0.24	0/1801	0.40	0/2503
1	J	0.24	0/1801	0.41	0/2503
1	K	0.24	0/1831	0.40	0/2547
1	L	0.24	0/1831	0.41	0/2547
1	M	0.24	0/1827	0.40	0/2541
1	N	0.24	0/1827	0.39	0/2541
1	О	0.24	0/1827	0.40	0/2541
1	Р	0.24	0/1831	0.40	0/2547
1	Q	0.24	0/1831	0.40	0/2547
1	R	0.24	0/1801	0.40	0/2503
1	S	0.25	0/1831	0.40	0/2547
1	Т	0.24	0/1801	0.40	0/2503
1	U	0.23	0/1498	0.37	0/2076
1	V	0.25	0/1831	0.41	0/2547
1	W	0.24	0/1827	0.39	0/2541
1	X	0.23	0/1498	0.37	0/2076



Mol	Chain	Bond	lengths	Bond	langles
MIOI	Chain	RMSZ	# Z >5	RMSZ	# Z  > 5
1	Y	0.25	0/1831	0.40	0/2547
1	Z	0.25	0/1831	0.41	0/2547
1	a	0.24	0/1801	0.40	0/2503
1	b	0.24	0/1801	0.41	0/2503
1	c	0.24	0/1831	0.40	0/2547
1	d	0.24	0/1831	0.41	0/2547
1	m	0.25	0/1831	0.40	0/2547
1	n	0.24	0/1801	0.40	0/2503
1	О	0.23	0/1498	0.37	0/2076
1	p	0.25	0/1831	0.40	0/2547
1	q	0.25	0/1831	0.41	0/2547
1	r	0.24	0/1827	0.39	0/2541
1	s	0.23	0/1498	0.37	0/2076
1	t	0.24	0/1801	0.40	0/2503
1	u	0.24	0/1831	0.40	0/2547
1	V	0.25	0/1831	0.41	0/2547
1	W	0.24	0/1801	0.40	0/2503
1	X	0.24	0/1801	0.41	0/2503
1	у	0.24	0/1831	0.40	0/2547
1	Z	0.25	0/1831	0.41	0/2547
All	All	0.24	0/96468	0.40	0/134112

There are no bond length outliers.

There are no bond angle outliers.

There are no chirality outliers.

There are no planarity outliers.

#### 5.2 Too-close contacts (i)

Due to software issues we are unable to calculate clashes - this section is therefore empty.

### 5.3 Torsion angles (i)

#### 5.3.1 Protein backbone (i)

In the following table, the Percentiles column shows the percent Ramachandran outliers of the chain as a percentile score with respect to all PDB entries followed by that with respect to all EM entries.

The Analysed column shows the number of residues for which the backbone conformation was analysed, and the total number of residues.



Mol	Chain	Analysed	Favoured	Allowed	Outliers	Perce	$_{ m ntiles}$
1	0	367/394~(93%)	336 (92%)	30 (8%)	1 (0%)	41	76
1	1	364/394~(92%)	342 (94%)	22 (6%)	0	100	100
1	2	364/394~(92%)	341 (94%)	23 (6%)	0	100	100
1	3	364/394~(92%)	335 (92%)	29 (8%)	0	100	100
1	4	364/394~(92%)	343 (94%)	21 (6%)	0	100	100
1	5	364/394~(92%)	338 (93%)	26 (7%)	0	100	100
1	6	367/394~(93%)	337 (92%)	29 (8%)	1 (0%)	41	76
1	7	364/394~(92%)	333 (92%)	31 (8%)	0	100	100
1	8	367/394~(93%)	343 (94%)	24 (6%)	0	100	100
1	9	357/394~(91%)	323 (90%)	33 (9%)	1 (0%)	41	76
1	A	367/394~(93%)	345 (94%)	22 (6%)	0	100	100
1	В	357/394 (91%)	320 (90%)	36 (10%)	1 (0%)	41	76
1	С	288/394 (73%)	280 (97%)	8 (3%)	0	100	100
1	D	367/394 (93%)	335 (91%)	31 (8%)	1 (0%)	41	76
1	Е	$364/394 \ (92\%)$	336 (92%)	28 (8%)	0	100	100
1	F	288/394 (73%)	279 (97%)	9 (3%)	0	100	100
1	G	367/394~(93%)	350 (95%)	17 (5%)	0	100	100
1	Н	367/394~(93%)	341 (93%)	25 (7%)	1 (0%)	41	76
1	I	357/394 (91%)	328 (92%)	28 (8%)	1 (0%)	41	76
1	J	357/394~(91%)	318 (89%)	38 (11%)	1 (0%)	41	76
1	K	367/394~(93%)	333 (91%)	33 (9%)	1 (0%)	41	76
1	L	367/394~(93%)	341 (93%)	25 (7%)	1 (0%)	41	76
1	M	364/394 (92%)	344 (94%)	20 (6%)	0	100	100
1	N	364/394 (92%)	340 (93%)	24 (7%)	0	100	100
1	О	364/394~(92%)	335 (92%)	29 (8%)	0	100	100
1	P	367/394~(93%)	334 (91%)	32 (9%)	1 (0%)	41	76
1	Q	367/394~(93%)	345 (94%)	22 (6%)	0	100	100
1	R	357/394~(91%)	324 (91%)	32 (9%)	1 (0%)	41	76
1	S	367/394~(93%)	343 (94%)	24 (6%)	0	100	100
1	Т	357/394~(91%)	329 (92%)	27 (8%)	1 (0%)	41	76
1	U	288/394 (73%)	280 (97%)	8 (3%)	0	100	100
1	V	367/394~(93%)	331 (90%)	35 (10%)	1 (0%)	41	76



Mol	Chain	Analysed	Favoured	Allowed	Outliers	Percentiles
1	W	364/394~(92%)	334 (92%)	30 (8%)	0	100 100
1	X	288/394 (73%)	280 (97%)	8 (3%)	0	100 100
1	Y	367/394 (93%)	350 (95%)	17 (5%)	0	100 100
1	Z	367/394 (93%)	340 (93%)	26 (7%)	1 (0%)	41 76
1	a	357/394 (91%)	324 (91%)	32 (9%)	1 (0%)	41 76
1	b	357/394 (91%)	323 (90%)	33 (9%)	1 (0%)	41 76
1	С	367/394 (93%)	335 (91%)	31 (8%)	1 (0%)	41 76
1	d	367/394~(93%)	338 (92%)	28 (8%)	1 (0%)	41 76
1	m	367/394 (93%)	344 (94%)	23 (6%)	0	100 100
1	n	357/394 (91%)	327 (92%)	29 (8%)	1 (0%)	41 76
1	О	288/394 (73%)	282 (98%)	6 (2%)	0	100 100
1	p	367/394 (93%)	340 (93%)	27 (7%)	0	100 100
1	q	367/394 (93%)	335 (91%)	31 (8%)	1 (0%)	41 76
1	r	364/394~(92%)	335 (92%)	29 (8%)	0	100 100
1	S	288/394 (73%)	279 (97%)	9 (3%)	0	100 100
1	t	357/394 (91%)	326 (91%)	30 (8%)	1 (0%)	41 76
1	u	367/394 (93%)	349 (95%)	18 (5%)	0	100 100
1	V	367/394 (93%)	340 (93%)	26 (7%)	1 (0%)	41 76
1	W	357/394 (91%)	330 (92%)	26 (7%)	1 (0%)	41 76
1	X	357/394 (91%)	317 (89%)	39 (11%)	1 (0%)	41 76
1	У	367/394 (93%)	333 (91%)	33 (9%)	1 (0%)	41 76
1	Z	367/394 (93%)	339 (92%)	27 (7%)	1 (0%)	41 76
All	All	19188/21276 (90%)	17782 (93%)	1379 (7%)	27 (0%)	54 85

All (27) Ramachandran outliers are listed below:

Mol	Chain	Res	Type
1	0	358	ILE
1	6	358	ILE
1	D	358	ILE
1	Р	358	ILE
1	V	358	ILE
1	q	358	ILE
1	9	358	ILE



Continued from previous page...

Mol	Chain	Res	Type
1	В	358	ILE
1	R	358	ILE
1	X	358	ILE
1	I	358	ILE
1	J	358	ILE
1	Т	358	ILE
1	a	358	ILE
1	b	358	ILE
1	n	358	ILE
1	t	358	ILE
1	W	358	ILE
1	L	358	ILE
1	c	358	ILE
1	d	358	ILE
1	У	358	ILE
1	Z	358	ILE
1	K	358	ILE
1	Z	289	ASP
1	V	289	ASP
1	Н	289	ASP

#### 5.3.2 Protein sidechains (i)

There are no protein residues with a non-rotameric sidechain to report in this entry.

#### 5.3.3 RNA (i)

There are no RNA molecules in this entry.

## 5.4 Non-standard residues in protein, DNA, RNA chains (i)

There are no non-standard protein/DNA/RNA residues in this entry.

## 5.5 Carbohydrates (i)

There are no monosaccharides in this entry.

## 5.6 Ligand geometry (i)

There are no ligands in this entry.



# 5.7 Other polymers (i)

There are no such residues in this entry.

## 5.8 Polymer linkage issues (i)

There are no chain breaks in this entry.



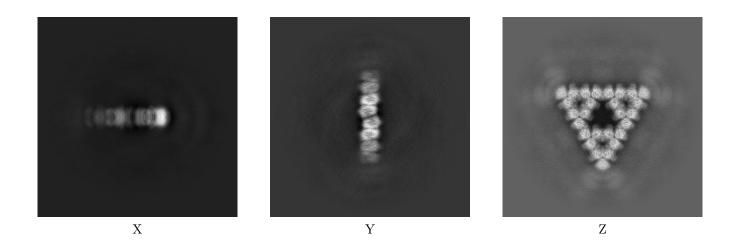
# 6 Map visualisation (i)

This section contains visualisations of the EMDB entry EMD-19250. These allow visual inspection of the internal detail of the map and identification of artifacts.

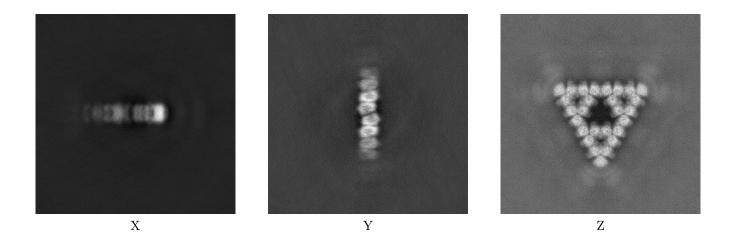
Images derived from a raw map, generated by summing the deposited half-maps, are presented below the corresponding image components of the primary map to allow further visual inspection and comparison with those of the primary map.

### 6.1 Orthogonal projections (i)

#### 6.1.1 Primary map



#### 6.1.2 Raw map




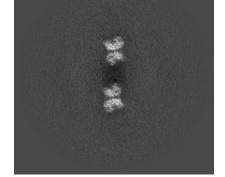
The images above show the map projected in three orthogonal directions.




# 6.2 Central slices (i)

#### 6.2.1 Primary map





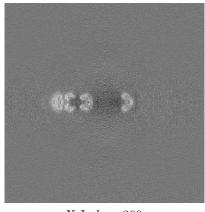


X Index: 300


Y Index: 300

Z Index: 300

### 6.2.2 Raw map







X Index: 300

Y Index: 300

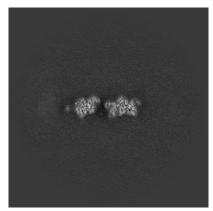
Z Index: 300

The images above show central slices of the map in three orthogonal directions.

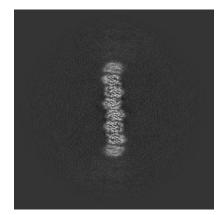


# 6.3 Largest variance slices (i)


#### 6.3.1 Primary map








Y Index: 373



Z Index: 301


#### 6.3.2 Raw map



X Index: 342



Y Index: 372




Z Index: 300

The images above show the largest variance slices of the map in three orthogonal directions.




## 6.4 Orthogonal standard-deviation projections (False-color) (i)

#### 6.4.1 Primary map



#### 6.4.2 Raw map



The images above show the map standard deviation projections with false color in three orthogonal directions. Minimum values are shown in green, max in blue, and dark to light orange shades represent small to large values respectively.



# 6.5 Orthogonal surface views (i)

#### 6.5.1 Primary map



The images above show the 3D surface view of the map at the recommended contour level 0.2. These images, in conjunction with the slice images, may facilitate assessment of whether an appropriate contour level has been provided.

#### 6.5.2 Raw map



These images show the 3D surface of the raw map. The raw map's contour level was selected so that its surface encloses the same volume as the primary map does at its recommended contour level.

## 6.6 Mask visualisation (i)

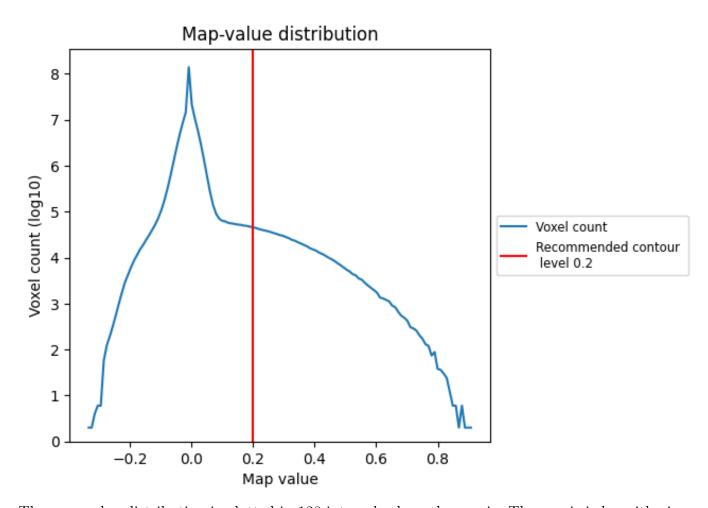
This section was not generated. No masks/segmentation were deposited.



# 7 Map analysis (i)

This section contains the results of statistical analysis of the map.

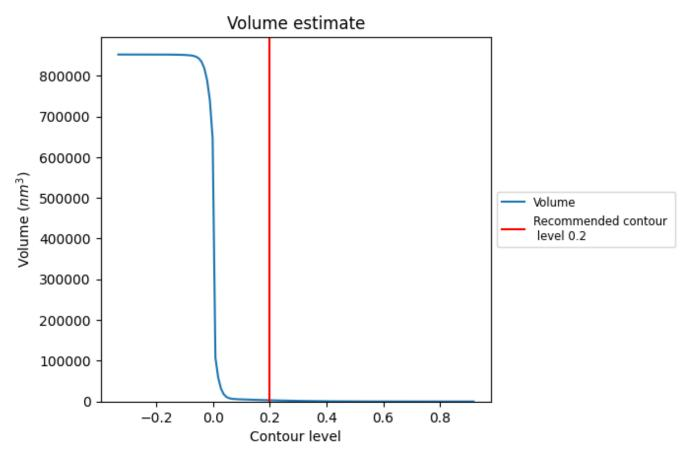
## 7.1 Map-value distribution (i)



The map-value distribution is plotted in 128 intervals along the x-axis. The y-axis is logarithmic. A spike in this graph at zero usually indicates that the volume has been masked.



### 7.2 Volume estimate (i)

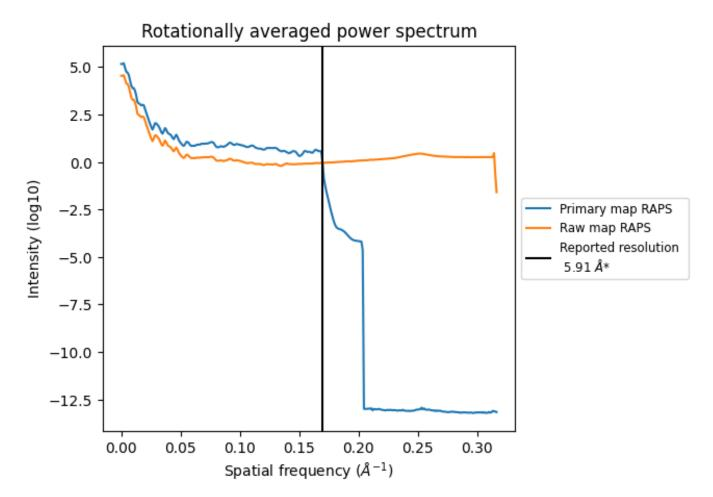


The volume at the recommended contour level is  $3006~\rm{nm^3}$ ; this corresponds to an approximate mass of  $2715~\rm{kDa}$ .

The volume estimate graph shows how the enclosed volume varies with the contour level. The recommended contour level is shown as a vertical line and the intersection between the line and the curve gives the volume of the enclosed surface at the given level.



# 7.3 Rotationally averaged power spectrum (i)



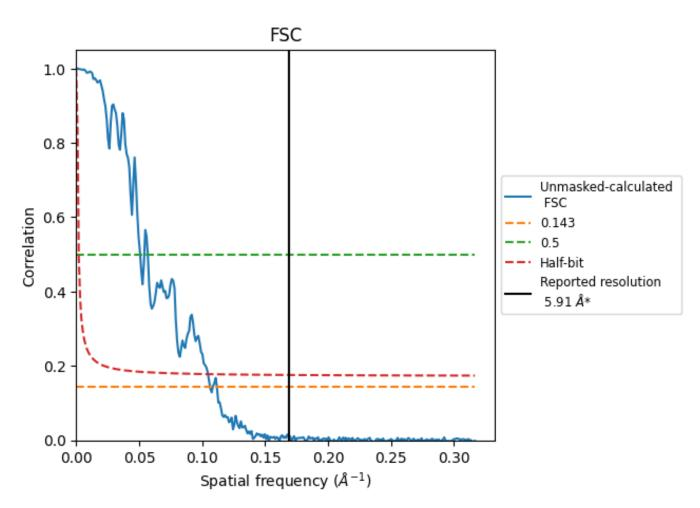
<sup>\*</sup>Reported resolution corresponds to spatial frequency of 0.169  $\rm \mathring{A}^{-1}$ 



# 8 Fourier-Shell correlation (i)

Fourier-Shell Correlation (FSC) is the most commonly used method to estimate the resolution of single-particle and subtomogram-averaged maps. The shape of the curve depends on the imposed symmetry, mask and whether or not the two 3D reconstructions used were processed from a common reference. The reported resolution is shown as a black line. A curve is displayed for the half-bit criterion in addition to lines showing the 0.143 gold standard cut-off and 0.5 cut-off.

### 8.1 FSC (i)



\*Reported resolution corresponds to spatial frequency of 0.169  $\rm \mathring{A}^{-1}$ 



# 8.2 Resolution estimates (i)

Resolution estimate (Å)	Estimation criterion (FSC cut-off)		
rtesolution estimate (A)	0.143	0.5	Half-bit
Reported by author	5.91	-	-
Author-provided FSC curve	-	-	-
Unmasked-calculated*	9.41	19.69	9.55

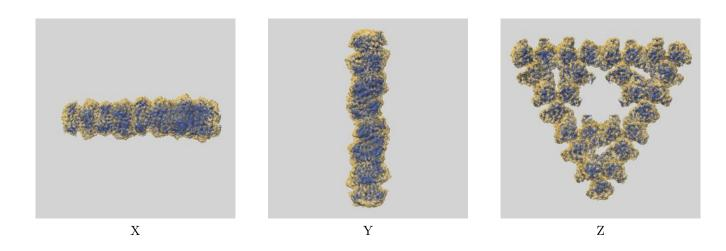
<sup>\*</sup>Resolution estimate based on FSC curve calculated by comparison of deposited half-maps. The value from deposited half-maps intersecting FSC 0.143 CUT-OFF 9.41 differs from the reported value 5.91 by more than 10 %



# 9 Map-model fit (i)

This section contains information regarding the fit between EMDB map EMD-19250 and PDB model 8RJK. Per-residue inclusion information can be found in section 3 on page 20.


# 9.1 Map-model overlay (i)



The images above show the 3D surface view of the map at the recommended contour level 0.2 at 50% transparency in yellow overlaid with a ribbon representation of the model coloured in blue. These images allow for the visual assessment of the quality of fit between the atomic model and the map.

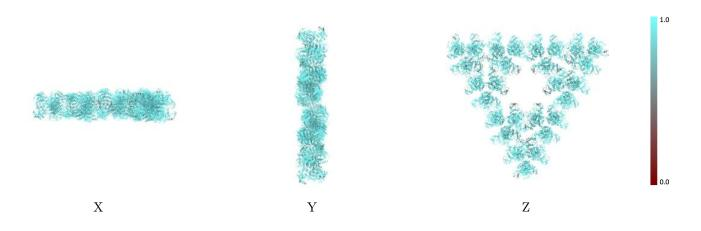


## 9.2 Q-score mapped to coordinate model (i)



The images above show the model with each residue coloured according its Q-score. This shows their resolvability in the map with higher Q-score values reflecting better resolvability. Please note: Q-score is calculating the resolvability of atoms, and thus high values are only expected at resolutions at which atoms can be resolved. Low Q-score values may therefore be expected for many entries.

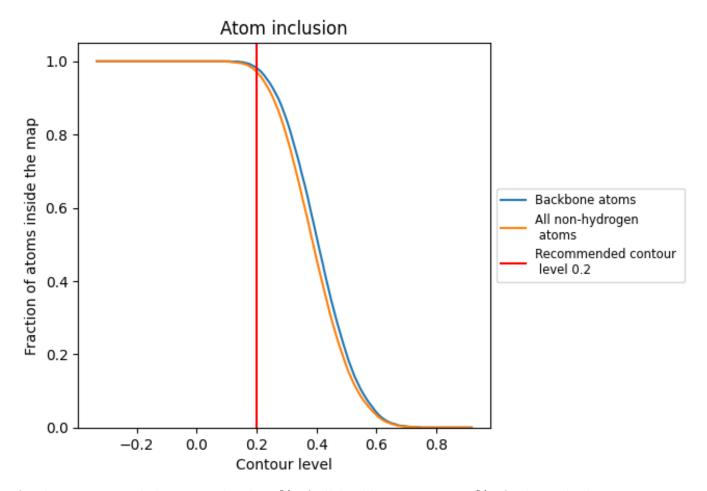
## 9.3 Atom inclusion mapped to coordinate model (i)



The images above show the model with each residue coloured according to its atom inclusion. This shows to what extent they are inside the map at the recommended contour level (0.2).



# 9.4 Atom inclusion (i)



At the recommended contour level, 98% of all backbone atoms, 97% of all non-hydrogen atoms, are inside the map.



# 9.5 Map-model fit summary (i)

The table lists the average atom inclusion at the recommended contour level (0.2) and Q-score for the entire model and for each chain.

Chain	Atom inclusion	Q-score
All	0.9720	0.2770
0	0.9930	0.2810
1	0.9650	0.2840
2	0.9730	0.2810
3	0.9950	0.2750
4	0.9660	0.2820
5	0.9720	0.2810
6	0.9940	0.2800
7	0.9960	0.2750
8	0.9910	0.2710
9	0.9910	0.2770
A	0.9930	0.2710
В	0.9910	0.2780
С	0.9420	0.2270
D	0.9870	0.2930
E	0.9840	0.2870
F	0.9410	0.2220
G	0.9610	0.2790
Н	0.9800	0.2870
I	0.9730	0.2740
J	0.9900	0.2950
K	0.9740	0.2780
L	0.9240	0.2800
M	0.9650	0.2800
N	0.9730	0.2810
О	0.9950	0.2740
Р	0.9940	0.2810
Q	0.9920	0.2700
R	0.9900	0.2760
S	0.9800	0.2880
T	0.9310	0.2840
U	0.9430	0.2240
V	0.9880	0.2940
W	0.9840	0.2870
X	0.9420	0.2250



Continued on next page...



 $Continued\ from\ previous\ page...$ 

Chain	Atom inclusion	Q-score
Y	0.9630	0.2800
Z	0.9790	0.2870
a	0.9720	0.2760
b	0.9890	0.2970
С	0.9740	0.2790
d	0.9240	0.2800
m	0.9810	0.2880
n	0.9300	0.2880
0	0.9440	0.2260
р	0.9820	0.2890
q	0.9870	0.2980
r	0.9850	0.2890
s	0.9420	0.2240
t	0.9300	0.2850
u	0.9610	0.2760
V	0.9800	0.2860
W	0.9750	0.2740
X	0.9900	0.2960
У	0.9720	0.2790
Z	0.9230	0.2800

