

# Full wwPDB EM Validation Report (i)

### Aug 27, 2024 – 02:38 PM JST

PDB ID : 8YEJ

EMDB ID : EMD-39197

Title : Cryo-EM structure of the channelrhodopsin GtCCR2 focused on the monomer

Authors: Tanaka, T.; Iida, W.; Sano, F.K.; Oda, K.; Shihoya, W.; Nureki, O.

Deposited on : 2024-02-22

Resolution : 2.86 Å(reported)

This is a Full wwPDB EM Validation Report for a publicly released PDB entry.

We welcome your comments at validation@mail.wwpdb.org
A user guide is available at
https://www.wwpdb.org/validation/2017/EMValidationReportHelp
with specific help available everywhere you see the (i) symbol.

The types of validation reports are described at http://www.wwpdb.org/validation/2017/FAQs#types.

The following versions of software and data (see references (1)) were used in the production of this report:

EMDB validation analysis : 0.0.1.dev112

Mogul : 1.8.5 (274361), CSD as541be (2020)

MolProbity : 4.02b-467 buster-report : 1.1.7 (2018)

Percentile statistics : 20231227.v01 (using entries in the PDB archive December 27th 2023)

MapQ : 1.9.13

Ideal geometry (proteins) : Engh & Huber (2001) Ideal geometry (DNA, RNA) : Parkinson et al. (1996)

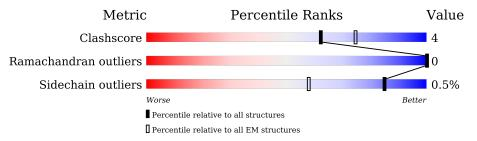
Validation Pipeline (wwPDB-VP) : 2.38.2

# 1 Overall quality at a glance (i)

The following experimental techniques were used to determine the structure:  $ELECTRON\ MICROSCOPY$ 

The reported resolution of this entry is 2.86 Å.

Percentile scores (ranging between 0-100) for global validation metrics of the entry are shown in the following graphic. The table shows the number of entries on which the scores are based.



Metric	Whole archive $(\# \mathrm{Entries})$	${ m EM\ structures} \ (\#{ m Entries})$
Clashscore	210492	15764
Ramachandran outliers	207382	16835
Sidechain outliers	206894	16415

The table below summarises the geometric issues observed across the polymeric chains and their fit to the map. The red, orange, yellow and green segments of the bar indicate the fraction of residues that contain outliers for >=3, 2, 1 and 0 types of geometric quality criteria respectively. A grey segment represents the fraction of residues that are not modelled. The numeric value for each fraction is indicated below the corresponding segment, with a dot representing fractions <=5% The upper red bar (where present) indicates the fraction of residues that have poor fit to the EM map (all-atom inclusion <40%). The numeric value is given above the bar.

Mol	Chain	Length	Quality of chain				
1	A	464	11%	47%		48%	



# 2 Entry composition (i)

There are 3 unique types of molecules in this entry. The entry contains 1946 atoms, of which 0 are hydrogens and 0 are deuteriums.

In the tables below, the AltConf column contains the number of residues with at least one atom in alternate conformation and the Trace column contains the number of residues modelled with at most 2 atoms.

• Molecule 1 is a protein called GtCCR2.

$\mathbf{Mol}$	Chain	Residues	Atoms			AltConf	Trace		
1	A	240	Total 1920	C 1293	N 294	O 320	S 13	0	0

There are 32 discrepancies between the modelled and reference sequences:

A         -24         MET         -         initiating methionine         UNP L1K1K8           A         -23         LYS         -         expression tag         UNP L1K1K8           A         -22         THR         -         expression tag         UNP L1K1K8           A         -21         ILE         -         expression tag         UNP L1K1K8           A         -20         ILE         -         expression tag         UNP L1K1K8           A         -19         ALA         -         expression tag         UNP L1K1K8           A         -18         LEU         -         expression tag         UNP L1K1K8           A         -16         TYR         -         expression tag         UNP L1K1K8           A         -16         TYR         -         expression tag         UNP L1K1K8           A         -15         ILE         -         expression tag         UNP L1K1K8           A         -14         PHE         -         expression tag         UNP L1K1K8           A         -12         LEU         -         expression tag         UNP L1K1K8           A         -11         VAL         -         expression tag	- C1	<b>D</b> • •	3.6 1 11 1			D 0
A         -23         LYS         -         expression tag         UNP L1K1K8           A         -22         THR         -         expression tag         UNP L1K1K8           A         -21         ILE         -         expression tag         UNP L1K1K8           A         -19         ALA         -         expression tag         UNP L1K1K8           A         -18         LEU         -         expression tag         UNP L1K1K8           A         -16         TYR         -         expression tag         UNP L1K1K8           A         -16         TYR         -         expression tag         UNP L1K1K8           A         -15         ILE         -         expression tag         UNP L1K1K8           A         -14         PHE         -         expression tag         UNP L1K1K8           A         -13         CYS         -         expression tag         UNP L1K1K8           A         -11         VAL         -         expression tag         UNP L1K1K8           A         -11         VAL         -         expression tag         UNP L1K1K8           A         -10         PHE         -         expression tag         UNP	Chain	Residue	Modelled	Actual	Comment	Reference
A         -22         THR         -         expression tag         UNP L1K1K8           A         -21         ILE         -         expression tag         UNP L1K1K8           A         -20         ILE         -         expression tag         UNP L1K1K8           A         -19         ALA         -         expression tag         UNP L1K1K8           A         -18         LEU         -         expression tag         UNP L1K1K8           A         -16         TYR         -         expression tag         UNP L1K1K8           A         -16         TYR         -         expression tag         UNP L1K1K8           A         -15         ILE         -         expression tag         UNP L1K1K8           A         -14         PHE         -         expression tag         UNP L1K1K8           A         -13         CYS         -         expression tag         UNP L1K1K8           A         -11         VAL         -         expression tag         UNP L1K1K8           A         -10         PHE         -         expression tag         UNP L1K1K8           A         -9         ALA         -         expression tag         UNP				-	9	
A         -21         ILE         -         expression tag         UNP L1K1K8           A         -20         ILE         -         expression tag         UNP L1K1K8           A         -19         ALA         -         expression tag         UNP L1K1K8           A         -18         LEU         -         expression tag         UNP L1K1K8           A         -16         TYR         -         expression tag         UNP L1K1K8           A         -16         TYR         -         expression tag         UNP L1K1K8           A         -15         ILE         -         expression tag         UNP L1K1K8           A         -14         PHE         -         expression tag         UNP L1K1K8           A         -13         CYS         -         expression tag         UNP L1K1K8           A         -11         VAL         -         expression tag         UNP L1K1K8           A         -10         PHE         -         expression tag         UNP L1K1K8           A         -10         PHE         -         expression tag         UNP L1K1K8           A         -9         ALA         -         expression tag         UNP	A			-	expression tag	
A         -20         ILE         -         expression tag         UNP L1K1K8           A         -19         ALA         -         expression tag         UNP L1K1K8           A         -18         LEU         -         expression tag         UNP L1K1K8           A         -17         SER         -         expression tag         UNP L1K1K8           A         -16         TYR         -         expression tag         UNP L1K1K8           A         -15         ILE         -         expression tag         UNP L1K1K8           A         -14         PHE         -         expression tag         UNP L1K1K8           A         -13         CYS         -         expression tag         UNP L1K1K8           A         -12         LEU         -         expression tag         UNP L1K1K8           A         -11         VAL         -         expression tag         UNP L1K1K8           A         -10         PHE         -         expression tag         UNP L1K1K8           A         -10         PHE         -         expression tag         UNP L1K1K8           A         -2         ASP         -         expression tag         UNP	A	-22	THR	-	expression tag	UNP L1K1K8
A         -19         ALA         -         expression tag         UNP L1K1K8           A         -18         LEU         -         expression tag         UNP L1K1K8           A         -17         SER         -         expression tag         UNP L1K1K8           A         -16         TYR         -         expression tag         UNP L1K1K8           A         -15         ILE         -         expression tag         UNP L1K1K8           A         -14         PHE         -         expression tag         UNP L1K1K8           A         -13         CYS         -         expression tag         UNP L1K1K8           A         -12         LEU         -         expression tag         UNP L1K1K8           A         -11         VAL         -         expression tag         UNP L1K1K8           A         -10         PHE         -         expression tag         UNP L1K1K8           A         -9         ALA         -         expression tag         UNP L1K1K8           A         -8         ASP         -         expression tag         UNP L1K1K8           A         -7         TYR         -         expression tag         UNP L1	A	-21	ILE	-	expression tag	UNP L1K1K8
A         -18         LEU         -         expression tag         UNP L1K1K8           A         -17         SER         -         expression tag         UNP L1K1K8           A         -16         TYR         -         expression tag         UNP L1K1K8           A         -15         ILE         -         expression tag         UNP L1K1K8           A         -14         PHE         -         expression tag         UNP L1K1K8           A         -13         CYS         -         expression tag         UNP L1K1K8           A         -12         LEU         -         expression tag         UNP L1K1K8           A         -11         VAL         -         expression tag         UNP L1K1K8           A         -10         PHE         -         expression tag         UNP L1K1K8           A         -9         ALA         -         expression tag         UNP L1K1K8           A         -9         ALA         -         expression tag         UNP L1K1K8           A         -7         TYR         -         expression tag         UNP L1K1K8           A         -6         LYS         -         expression tag         UNP L1K	A	-20	ILE	-	expression tag	UNP L1K1K8
A         -17         SER         -         expression tag         UNP L1K1K8           A         -16         TYR         -         expression tag         UNP L1K1K8           A         -15         ILE         -         expression tag         UNP L1K1K8           A         -14         PHE         -         expression tag         UNP L1K1K8           A         -13         CYS         -         expression tag         UNP L1K1K8           A         -12         LEU         -         expression tag         UNP L1K1K8           A         -11         VAL         -         expression tag         UNP L1K1K8           A         -10         PHE         -         expression tag         UNP L1K1K8           A         -9         ALA         -         expression tag         UNP L1K1K8           A         -9         ALA         -         expression tag         UNP L1K1K8           A         -8         ASP         -         expression tag         UNP L1K1K8           A         -7         TYR         -         expression tag         UNP L1K1K8           A         -6         LYS         -         expression tag         UNP L1K1	A	-19	ALA	-	expression tag	UNP L1K1K8
A         -16         TYR         -         expression tag         UNP L1K1K8           A         -15         ILE         -         expression tag         UNP L1K1K8           A         -14         PHE         -         expression tag         UNP L1K1K8           A         -13         CYS         -         expression tag         UNP L1K1K8           A         -12         LEU         -         expression tag         UNP L1K1K8           A         -11         VAL         -         expression tag         UNP L1K1K8           A         -10         PHE         -         expression tag         UNP L1K1K8           A         -9         ALA         -         expression tag         UNP L1K1K8           A         -9         ALA         -         expression tag         UNP L1K1K8           A         -7         TYR         -         expression tag         UNP L1K1K8           A         -6         LYS         -         expression tag         UNP L1K1K8           A         -5         ASP         -         expression tag         UNP L1K1K8           A         -4         ASP         -         expression tag         UNP L1K1K	A	-18	LEU	-	expression tag	UNP L1K1K8
A         -15         ILE         -         expression tag         UNP L1K1K8           A         -14         PHE         -         expression tag         UNP L1K1K8           A         -13         CYS         -         expression tag         UNP L1K1K8           A         -12         LEU         -         expression tag         UNP L1K1K8           A         -11         VAL         -         expression tag         UNP L1K1K8           A         -10         PHE         -         expression tag         UNP L1K1K8           A         -9         ALA         -         expression tag         UNP L1K1K8           A         -9         ALA         -         expression tag         UNP L1K1K8           A         -7         TYR         -         expression tag         UNP L1K1K8           A         -6         LYS         -         expression tag         UNP L1K1K8           A         -5         ASP         -         expression tag         UNP L1K1K8           A         -4         ASP         -         expression tag         UNP L1K1K8           A         -3         ASP         -         expression tag         UNP L1K1K8	A	-17	SER	_	expression tag	UNP L1K1K8
A         -14         PHE         -         expression tag         UNP L1K1K8           A         -13         CYS         -         expression tag         UNP L1K1K8           A         -12         LEU         -         expression tag         UNP L1K1K8           A         -11         VAL         -         expression tag         UNP L1K1K8           A         -10         PHE         -         expression tag         UNP L1K1K8           A         -9         ALA         -         expression tag         UNP L1K1K8           A         -9         ALA         -         expression tag         UNP L1K1K8           A         -8         ASP         -         expression tag         UNP L1K1K8           A         -7         TYR         -         expression tag         UNP L1K1K8           A         -6         LYS         -         expression tag         UNP L1K1K8           A         -5         ASP         -         expression tag         UNP L1K1K8           A         -4         ASP         -         expression tag         UNP L1K1K8           A         -2         ASP         -         expression tag         UNP L1K1K8<	A	-16	TYR	_	expression tag	UNP L1K1K8
A         -13         CYS         -         expression tag         UNP L1K1K8           A         -12         LEU         -         expression tag         UNP L1K1K8           A         -11         VAL         -         expression tag         UNP L1K1K8           A         -10         PHE         -         expression tag         UNP L1K1K8           A         -9         ALA         -         expression tag         UNP L1K1K8           A         -8         ASP         -         expression tag         UNP L1K1K8           A         -7         TYR         -         expression tag         UNP L1K1K8           A         -6         LYS         -         expression tag         UNP L1K1K8           A         -5         ASP         -         expression tag         UNP L1K1K8           A         -4         ASP         -         expression tag         UNP L1K1K8           A         -3         ASP         -         expression tag         UNP L1K1K8           A         -1         ALA         -         expression tag         UNP L1K1K8           A         -1         ALA         -         expression tag         UNP L1K1K8 </td <td>A</td> <td>-15</td> <td>ILE</td> <td>_</td> <td>expression tag</td> <td>UNP L1K1K8</td>	A	-15	ILE	_	expression tag	UNP L1K1K8
A         -12         LEU         -         expression tag         UNP L1K1K8           A         -11         VAL         -         expression tag         UNP L1K1K8           A         -10         PHE         -         expression tag         UNP L1K1K8           A         -9         ALA         -         expression tag         UNP L1K1K8           A         -8         ASP         -         expression tag         UNP L1K1K8           A         -7         TYR         -         expression tag         UNP L1K1K8           A         -6         LYS         -         expression tag         UNP L1K1K8           A         -5         ASP         -         expression tag         UNP L1K1K8           A         -4         ASP         -         expression tag         UNP L1K1K8           A         -3         ASP         -         expression tag         UNP L1K1K8           A         -1         ALA         -         expression tag         UNP L1K1K8           A         -1         ALA         -         expression tag         UNP L1K1K8           A         1         GLY         -         expression tag         UNP L1K1K8 <td>A</td> <td>-14</td> <td>PHE</td> <td>_</td> <td>expression tag</td> <td>UNP L1K1K8</td>	A	-14	PHE	_	expression tag	UNP L1K1K8
A         -11         VAL         -         expression tag         UNP L1K1K8           A         -10         PHE         -         expression tag         UNP L1K1K8           A         -9         ALA         -         expression tag         UNP L1K1K8           A         -8         ASP         -         expression tag         UNP L1K1K8           A         -7         TYR         -         expression tag         UNP L1K1K8           A         -6         LYS         -         expression tag         UNP L1K1K8           A         -5         ASP         -         expression tag         UNP L1K1K8           A         -4         ASP         -         expression tag         UNP L1K1K8           A         -3         ASP         -         expression tag         UNP L1K1K8           A         -1         ALA         -         expression tag         UNP L1K1K8           A         0         MET         -         expression tag         UNP L1K1K8           A         1         GLY         -         expression tag         UNP L1K1K8	A	-13	CYS	-	expression tag	UNP L1K1K8
A         -10         PHE         -         expression tag         UNP L1K1K8           A         -9         ALA         -         expression tag         UNP L1K1K8           A         -8         ASP         -         expression tag         UNP L1K1K8           A         -7         TYR         -         expression tag         UNP L1K1K8           A         -6         LYS         -         expression tag         UNP L1K1K8           A         -5         ASP         -         expression tag         UNP L1K1K8           A         -4         ASP         -         expression tag         UNP L1K1K8           A         -3         ASP         -         expression tag         UNP L1K1K8           A         -2         ASP         -         expression tag         UNP L1K1K8           A         -1         ALA         -         expression tag         UNP L1K1K8           A         0         MET         -         expression tag         UNP L1K1K8           A         1         GLY         -         expression tag         UNP L1K1K8	A	-12	LEU	-	expression tag	UNP L1K1K8
A         -9         ALA         -         expression tag         UNP L1K1K8           A         -8         ASP         -         expression tag         UNP L1K1K8           A         -7         TYR         -         expression tag         UNP L1K1K8           A         -6         LYS         -         expression tag         UNP L1K1K8           A         -5         ASP         -         expression tag         UNP L1K1K8           A         -4         ASP         -         expression tag         UNP L1K1K8           A         -3         ASP         -         expression tag         UNP L1K1K8           A         -2         ASP         -         expression tag         UNP L1K1K8           A         -1         ALA         -         expression tag         UNP L1K1K8           A         0         MET         -         expression tag         UNP L1K1K8           A         1         GLY         -         expression tag         UNP L1K1K8           A         434         GLU         -         expression tag         UNP L1K1K8	A	-11	VAL	-	expression tag	UNP L1K1K8
A         -8         ASP         -         expression tag         UNP L1K1K8           A         -7         TYR         -         expression tag         UNP L1K1K8           A         -6         LYS         -         expression tag         UNP L1K1K8           A         -5         ASP         -         expression tag         UNP L1K1K8           A         -4         ASP         -         expression tag         UNP L1K1K8           A         -3         ASP         -         expression tag         UNP L1K1K8           A         -1         ALA         -         expression tag         UNP L1K1K8           A         0         MET         -         expression tag         UNP L1K1K8           A         1         GLY         -         expression tag         UNP L1K1K8           A         434         GLU         -         expression tag         UNP L1K1K8	A	-10	PHE	_	expression tag	UNP L1K1K8
A         -7         TYR         -         expression tag         UNP L1K1K8           A         -6         LYS         -         expression tag         UNP L1K1K8           A         -5         ASP         -         expression tag         UNP L1K1K8           A         -4         ASP         -         expression tag         UNP L1K1K8           A         -3         ASP         -         expression tag         UNP L1K1K8           A         -2         ASP         -         expression tag         UNP L1K1K8           A         -1         ALA         -         expression tag         UNP L1K1K8           A         0         MET         -         expression tag         UNP L1K1K8           A         1         GLY         -         expression tag         UNP L1K1K8           A         434         GLU         -         expression tag         UNP L1K1K8	A	-9	ALA	-	expression tag	UNP L1K1K8
A         -6         LYS         -         expression tag         UNP L1K1K8           A         -5         ASP         -         expression tag         UNP L1K1K8           A         -4         ASP         -         expression tag         UNP L1K1K8           A         -3         ASP         -         expression tag         UNP L1K1K8           A         -2         ASP         -         expression tag         UNP L1K1K8           A         -1         ALA         -         expression tag         UNP L1K1K8           A         0         MET         -         expression tag         UNP L1K1K8           A         1         GLY         -         expression tag         UNP L1K1K8           A         434         GLU         -         expression tag         UNP L1K1K8	A	-8	ASP	-	expression tag	UNP L1K1K8
A         -5         ASP         -         expression tag         UNP L1K1K8           A         -4         ASP         -         expression tag         UNP L1K1K8           A         -3         ASP         -         expression tag         UNP L1K1K8           A         -2         ASP         -         expression tag         UNP L1K1K8           A         -1         ALA         -         expression tag         UNP L1K1K8           A         0         MET         -         expression tag         UNP L1K1K8           A         1         GLY         -         expression tag         UNP L1K1K8           A         434         GLU         -         expression tag         UNP L1K1K8	A	-7	TYR	-	expression tag	UNP L1K1K8
A         -4         ASP         -         expression tag         UNP L1K1K8           A         -3         ASP         -         expression tag         UNP L1K1K8           A         -2         ASP         -         expression tag         UNP L1K1K8           A         -1         ALA         -         expression tag         UNP L1K1K8           A         0         MET         -         expression tag         UNP L1K1K8           A         1         GLY         -         expression tag         UNP L1K1K8           A         434         GLU         -         expression tag         UNP L1K1K8	A	-6	LYS	-	expression tag	UNP L1K1K8
A         -3         ASP         -         expression tag         UNP L1K1K8           A         -2         ASP         -         expression tag         UNP L1K1K8           A         -1         ALA         -         expression tag         UNP L1K1K8           A         0         MET         -         expression tag         UNP L1K1K8           A         1         GLY         -         expression tag         UNP L1K1K8           A         434         GLU         -         expression tag         UNP L1K1K8	A	-5	ASP	-	expression tag	UNP L1K1K8
A         -2         ASP         -         expression tag         UNP L1K1K8           A         -1         ALA         -         expression tag         UNP L1K1K8           A         0         MET         -         expression tag         UNP L1K1K8           A         1         GLY         -         expression tag         UNP L1K1K8           A         434         GLU         -         expression tag         UNP L1K1K8	A	-4	ASP	-	expression tag	UNP L1K1K8
A         -1         ALA         -         expression tag         UNP L1K1K8           A         0         MET         -         expression tag         UNP L1K1K8           A         1         GLY         -         expression tag         UNP L1K1K8           A         434         GLU         -         expression tag         UNP L1K1K8	A	-3	ASP	-	expression tag	UNP L1K1K8
A         0         MET         -         expression tag         UNP L1K1K8           A         1         GLY         -         expression tag         UNP L1K1K8           A         434         GLU         -         expression tag         UNP L1K1K8	A	-2	ASP	-	expression tag	UNP L1K1K8
A 1 GLY - expression tag UNP L1K1K8 A 434 GLU - expression tag UNP L1K1K8	A	-1	ALA	-	expression tag	UNP L1K1K8
A 434 GLU - expression tag UNP L1K1K8	A	0	MET	-	expression tag	UNP L1K1K8
1 0	A	1	GLY	-	expression tag	UNP L1K1K8
A 435 ASN appropriant to SIND LIVIUS	A	434	GLU	-	expression tag	UNP L1K1K8
A   455   ASIV   -   EXPLESSION (ag   UNF LIKINO	A	435	ASN	-	expression tag	UNP L1K1K8

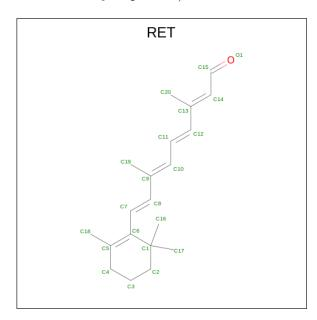
Continued on next page...



Continued from previous page...

Chain	Residue	Modelled	Actual	Comment	Reference
A	436	LEU	-	expression tag	UNP L1K1K8
A	437	TYR	-	expression tag	UNP L1K1K8
A	438	PHE	-	expression tag	UNP L1K1K8
A	439	GLN	-	expression tag	UNP L1K1K8

• Molecule 2 is RETINAL (three-letter code: RET) (formula:  $C_{20}H_{28}O$ ) (labeled as "Ligand of Interest" by depositor).



Mol	Chain	Residues	Atoms	AltConf
2	A	1	Total C 20 20	0

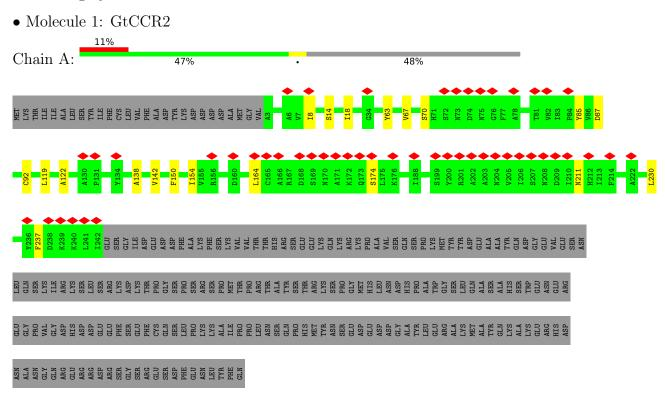
• Molecule 3 is water.

$\mathbf{Mol}$	Chain	Residues	Atoms	AltConf
3	A	6	Total O 6 6	0



# 3 Residue-property plots (i)

These plots are drawn for all protein, RNA, DNA and oligosaccharide chains in the entry. The first graphic for a chain summarises the proportions of the various outlier classes displayed in the second graphic. The second graphic shows the sequence view annotated by issues in geometry and atom inclusion in map density. Residues are color-coded according to the number of geometric quality criteria for which they contain at least one outlier: green = 0, yellow = 1, orange = 2 and red = 3 or more. A red diamond above a residue indicates a poor fit to the EM map for this residue (all-atom inclusion < 40%). Stretches of 2 or more consecutive residues without any outlier are shown as a green connector. Residues present in the sample, but not in the model, are shown in grey.





# 4 Experimental information (i)

Property	Value	Source
EM reconstruction method	SINGLE PARTICLE	Depositor
Imposed symmetry	POINT, Not provided	
Number of particles used	808581	Depositor
Resolution determination method	FSC 0.143 CUT-OFF	Depositor
CTF correction method	PHASE FLIPPING AND AMPLITUDE	Depositor
	CORRECTION	
Microscope	FEI TITAN KRIOS	Depositor
Voltage (kV)	300	Depositor
Electron dose $(e^-/\text{Å}^2)$	50	Depositor
Minimum defocus (nm)	600	Depositor
Maximum defocus (nm)	1600	Depositor
Magnification	Not provided	
Image detector	GATAN K3 BIOQUANTUM (6k x 4k)	Depositor
Maximum map value	7.098	Depositor
Minimum map value	-6.218	Depositor
Average map value	-0.021	Depositor
Map value standard deviation	0.614	Depositor
Recommended contour level	1.5	Depositor
Map size (Å)	79.68, 64.50286, 87.26857	wwPDB
Map dimensions	84, 68, 92	wwPDB
Map angles (°)	90.0, 90.0, 90.0	wwPDB
Pixel spacing (Å)	0.94857144, 0.9485715, 0.9485714	Depositor



# 5 Model quality (i)

## 5.1 Standard geometry (i)

Bond lengths and bond angles in the following residue types are not validated in this section: RET

The Z score for a bond length (or angle) is the number of standard deviations the observed value is removed from the expected value. A bond length (or angle) with |Z| > 5 is considered an outlier worth inspection. RMSZ is the root-mean-square of all Z scores of the bond lengths (or angles).

١,	Mol Chain		Bond	$\mathbf{lengths}$	Bond	$\mathbf{angles}$
'	Moi Chain	Chain	RMSZ	# Z  > 5	RMSZ	# Z  > 5
	1	A	0.60	0/1977	0.49	0/2696

There are no bond length outliers.

There are no bond angle outliers.

There are no chirality outliers.

There are no planarity outliers.

### 5.2 Too-close contacts (i)

In the following table, the Non-H and H(model) columns list the number of non-hydrogen atoms and hydrogen atoms in the chain respectively. The H(added) column lists the number of hydrogen atoms added and optimized by MolProbity. The Clashes column lists the number of clashes within the asymmetric unit, whereas Symm-Clashes lists symmetry-related clashes.

Mol	Chain	Non-H	H(model)	H(added)	Clashes	Symm-Clashes
1	A	1920	0	1952	13	0
2	A	20	0	27	6	0
3	A	6	0	0	0	0
All	All	1946	0	1979	16	0

The all-atom clashscore is defined as the number of clashes found per 1000 atoms (including hydrogen atoms). The all-atom clashscore for this structure is 4.

All (16) close contacts within the same asymmetric unit are listed below, sorted by their clash magnitude.

Atom-1	Atom-1 Atom-2		Clash overlap (Å)
1:A:8:ILE:HG22	1:A:70:SER:HB3	1.78	0.64

Continued on next page...



Continued from previous page...

Atom-1	Atom-2	$\begin{array}{c} {\rm Interatomic} \\ {\rm distance} \ ({\rm \AA}) \end{array}$	Clash overlap (Å)
1:A:138:ALA:O	1:A:142:VAL:HG23	1.98	0.64
1:A:122:ALA:CB	2:A:501:RET:H163	2.30	0.61
1:A:92:CYS:HB2	1:A:119:LEU:HD11	1.91	0.54
1:A:63:TYR:O	1:A:67:VAL:HG23	2.09	0.53
2:A:501:RET:H171	2:A:501:RET:H8	1.92	0.51
2:A:501:RET:H8	2:A:501:RET:H161	1.91	0.51
1:A:85:TYR:CE1	2:A:501:RET:H162	2.50	0.47
1:A:87:ASP:OD1	1:A:87:ASP:N	2.44	0.47
1:A:174:SER:OG	1:A:237:PHE:HD1	1.99	0.46
1:A:150:PHE:O	1:A:154:ILE:HG13	2.17	0.44
1:A:230:LEU:HD23	1:A:230:LEU:HA	1.84	0.42
1:A:14:SER:O	1:A:18:ILE:HG12	2.20	0.42
1:A:164:LEU:HD23	1:A:164:LEU:HA	1.97	0.41
2:A:501:RET:H161	2:A:501:RET:C8	2.50	0.41
1:A:122:ALA:HB2	2:A:501:RET:H163	2.01	0.41

There are no symmetry-related clashes.

### 5.3 Torsion angles (i)

### 5.3.1 Protein backbone (i)

In the following table, the Percentiles column shows the percent Ramachandran outliers of the chain as a percentile score with respect to all PDB entries followed by that with respect to all EM entries.

The Analysed column shows the number of residues for which the backbone conformation was analysed, and the total number of residues.

Mol	Chain	Analysed	Favoured	Allowed	Outliers	Percentiles
1	A	238/464 (51%)	228 (96%)	10 (4%)	0	100 100

There are no Ramachandran outliers to report.

### 5.3.2 Protein sidechains (i)

In the following table, the Percentiles column shows the percent sidechain outliers of the chain as a percentile score with respect to all PDB entries followed by that with respect to all EM entries.

The Analysed column shows the number of residues for which the sidechain conformation was



analysed, and the total number of residues.

Mol	Chain	Analysed	Analysed Rotameric		Percentiles	
1	A	209/405~(52%)	208 (100%)	1 (0%)	86 94	

All (1) residues with a non-rotameric sidechain are listed below:

Mol	Chain	Res	Type
1	A	211	ASN

Sometimes sidechains can be flipped to improve hydrogen bonding and reduce clashes. All (3) such sidechains are listed below:

Mol	Chain	$\operatorname{Res}$	Type
1	A	173	GLN
1	A	211	ASN
1	A	215	HIS

### 5.3.3 RNA (i)

There are no RNA molecules in this entry.

### 5.4 Non-standard residues in protein, DNA, RNA chains (i)

There are no non-standard protein/DNA/RNA residues in this entry.

## 5.5 Carbohydrates (i)

There are no oligosaccharides in this entry.

## 5.6 Ligand geometry (i)

1 ligand is modelled in this entry.

In the following table, the Counts columns list the number of bonds (or angles) for which Mogul statistics could be retrieved, the number of bonds (or angles) that are observed in the model and the number of bonds (or angles) that are defined in the Chemical Component Dictionary. The Link column lists molecule types, if any, to which the group is linked. The Z score for a bond length (or angle) is the number of standard deviations the observed value is removed from the expected value. A bond length (or angle) with |Z| > 2 is considered an outlier worth inspection. RMSZ is the root-mean-square of all Z scores of the bond lengths (or angles).



Mol	Type	Chain	Res	Link	Bond lengths			Bond angles		
MIOI	туре	Chain	nes	Lilik	Counts	RMSZ	# Z  > 2	Counts	RMSZ	# Z  > 2
2	RET	A	501	1	20,20,21	2.52	4 (20%)	27,27,28	1.36	5 (18%)

In the following table, the Chirals column lists the number of chiral outliers, the number of chiral centers analysed, the number of these observed in the model and the number defined in the Chemical Component Dictionary. Similar counts are reported in the Torsion and Rings columns. '-' means no outliers of that kind were identified.

Mol	Type	Chain	$\operatorname{Res}$	Link	Chirals	Torsions	Rings
2	RET	A	501	1	-	0/13/30/31	0/1/1/1

### All (4) bond length outliers are listed below:

Mol	Chain	Res	Type	Atoms	$\mathbf{Z}$	$\operatorname{Observed}(\text{\AA})$	$\operatorname{Ideal}(\text{\AA})$
2	A	501	RET	C14-C13	8.52	1.40	1.33
2	A	501	RET	C10-C9	4.76	1.42	1.35
2	A	501	RET	C15-C14	-2.75	1.39	1.49
2	A	501	RET	C8-C9	-2.66	1.40	1.45

### All (5) bond angle outliers are listed below:

Mol	Chain	Res	Type	Atoms	$\mathbf{Z}$	$Observed(^o)$	$Ideal(^{o})$
2	A	501	RET	C19-C9-C10	-3.09	118.60	122.92
2	A	501	RET	C2-C1-C6	2.85	114.87	110.48
2	A	501	RET	C19-C9-C8	2.41	121.87	118.08
2	A	501	RET	C11-C10-C9	2.25	130.52	127.31
2	A	501	RET	C1-C6-C5	-2.08	119.69	122.61

There are no chirality outliers.

There are no torsion outliers.

There are no ring outliers.

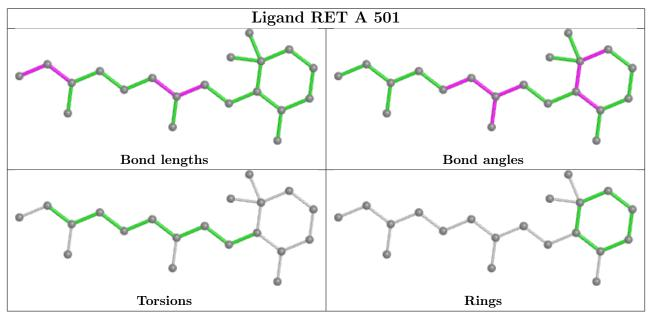
1 monomer is involved in 6 short contacts:

Mol	Chain	Res	Type	Clashes	Symm-Clashes
2	A	501	RET	6	0

The following is a two-dimensional graphical depiction of Mogul quality analysis of bond lengths, bond angles, torsion angles, and ring geometry for all instances of the Ligand of Interest. In addition, ligands with molecular weight > 250 and outliers as shown on the validation Tables will also be included. For torsion angles, if less then 5% of the Mogul distribution of torsion angles is within 10 degrees of the torsion angle in question, then that torsion angle is considered an outlier.



Any bond that is central to one or more torsion angles identified as an outlier by Mogul will be highlighted in the graph. For rings, the root-mean-square deviation (RMSD) between the ring in question and similar rings identified by Mogul is calculated over all ring torsion angles. If the average RMSD is greater than 60 degrees and the minimal RMSD between the ring in question and any Mogul-identified rings is also greater than 60 degrees, then that ring is considered an outlier. The outliers are highlighted in purple. The color gray indicates Mogul did not find sufficient equivalents in the CSD to analyse the geometry.



## 5.7 Other polymers (i)

There are no such residues in this entry.

## 5.8 Polymer linkage issues (i)

There are no chain breaks in this entry.




# 6 Map visualisation (i)


This section contains visualisations of the EMDB entry EMD-39197. These allow visual inspection of the internal detail of the map and identification of artifacts.

Images derived from a raw map, generated by summing the deposited half-maps, are presented below the corresponding image components of the primary map to allow further visual inspection and comparison with those of the primary map.


### 6.1 Orthogonal projections (i)

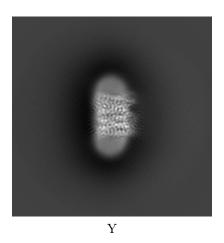
### 6.1.1 Primary map






### 6.1.2 Raw map





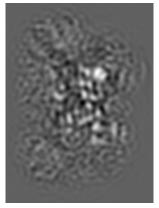


The images above show the map projected in three orthogonal directions.

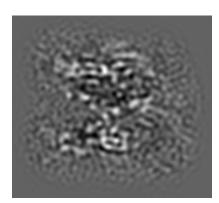


#### 6.2Central slices (i)

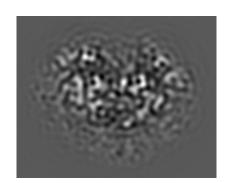
#### Primary map 6.2.1







Y Index: 34



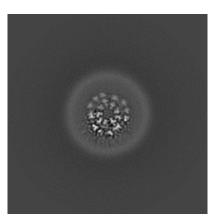
Z Index: 46

#### Raw map 6.2.2



X Index: 140



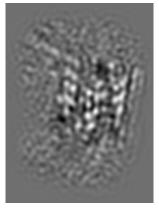


Z Index: 140

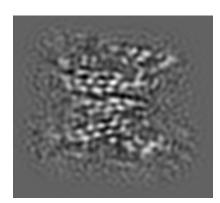
The images above show central slices of the map in three orthogonal directions.

## 6.3 Largest variance slices (i)

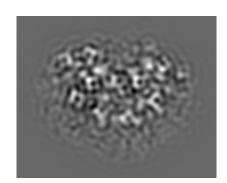
# 6.3.1 Primary map







Y Index: 39

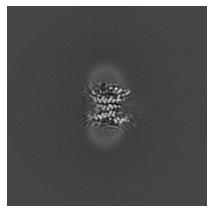


Z Index: 43


### 6.3.2 Raw map



X Index: 125



Y Index: 127




Z Index: 156


The images above show the largest variance slices of the map in three orthogonal directions.




## 6.4 Orthogonal standard-deviation projections (False-color) (i)


### 6.4.1 Primary map

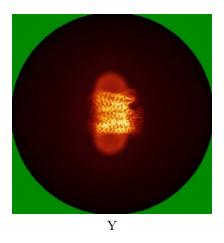







6.4.2 Raw map








The images above show the map standard deviation projections with false color in three orthogonal directions. Minimum values are shown in green, max in blue, and dark to light orange shades represent small to large values respectively.


## 6.5 Orthogonal surface views (i)

### 6.5.1 Primary map



The images above show the 3D surface view of the map at the recommended contour level 1.5. These images, in conjunction with the slice images, may facilitate assessment of whether an appropriate contour level has been provided.

### 6.5.2 Raw map



These images show the 3D surface of the raw map. The raw map's contour level was selected so that its surface encloses the same volume as the primary map does at its recommended contour level.

## 6.6 Mask visualisation (i)

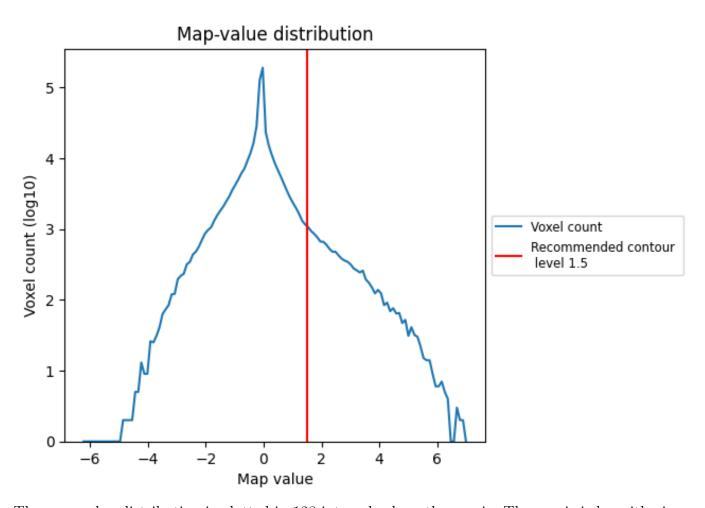
This section was not generated. No masks/segmentation were deposited.



# 7 Map analysis (i)

This section contains the results of statistical analysis of the map.

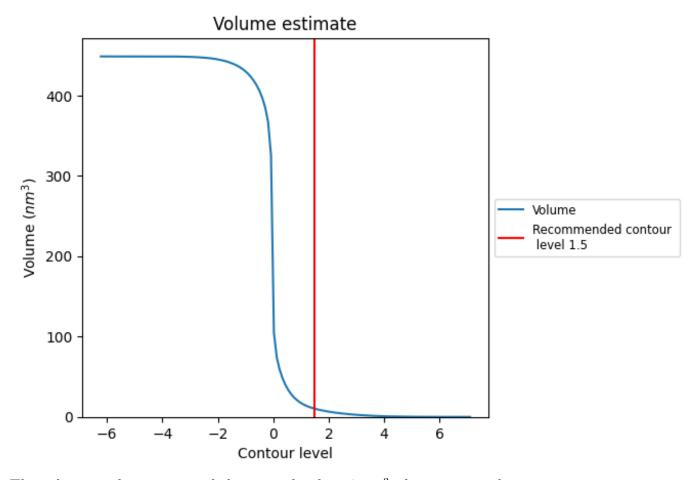
## 7.1 Map-value distribution (i)



The map-value distribution is plotted in 128 intervals along the x-axis. The y-axis is logarithmic. A spike in this graph at zero usually indicates that the volume has been masked.



### 7.2 Volume estimate (i)



The volume at the recommended contour level is 10 nm<sup>3</sup>; this corresponds to an approximate mass of 9 kDa.

The volume estimate graph shows how the enclosed volume varies with the contour level. The recommended contour level is shown as a vertical line and the intersection between the line and the curve gives the volume of the enclosed surface at the given level.

### 7.3 Rotationally averaged power spectrum (i)

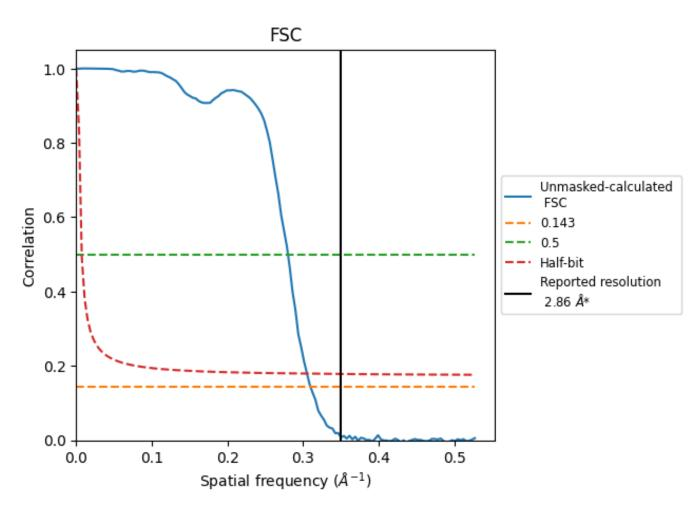
This section was not generated. The rotationally averaged power spectrum is only generated for cubic maps.



# 8 Fourier-Shell correlation (i)

Fourier-Shell Correlation (FSC) is the most commonly used method to estimate the resolution of single-particle and subtomogram-averaged maps. The shape of the curve depends on the imposed symmetry, mask and whether or not the two 3D reconstructions used were processed from a common reference. The reported resolution is shown as a black line. A curve is displayed for the half-bit criterion in addition to lines showing the 0.143 gold standard cut-off and 0.5 cut-off.

### 8.1 FSC (i)



\*Reported resolution corresponds to spatial frequency of 0.350  $\rm \mathring{A}^{-1}$ 



## 8.2 Resolution estimates (i)

Resolution estimate (Å)	Estimation criterion (FSC cut-off)			
rtesolution estimate (A)	0.143	0.5	Half-bit	
Reported by author	2.86	-	-	
Author-provided FSC curve	-	-	-	
Unmasked-calculated*	3.23	3.57	3.28	

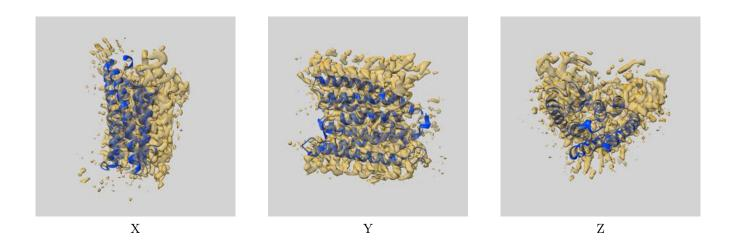
<sup>\*</sup>Resolution estimate based on FSC curve calculated by comparison of deposited half-maps. The value from deposited half-maps intersecting FSC 0.143 CUT-OFF 3.23 differs from the reported value 2.86 by more than 10 %



# 9 Map-model fit (i)

This section contains information regarding the fit between EMDB map EMD-39197 and PDB model 8YEJ. Per-residue inclusion information can be found in section 3 on page 5.

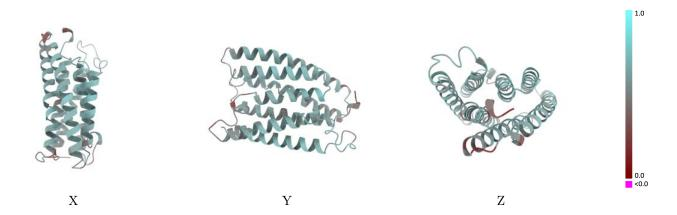
## 9.1 Map-model overlay (i)



The images above show the 3D surface view of the map at the recommended contour level 1.5 at 50% transparency in yellow overlaid with a ribbon representation of the model coloured in blue. These images allow for the visual assessment of the quality of fit between the atomic model and the map.

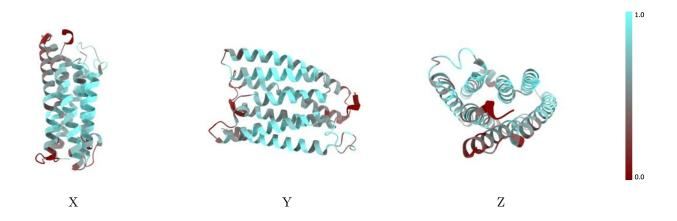


### 9.2 Q-score mapped to coordinate model (i)



The images above show the model with each residue coloured according its Q-score. This shows their resolvability in the map with higher Q-score values reflecting better resolvability. Please note: Q-score is calculating the resolvability of atoms, and thus high values are only expected at resolutions at which atoms can be resolved. Low Q-score values may therefore be expected for many entries.

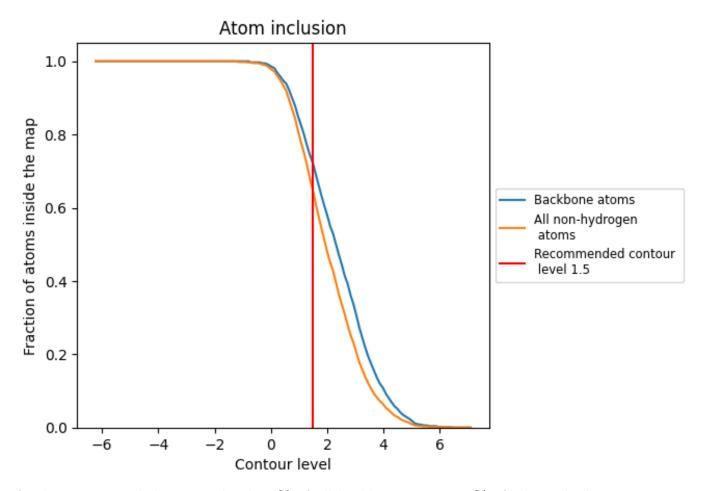
### 9.3 Atom inclusion mapped to coordinate model (i)



The images above show the model with each residue coloured according to its atom inclusion. This shows to what extent they are inside the map at the recommended contour level (1.5).



## 9.4 Atom inclusion (i)



At the recommended contour level, 72% of all backbone atoms, 64% of all non-hydrogen atoms, are inside the map.



## 9.5 Map-model fit summary (i)

The table lists the average atom inclusion at the recommended contour level (1.5) and Q-score for the entire model and for each chain.

Chain	Atom inclusion	Q-score
All	0.6450	0.5700
A	0.6450	0.5700



